

# **Disclaimer - Important notices**

(i) The Product Information displayed on this Site has been uploaded by the Issuers of the relevant Products. None of the information displayed on this Site shall form the basis of any contract. Any User of this Site will be required to acknowledge that it has not relied on, or been induced to enter into any contract by, any representation or warranty.

(ii) The Covered Bond Label Foundation has not independently verified the Product Information displayed on this Site. Accordingly, no representation, warranty or undertaking, express or implied, is made, and no responsibility is accepted, by the Covered Bond Label Foundation as to or in relation to the accuracy or completeness or otherwise of such Product Information."

(iii) The information provided on or accessible through the Site is not intended for distribution to, or use by, any person or entity in any jurisdiction where such distribution or use would be contrary to local law, or which would subject us or any Issuer, to any authorisation, registration or other requirement within such jurisdiction. You agree not to use or export the information or materials available on or through this Site in violation of laws in your jurisdiction.

#### **TERMS OF USE**

This website www.coveredbondlabel.com (the "Site") is owned and operated by the Covered Bond Label Foundation (the Covered Bond Label Foundation together with its affiliates, "we" or "us") a Private Foundation (fondation privée / private stichting) registered in Belgium; whose registered office is at Rue de la Science 14 - 1040 Brussels - Belgium and registered under number 500.950.659 (RPR/RPM Brussels).

The Site is intended for use as a directory of information relating to certain covered bond products ("Products") (the "Product Information") by an issuer of ("Issuer"), or potential investor in ("Investor"), such Products (an Issuer, Investor, or any other person accessing this Site, each a "User" or "you"). The Product Information is provided by each relevant Issuer, and remains at all times the sole responsibility of the relevant Issuer. We have not independently verified any Product Information, nor reviewed whether any Product for which information is available on the Site actually is a covered bond product. This Site or any label made available through it does not constitute, nor contain, any form of credit rating, any offer to sell (or the solicitation of an offer to purchase) any Product, nor does it constitute a recommendation, or investment advice (or any other type of advice) upon which reliance should be placed.

These terms and conditions together with the documents referred to in them set out the terms of use ("T&Cs") on which (a) an Issuer; (b) Investor; or (c) any other User, may make use of the Site. Section A applies primarily to Investors, and Section B applies primarily to Issuers. The General T&Cs in Section C apply to all Users.

Our Acceptable Use Policy and Privacy Policy are incorporated into these T&Cs.

Please read the T&Cs carefully before you start to use the Site. By clicking 'Accept' you indicate that you accept these T&Cs and that you agree to abide by them.

If any provision of these T&Cs shall be deemed unlawful, void or for any reason unenforceable, then that provisions shall be deemed severable from these terms and shall not affect the validity and enforceability of any remaining provisions.



#### SECTION A. INVESTOR T&Cs

#### 1. DIRECTORY SERVICES

The Site is intended to provide you with certain information from Issuers regarding the self-certification of their Products as labelled covered bonds. The requirements of the Covered Bond Label Convention are intended to increase transparency, improve investor access to information, and improve liquidity in covered bonds, but they are not a substitute in any way for each User's independent investment and credit evaluation.

The Product Information on this Site is provided for your convenience only, and does not constitute any form of credit rating, an offer to sell (or the solicitation of an offer to purchase) any Product, nor does it constitute a recommendation, or investment advice (or any other type of advice) upon which reliance should be placed.

Users shall exercise independent judgment when viewing the Site and its contents, to make their own investigations and evaluations of the information contained on this Site or accessible through it, and to consult their own attorney, business adviser, tax adviser, and/or any other professional necessary, as to legal, business, tax and investment-related matters concerning the Products and Product Information contained on this Site. No information contained on the Site should be construed as legal, tax, investment, or accounting advice.

Product Information is incorporated into the directory on the Site following the completion of an automated process conducted by the relevant Issuer. The proper conduct of that process and the accuracy and completeness of the Product Information supplied during that process remain at all times the responsibility of the relevant Issuer. While the Product Information contained on the Site is displayed by us in good faith, no representation is made by us as to its completeness or accuracy. **PRODUCT INFORMATION IS DISPLAYED ON THE SITE "AS IS" AND HAS NOT BEEN INDEPENDENTLY VERIFIED BY US. BY YOUR USE OF THE SITE, YOU AGREE THAT WE HAVE HAVE ON THIS SITE. Inclusion of Product Information in the directory on the Site does not constitute a warranty or representation by us that the Product is a covered bond product or complies with any particular criteria or regulations.** 

Completion of the relevant self-certification automated process by the Issuer will lead to the grant of the Covered Bond Label. The grant of such label is entirely within the control of the relevant Issuer, and we do not independently verify whether such Issuer complies with the relevant criteria. The existence of a Covered Bond Label does not represent any opinion by us about the creditworthiness of a Product, the value or price of a Product, the appropriateness of a Product's terms, or the Product's future investment performance. Nothing contained on this Site is intended to predict or project future performance.

We make no representation that the Products which are featured on the Site are suitable for you and we disclaim all liability and responsibility arising from any reliance placed on any Product Information or on the Covered Bond Label by any visitor to the Site, or by anyone who may be informed of any of its contents.

From time to time we may make changes to the Site that we feel are appropriate (see Section C, para 3 below).

#### 2. USE OF MATERIALS

Subject to any prohibitions or restrictions stated in third party websites accessible via hyperlinks in the Site over which we have no control, you may view the content published on this Site, and you are welcome to print hard copies of, and/or download, material on it for your personal use or internal business purposes (in which case you are required to preserve in your copies any copyright materials displayed in the original materials and otherwise to acknowledge the Site as the source of the material). All downloading of material from the Site must be in accordance with our Acceptable Use Policy. All other copying is strictly prohibited.

The use of material printed or downloaded from our Site must be in accordance with our Acceptable Use Policy.

#### 3. LINKS FROM AND TO OUR SITE

Where the Site contains hyperlinks to other websites and resources provided by third parties, these links are provided for your information only. We have no control over the contents of those websites or resources, and accept no responsibility for them or for any loss or damage that may arise from your use of them. Users follow links on this Site to external websites at their sole risk.

We accept no liability for and do not endorse any statements, advertisements, information, products or services that are published on or may be accessible through any websites owned or operated by third parties or for any action you may take as a result of using the website

Those third party websites may also be subject to separate legal terms and conditions, and Issuers may be subject to separate regulation and are solely responsible for satisfying such regulatory requirements. We do not represent or warrant that any Issuer you deal with is fully authorised under or compliant with any law or regulation in any jurisdiction.

You agree not to link any websites to this Site without our express prior written consent. We reserve the right, at any time and for any reason not prohibited by law, to deny permission to anyone to link a website from or to this Site, as well as the right to remove any link currently appearing on our Site.

### SECTION B. ISSUER T&Cs

#### 1. DIRECTORY SERVICES AND LABEL

The Issuer is responsible for all Product Information uploaded to and/or validated on the Site by the Issuer or on its behalf, and warrants and represents that all such Product Information is and shall continue to be (and the Issuer shall regularly check the Site in order to ensure that it remains) accurate, complete and up-to-date.

The Issuer understands that we do not limit access to the Site based on the nationality of a User. The Issuer shall be solely responsible for compliance with all laws and regulations applicable to the offer and sale of a Product in all jurisdictions in which such Products are offered.

The Issuer shall indemnify us against, and hold us harmless from, any losses, liabilities or costs (including reasonable administrative and legal costs) suffered by us (including our officers and employees) or by third parties (including Investors and regulatory authorities), in relation to the Product Information and/or the Issuer's use of, and statements regarding, a Covered Bond Label.

We accept no liability in relation to any lack of availability of the Site or any omission of, or any display of incorrect, Product Information on the Site for any reason whatsoever including negligence.

The Issuer shall not make any statement that its receipt of a Covered Bond Label constitutes a recommendation by us to buy, sell or hold any Product, or that it reflects our views on the suitability of any Product for a particular Investor.

#### 2. PRODUCTS

By uploading and/or validating Product Information on our Site, the Issuer warrants and represents that the Product complies with the relevant criteria established by the Label Convention as detailed at www.coveredbondlabel.com/pdf/Covered Bond Label Convention 2015.pdf

### 3. UPLOADING INFORMATION TO OUR SITE

Whenever you upload and/or validate Product Information on the Site, you warrant and represent that any such contribution complies with the content standards set out in our Acceptable Use Policy, and you shall indemnify us against, and hold us harmless from, any losses, liabilities and costs arising in respect of any breach of that warranty.

You shall promptly notify us in the event that Product Information published on the Site, any representation made to us in connection with obtaining a Covered Product Label, or any other information communicated to us in connection with the Site, becomes false, inaccurate, incomplete, or misleading.

Any information you upload to and/or validate on the Site shall be considered non-confidential and non-proprietary, and we have the right to use, copy, distribute and disclose to third parties such information for any purpose. We also have the right to disclose your identity to any third party who is claiming that any information posted or uploaded by you to the Site constitutes a violation of their intellectual property, privacy or other rights or is otherwise unlawful.



We shall not be responsible, or liable to any third party, for the content or accuracy of any Product Information posted by you or any other user of the Site.

We have the right to remove any information or posting you make on the Site if, in our opinion, such information does not comply with the content standards set out in our Acceptable Use Policy, or for any other reason.

#### 4 LINKING TO OUR SITE

You may link to our home page (www.coveredbondlabel.com), provided you do so in a way that is fair and legal and does not damage our reputation or take advantage of it, but you must not establish a link in such a way as to suggest any form of association, approval or endorsement on our part.

You must not establish a link from any website that is not owned by you.

The Site must not be framed on any other website, nor may you create a link to any part of the Site other than the home page. We reserve the right to withdraw linking permission without notice. The website from which you are linking must comply in all respects with the content standards set out in our Acceptable Use Policy.

#### 5. SECURITY

Issuers are required to register with us in order to use the Site by completing the following Registration Form.

Issuers will be provided with a unique user identification code and password (the "User Details") in order to access the Site for the sole purpose of uploading and/or validating Product Information on the Site. Such User Details are granted by us for the sole and exclusive use of the Issuer.

We reserve the right to alter or cancel User Details and revoke access to the site at any time.

If we need to contact you in relation to your use of the Site, we may contact you by email, telephone or post. The most recent details you have given us will be used. You must promptly inform us of any change in your contact details.

#### 6. DOWNLOADING OF ISSUER PROFILES FROM OUR SITE

An Issuer may download its own profile from our Site in any of the ways expressly permitted by the Site, but Issuers may not download the profiles of any other Issuers or attempt to download profiles from the Site by any other means.

#### **SECTION C. GENERAL T&Cs**

#### 1. SITE ACCESS

Access to the Site is permitted on a temporary basis, and we reserve the right to withdraw or amend the service we provide on the Site without notice. We shall not be liable if for any reason the Site is unavailable at any time or for any period of time.

From time to time, we may restrict access to the Site (either partially or in its entirety).

If you are provided with a user identification code, password or any other piece of information as part of our security procedures you must treat such information as confidential, and you must not disclose it to any third party. We have the right to disable any user identification code or password, whether chosen by you or allocated by us, at any time, if in our opinion you have failed to comply with any of the provisions of these T&Cs, or for any other reason.

When using the Site, you must comply with the provisions of our **Acceptable Use Policy**. You shall indemnify us against, and hold us harmless from, any losses, liabilities or costs (including reasonable administrative and legal costs) suffered by us (including our officers and employees) or by third parties (including Investors and regulatory authorities) as a result of any breaches of our **Acceptable Use Policy** that you commit.

You are responsible for making all arrangements necessary for you to have access to the Site. You are also responsible for ensuring that all persons who access the Site through your internet connection are aware of these T&Cs and that they comply with them

### 2. INTELLECTUAL PROPERTY

All rights in this Site unless otherwise indicated, are owned by us. This Site and all content published on this Site, unless otherwise indicated, are protected by copyright in Belgium and other jurisdictions across the world. All trademarks and devices displayed on this Site, unless otherwise indicated, are owned by us and may be registered in many jurisdictions across the world. Save as provided in these T&Cs, any use or reproduction of these trademarks and/or devices is prohibited.

You must not use any part of the materials on the Site for commercial purposes without our consent.

#### 3. SITE CHANGE

We aim to update the Site on a regular basis, and may change the content at any time. If the need arises, we reserve the right to suspend access to the Site, or close it indefinitely.

#### 4. OUR HABILITY

The Product Information displayed on the Site is provided by the Issuer, and the granting of any label made available through the website is under the sole control of the Issuer, in each case without any guarantees, conditions, warranties or representations from us as to its accuracy or completeness. To the extent permitted by law, we, and any third parties connected to us, hereby expressly exclude:

- · all conditions, warranties and other terms which might otherwise be implied by any applicable law or regulation; and
- any liability for any direct, indirect or consequential loss or damage incurred by any User in connection with the Site or in connection with the use, inability to use or results of the use of the Site, any websites linked to it and any materials posted on it (including, without limitation, the omission of, or the display of incorrect, Product Information on the Site) or in connection with any Product, including loss of: income, revenue, business, profits, contracts, anticipated savings, information, or goodwill, regardless of how any such loss or damage is caused.

# 5. INFORMATION ABOUT YOU AND VISITS TO OUR SITE

We process information about you in accordance with our Privacy Policy. By using the Site, you consent to such processing and you warrant that all information provided by you is accurate.

### 6. VIRUSES. HACKING. OTHER OFFENCES

You must not misuse the Site by knowingly introducing viruses, 'trojan horses', worms, logic bombs or other material which is maliciously or technologically harmful. You must not attempt to gain unauthorised access to the Site, the server on which the Site is stored, or any server, computer or database connected to the Site. You must not attack the Site via a denial-of-service attack or a distributed denial-of-service attack.

By breaching this provision, you would commit a criminal offence under the law of 28 November 2000 on computer crime. We shall report any such breach to the relevant law enforcement authorities and we shall co-operate with those authorities by disclosing your identity to them. In the event of such breach, your right to use the Site will cease immediately.

We will not be liable for any loss or damage caused by a distributed denial-of-service attack, viruses or other technologically harmful material that may infect your computer equipment, computer programs, information or other proprietary material due to your use of the Site or to your downloading of any information posted on it or on any website linked to it.

We do not warrant that this Site or any software or material of whatsoever nature available on or downloaded from it will be free from viruses or defects, compatible with your equipment or fit for any purpose. It is your responsibility to use suitable anti-virus software on any software or other material that you may download from this Site and to ensure the compatibility of such software or material with your equipment and software.

We reserve the right to prohibit any activities of any nature or description that, in our sole discretion, might tend to damage or injure our commercial reputation or goodwill or the reputations or goodwill of any of the providers or subscribers to this Site.

### 7. JURISDICTION AND APPLICABLE LAW



The courts of Brussels, Belgium shall have exclusive jurisdiction over any claim arising from, or related to, a visit to the Site or these T&Cs.

These T&Cs and any dispute or claim arising out of or in connection with them or their subject matter or formation (including non-contractual disputes or claims) shall be governed by and construed in accordance with the laws of Belgium.

#### 8. VARIATIONS

We may revise these T&Cs at any time by amending this page. You are expected to check this page from time to take notice of any changes we have made, as they are binding on you. Certain of the provisions contained in these T&Cs may also be superseded by provisions or notices published elsewhere on the Site.

#### 9. CONTACTS

Details of how to contact us are available by clicking on Contact Us.

We shall inform you if any of our contact details change by posting a notice on the Site.

#### SECTION D. CBFL ACCEPTABLE USE POLICY

This acceptable use policy (the "Policy") sets out the terms agreed between a user of the website ("you") and the Covered Bond Label Foundation ("we" or "us") on which you may use the websitewww.coveredbondlabel.com (the "Site"). The Policy shall apply to all users of, and visitors to, the Site.

Your use of the Site means that you accept, and agree to abide by, all the terms of the Policy, which supplement our Terms of Use.

#### 1. PROHIBITED USES

You may use the Site for lawful purposes only. You may not use the Site:

- $\cdot$  in any way that breaches any applicable local, national or international law or regulation;
- · in any way which breaches or contravenes our content standards (see para 2 below);
- · in any way that is unlawful or fraudulent, or has any unlawful or fraudulent purpose or effect;
- · to transmit, or procure the sending of, any unsolicited or unauthorised advertising or promotional material or any other form of similar solicitation (spam); or
- · to knowingly transmit any information, send or upload any material that contains viruses, Trojan horses, worms, time-bombs, keystroke loggers, spyware, adware or any other harmful programs or similar computer code designed to adversely affect the operation of any computer software or hardware.

You also agree:

- · not to reproduce, duplicate, copy or re-sell any part of the Site in contravention of the provisions of our Terms of Use; and
- · not to access without authority, interfere with, damage or disrupt:
- · any part of the Site;
- · any equipment or network on which the Site is stored;
- · any software used in the provision of the Site; or
- · any equipment or network or software owned or used by any third party.

#### 2. CONTENT STANDARDS

These content standards apply to any and all information (the "Information") which you contribute to the Site.

Information must:

- · be accurate; and
- · comply with applicable law in Belgium and in any country from which it is posted.

Information must not

- · infringe any copyright, database right, trade mark or other proprietary right of any other person;
- · be likely to deceive any person; or
- · be provided in breach of any legal duty owed to any person, such as a contractual duty or a duty of confidence;

### 3. SUSPENSION AND TERMINATION

We will determine, at our sole discretion, whether your use of the Site has caused a breach of the Policy. When a breach of the Policy has occurred, we may take such action as we deem reasonable.

Failure to comply with the Policy will constitute a material breach of our Terms of Use upon which you are permitted to use the Site, and may result in us taking any of the following actions:

- · immediate, temporary or permanent withdrawal of your right to use the Site;
- · immediate, temporary or permanent removal of any Information uploaded by you to the Site;
- · legal proceedings against you for reimbursement of all costs on an indemnity basis (including, but not limited to, reasonable administrative and legal costs) resulting from the breach;
- · disclosure of information to law enforcement authorities as requested by law or as we reasonably feel is necessary; or
- · any other action we deem to be appropriate;

### 4. DOWNLOADING AND USE OF INFORMATION FROM OUR SITE

You may download information from our Site in any of the ways expressly permitted by the Site. Where indicated by the Site, you shall supply all the details requested and accept all the applicable terms and conditions before attempting to download any information from the Site. You shall not attempt to download profiles from the Site by any other means.

You may use information that has been downloaded from our Site in accordance with our permitted procedures and/or hard copies of information printed from our Site for your personal use or internal business purposes only (in which case you are required to preserve in your copies any copyright materials displayed in the original materials and otherwise to acknowledge the Site as the source of the material). You may not distribute or show any materials downloaded or printed from our Site to any third parties or quote or refer to any such materials in communications with third parties without obtaining our prior written permission. Any such permission would only be granted by us on terms that the third party in question, prior to viewing any material from our Site, accepts and agrees to comply with these T&Cs as if the third party were a User of the Site.

Regardless of any permission that may be granted by us for you to distribute or show materials downloaded or printed from our Site to third parties, you must not use or export the information or materials available on or through this Site in violation of laws in your, or any other applicable, jurisdiction. It remains your responsibility at all times to ensure that such laws are not violated.

## 5. CHANGES TO THE POLICY



We may revise the Policy at any time by amending this page. You are expected to check this page from time to time to take notice of any changes we make, as they are legally binding on you. Some of the provisions contained in the Policy may also be superseded by provisions or notices published elsewhere on the Site.

## SECTION E. CBFL PRIVACY POLICY

The Covered Bond Label Foundation ("we" or "us") is committed to protecting and respecting the privacy of our users.

This policy (together with our Terms of Use and any other documents referred to on it) sets out the basis on which any personal information we collect from, or that is provided to us by, a user (including from any individual who represents, and/or acts on behalf of, a user) ("you") will be processed by us or by third parties. Please read the following carefully to understand our views and practices regarding your personal information and how we will treat it.

For the purpose of the Law of 8 December 1992 on the protection of privacy in relation to processing of personal information (*loi relative à la protection de la vie privée à l'égard des traitements de données à caractère personnel / wet tot bescherming van de personlijke levensfeer ten opzichte van de verwerking van personsgegevens*) (the "Belgian DPL"), we (the Covered Bond Label Foundation) are the data controller.

### 1. INFORMATION COLLECTION AND PROCESSING

We may collect and process the following information about you:

- · information that you provide by completing any form on our website (www.coveredbondlabel.com) (the "Site"). This includes information provided at the time of registering to use the Site, subscribing to our service, posting material or requesting further services;
- · if you contact us, we may keep a record of that correspondence; and
- details of your visits to the Site and the resources that you access.

This information may include personal information (such as your name or title) and we will only process such personal information for the purposes set out in paragraph 2 below in accordance with the Belgian DPL

#### 2. INFORMATION USE

We may collect and process your personal information for the following purposes:

- · to ensure that content from the Site is presented in the most effective manner for your computer;
- · to provide you with information, products or services that you request from us or which we feel may interest you; and
- · to notify you about changes to our service.

If you do not want us to use your information in this way, or to pass your details on to third parties for marketing purposes, you can refuse consent to such processing by ticking the relevant box situated on the form on which we collect your information.

#### 3. TRANSFER AND STORAGE OF PERSONAL INFORMATION

You agree that your personal information may be communicated to third parties:

- · if we are under a duty to disclose or share your personal information in order to comply with any legal obligation, or in order to enforce or apply our Terms of Use and other agreements;
- · in the case of any legitimate interest; and
- · for direct marketing purposes (unless you object to such processing in accordance with paragraph 2 above).
- · By submitting your personal information, you also agree that such information may be transferred to, and stored at, a destination outside the European Economic Area ("EEA"), whether or not an adequate level of protection in ensured for personal information in the country of reception.
- · Your personal information may also be processed by staff operating outside the EEA who work for us or for one of our processors for the same purposes as listed in paragraph 2 above. Such staff may be engaged in, among other things, the provision of support services.

## 4. SECURITY

We will take all steps reasonably necessary to ensure that your information is treated securely and in accordance with this privacy policy, and to prevent personal information being accessible to and processed by unauthorised parties, or being accidentally changed or deleted. There are internal security measures in place to protect the premises, servers, network, data transfers, and the information itself.

You acknowledge however that the transmission of information via the internet is not completely secure. While we will use reasonable endeavours to protect your personal information, we cannot fully guarantee the security of your information transmitted to the Site

Where we have given you a password which enables you to access certain parts of the Site, you are responsible for keeping this password confidential. We ask you not to share your password with anyone.

#### 5. YOUR RIGHTS

The Belgian DPL gives you the right to access or, where incorrect, amend or delete (at your request and free of charge) personal information pertaining to you. You can exercise these rights at any time by contacting us by email by clicking on Contact Us or by letter addressed to Covered Bond Label Foundation Rue de la Science 14 - 1040 Brussels - Belgium.

You also have the right to ask us not to process your personal information for marketing purposes. You can exercise your right to prevent such processing by checking certain boxes on the forms we use to collect your information or by contacting us by email or by letter in accordance with the above.

# 6. CHANGES TO OUR PRIVACY POLICY

Any changes we may make to our privacy policy in the future will be posted on this page.

#### 7. CONTAC

If you have any questions about this policy, the collection and use of your personal information or other privacy-specific concerns please contact us by clicking on Contact Us.

# **Harmonised Transparency Template**

2021 Version

Denmark
Realkredit Danmark
Reporting Date:
Cut-off Date:

01-10-2021 30-06-2021





Index

Worksheet A: HTT Genera

Worksheet B1: HTT Mortgage Assets

Worksheet C: HTT Harmonised Glossary

Covered Bond Label Disclaimer

Worksheet D & Onwards (If Any): National Transparency Template

Worksheet E: Optional ECB-ECAIs data

Worksheet F1: Optional Sustainable M data

Temp. Optional COVID 19 impac



# A. Harmonised Transparency Template - General Information

HTT 2021



CONTENT OF TAB A 1. Basic Facts 2. Regulatory Summary
3. General Cover Pool / Covered Bond Information 4. References to Capital Requirements Regulation (CRR) 129(7) 5. References to Capital Requirements Regulation (CRR) 129(1) 6. Other relevant information

**Reporting in Domestic Currency** 

Field					
Number	1. Basic Facts				
G.1.1.1	Country	Denmark			
G.1.1.2	Issuer Name	Realkredit Denmark			
G.1.1.3	Link to Issuer's Website	www.rd.dk			
G.1.1.4	Cut-off date	30-jun-21			
OG.1.1.1	Optional information e.g. Contact names	•			
OG.1.1.2	Optional information e.g. Parent name				
OG.1.1.3	, ,				
OG.1.1.4					
OG.1.1.5					
OG.1.1.6					
OG.1.1.7					
OG.1.1.8					
	2. Regulatory Summary				
G.2.1.1	UCITS Compliance (Y/N)	Υ			
G.2.1.2	CRR Compliance (Y/N)	Y			
G.2.1.3	<u>LCR status</u>	https://www.coveredbondlabel.com/issuer/5/			
OG.2.1.1					
OG.2.1.2					
OG.2.1.3					
OG.2.1.4					
OG.2.1.5					
OG.2.1.6					
	3. General Cover Pool / Covered Bond Information				
	1.General Information	Nominal (mn)			
G.3.1.1	<b>1.General Information</b> Total Cover Assets	Nominal (mn) 447159			
G.3.1.2	1. General Information  Total Cover Assets  Outstanding Covered Bonds	<b>Nominal (mn)</b> 447159 416584			
G.3.1.2 OG.3.1.1	1.General Information Total Cover Assets Outstanding Covered Bonds Cover Pool Size [NPV] [mn]	Nominal (mn) 447159 416584 ND1			
G.3.1.2 OG.3.1.1 OG.3.1.2	1. General Information  Total Cover Assets  Outstanding Covered Bonds	<b>Nominal (mn)</b> 447159 416584			
G.3.1.2 OG.3.1.1 OG.3.1.2 OG.3.1.3	1.General Information Total Cover Assets Outstanding Covered Bonds Cover Pool Size [NPV] [mn]	Nominal (mn) 447159 416584 ND1			
G.3.1.2 OG.3.1.1 OG.3.1.2	1.General Information Total Cover Assets Outstanding Covered Bonds Cover Pool Size (NPV) (mn) Outstanding Covered Bonds (NPV) (mn)	Nominal (mn) 447159 416584 ND1 ND1	Artical	Minimum Committed	Purnoro
G.3.1.2 OG.3.1.1 OG.3.1.2 OG.3.1.3 OG.3.1.4	1.General Information  Total Cover Assets Outstanding Covered Bonds Cover Pool Size [NPV] (mn) Outstanding Covered Bonds [NPV] (mn)  2. Over-collateralisation (OC)	Nominal (mn) 447159 416584 ND1 ND1 Legal / Regulatory	Actual	Minimum Committed	Purpose [Mark as NN1 if not relevant]
G.3.1.2 OG.3.1.1 OG.3.1.2 OG.3.1.3 OG.3.1.4	1.General Information  Total Cover Assets Outstanding Covered Bonds Cover Pool Size [NPV] (mn) Outstanding Covered Bonds (NPV] (mn)  2. Over-collateralisation (OC) OC (%)	Nominal (mn) 447159 416584 ND1 ND1	Actual 7,3%	Minimum Committed 8,0%	<b>Purpose</b> [Mark as ND1 if not relevant]
G.3.1.2 OG.3.1.1 OG.3.1.2 OG.3.1.3 OG.3.1.4	1.General Information  Total Cover Assets Outstanding Covered Bonds Cover Pool Size (NPV) (mn) Outstanding Covered Bonds (NPV) (mn)  2. Over-collateralisation (OC) OC (%) Optional information e.g. Asset Coverage Test (ACT)	Nominal (mn) 447159 416584 ND1 ND1 Legal / Regulatory			
G.3.1.2 OG.3.1.1 OG.3.1.2 OG.3.1.3 OG.3.1.4 G.3.2.1 OG.3.2.1 OG.3.2.1	1.General Information  Total Cover Assets Outstanding Covered Bonds Cover Pool Size [NPV] (mn) Outstanding Covered Bonds (NPV] (mn)  2. Over-collateralisation (OC) OC (%)	Nominal (mn) 447159 416584 ND1 ND1 Legal / Regulatory			
G.3.1.2 OG.3.1.1 OG.3.1.2 OG.3.1.3 OG.3.1.4 G.3.2.1 OG.3.2.1 OG.3.2.2 OG.3.2.3	1.General Information  Total Cover Assets Outstanding Covered Bonds Cover Pool Size (NPV) (mn) Outstanding Covered Bonds (NPV) (mn)  2. Over-collateralisation (OC) OC (%) Optional information e.g. Asset Coverage Test (ACT)	Nominal (mn) 447159 416584 ND1 ND1 Legal / Regulatory			
G.3.1.2 OG.3.1.1 OG.3.1.2 OG.3.1.3 OG.3.1.4 G.3.2.1 OG.3.2.1 OG.3.2.2 OG.3.2.3 OG.3.2.4	1.General Information  Total Cover Assets Outstanding Covered Bonds Cover Pool Size (NPV) (mn) Outstanding Covered Bonds (NPV) (mn)  2. Over-collateralisation (OC) OC (%) Optional information e.g. Asset Coverage Test (ACT)	Nominal (mn) 447159 416584 ND1 ND1 Legal / Regulatory			
G.3.1.2 GG.3.1.1 GG.3.1.2 GG.3.1.3 GG.3.1.4 G.3.2.1 GG.3.2.1 GG.3.2.2 GG.3.2.3 GG.3.2.4 GG.3.2.5	1.General Information  Total Cover Assets Outstanding Covered Bonds Cover Pool Size (NPV) (mn) Outstanding Covered Bonds (NPV) (mn)  2. Over-collateralisation (OC) OC (%) Optional information e.g. Asset Coverage Test (ACT)	Nominal (mn) 447159 416584 ND1 ND1 Legal / Regulatory			
G.3.1.2 OG.3.1.1 OG.3.1.2 OG.3.1.3 OG.3.1.4 G.3.2.1 OG.3.2.1 OG.3.2.2 OG.3.2.3 OG.3.2.4	1.General Information  Total Cover Assets Outstanding Covered Bonds Cover Pool Size (NPV) (mn) Outstanding Covered Bonds (NPV) (mn)  2. Over-collateralisation (OC) OC (%) Optional information e.g. Asset Coverage Test (ACT)	Nominal (mn) 447159 416584 ND1 ND1 Legal / Regulatory		8,0% % Cover Pool	
G.3.1.2 GG.3.1.1 GG.3.1.2 GG.3.1.3 GG.3.1.4 G.3.2.1 GG.3.2.1 GG.3.2.2 GG.3.2.3 GG.3.2.4 GG.3.2.5	1.General Information  Total Cover Assets Outstanding Covered Bonds Cover Pool Size [NPV] (mn) Outstanding Covered Bonds [NPV] (mn)  2. Over-collateralisation (OC) OC (%) Optional information e.g. Asset Coverage Test (ACT) Optional information e.g. OC (NPV basis)	Nominal (mn)  447159  416584  ND1  ND1  Legal / Regulatory  8,0%		8,0%	
G.3.1.2 G.3.1.1 G.3.1.2 G.3.1.3 G.3.1.4 G.3.2.1 G.3.2.1 G.3.2.2 G.3.2.2 G.3.2.3 G.3.2.4 G.3.2.5 G.3.2.6	1.General Information  Total Cover Assets Outstanding Covered Bonds Cover Pool Size (NPV) (mn) Outstanding Covered Bonds (NPV) (mn)  2. Over-collateralisation (OC) OC (%) Optional information e.g. Asset Coverage Test (ACT) Optional information e.g. OC (NPV basis)  3. Cover Pool Composition	Nominal (mn)  447159  416584  ND1  ND1  Legal / Regulatory  8,0%		8,0% % Cover Pool	
G.3.1.2 G.3.1.1 G.3.1.2 G.3.1.3 G.3.1.4 G.3.2.1 G.3.2.1 G.3.2.2 G.3.2.2 G.3.2.3 G.3.2.4 G.3.2.5 G.3.2.6 G.3.3.1	1.General Information  Total Cover Assets Outstanding Covered Bonds Cover Pool Size (NPV) (mn) Outstanding Covered Bonds (NPV) (mn)  2. Over-collateralisation (OC) OC (%) Optional information e.g. Asset Coverage Test (ACT) Optional information e.g. OC (NPV basis)  3. Cover Pool Composition Mortgages Public Sector Shipping	Nominal (mn)  447159  416584  ND1  ND1  ND1  Legal / Regulatory  8,0%  Nominal (mn)  416.584,0		8,0% <b>% Cover Pool</b> 93,2%	
G.3.1.2 G.3.1.1 G.3.1.2 G.3.1.3 G.3.1.4 G.3.2.1 G.3.2.1 G.3.2.2 G.3.2.3 G.3.2.4 G.3.2.5 G.3.2.5 G.3.3.1 G.3.3.1 G.3.3.1 G.3.3.3 G.3.3.3	1.General Information  Total Cover Assets Outstanding Covered Bonds Cover Pool Size [NPV] (mn) Outstanding Covered Bonds [NPV] (mn)  2. Over-collateralisation (OC) OC (%) Optional information e.g. Asset Coverage Test (ACT) Optional information e.g. OC (NPV basis)  3. Cover Pool Composition Mortgages Public Sector Shipping Substitute Assets	Nominal (mn)  447159  416584  ND1  ND1  Legal / Regulatory  8,0%		8,0%  **Cover Pool 93,2% 0,0% 0,0% 6,8%	
G.3.1.2 G.3.1.1 G.3.1.2 G.3.1.3 G.3.1.4 G.3.2.1 G.3.2.1 G.3.2.2 G.3.2.3 G.3.2.4 G.3.2.4 G.3.2.5 G.3.2.6 G.3.3.1 G.3.3.1 G.3.3.2 G.3.3.3 G.3.3.3 G.3.3.3	1.General Information  Total Cover Assets Outstanding Covered Bonds Cover Pool Size [NPV] (mn) Outstanding Covered Bonds [NPV] (mn)  2. Over-collateralisation (OC) OC (%) Optional information e.g. Asset Coverage Test (ACT) Optional information e.g. OC (NPV basis)  3. Cover Pool Composition Mortgages Public Sector Shipping Substitute Assets Other	Nominal (mn)  447159  416584  ND1  ND1  Legal / Regulatory  8,0%  Nominal (mn)  416.584,0  30.575,0		8,0%  ** Cover Pool  93,2%  0,0%  0,0%  6,8%  0,0%	
G.3.1.2 GG.3.1.1 GG.3.1.2 GG.3.1.3 GG.3.1.4 GG.3.2.1 GG.3.2.1 GG.3.2.2 GG.3.2.3 GG.3.2.4 GG.3.2.5 GG.3.2.6 GG.3.3.1 GG.3.3.3 GG.3.3.3 GG.3.3.3 GG.3.3.3 GG.3.3.3 GG.3.3.3 GG.3.3.3 GG.3.3.3 GG.3.3.3 GG.3.3.3 GG.3.3.3	1.General Information  Total Cover Assets Outstanding Covered Bonds Cover Pool Size (NPV) (mn) Outstanding Covered Bonds (NPV) (mn)  2. Over-collateralisation (OC) OC (%) Optional information e.g. Asset Coverage Test (ACT) Optional information e.g. OC (NPV basis)  3. Cover Pool Composition Mortgages Public Sector Shipping Substitute Assets Other	Nominal (mn)  447159  416584  ND1  ND1  ND1  Legal / Regulatory  8,0%  Nominal (mn)  416.584,0  30.575,0  Fotal  447.159,0		8,0%  % Cover Pool  93,2%  0,0%  0,0%  6,8%  0,0%  100,0%	
G.3.1.2 G.3.1.1 G.3.1.2 G.3.1.3 G.3.1.4 G.3.2.1 G.3.2.1 G.3.2.2 G.3.2.2 G.3.2.3 G.3.2.4 G.3.2.5 G.3.2.6 G.3.3.1 G.3.3.1 G.3.3.5 G.3.3.4 G.3.3.5 G.3.3.5 G.3.3.6	1.General Information  Total Cover Assets Outstanding Covered Bonds Cover Pool Size [NPV] (mn) Outstanding Covered Bonds [NPV] (mn)  2. Over-collateralisation (OC) OC (%) Optional information e.g. Asset Coverage Test (ACT) Optional information e.g. OC (NPV basis)  3. Cover Pool Composition Mortgages Public Sector Shipping Substitute Assets Other  O/w [If relevant, please spec	Nominal (mn)		8,0%  **Cover Pool 93,2% 0,0% 0,0% 6,8% 0,0% 100,0% 0,0%	
G.3.1.2 GG.3.1.1 GG.3.1.2 GG.3.1.3 GG.3.1.4 GG.3.2.1 GG.3.2.1 GG.3.2.2 GG.3.2.3 GG.3.2.4 GG.3.2.5 GG.3.2.6 GG.3.3.1 GG.3.3.3 GG.3.3.3 GG.3.3.3 GG.3.3.3 GG.3.3.3 GG.3.3.3 GG.3.3.3 GG.3.3.3 GG.3.3.3 GG.3.3.3 GG.3.3.3	1.General Information  Total Cover Assets Outstanding Covered Bonds Cover Pool Size (NPV) (mn) Outstanding Covered Bonds (NPV) (mn)  2. Over-collateralisation (OC) OC (%) Optional information e.g. Asset Coverage Test (ACT) Optional information e.g. OC (NPV basis)  3. Cover Pool Composition Mortgages Public Sector Shipping Substitute Assets Other	Nominal (mn)		8,0%  % Cover Pool  93,2%  0,0%  0,0%  6,8%  0,0%  100,0%	



OG.3.3.4	o/w [If relevant, please s	specify]		0,0%	
OG.3.3.5	o/w [If relevant, please s			0,0%	
OG.3.3.6	o/w [If relevant, please s			0,0%	
	4. Cover Pool Amortisation Profile	Contractual	Expected Upon Prepayments	% Total Contractual	% Total Expected Upon Prepayments
G.3.4.1	Weighted Average Life (in years)	22,0	ND1		
	Residual Life (mn)				
	By buckets:				
G.3.4.2	0 - 1 Y	10.823,0	ND1	2,4%	
G.3.4.3	1 - 2 Y	9.622,0	ND1	2,2%	
G.3.4.4	2 - 3 Y	3.856,0	ND1	0,9%	
G.3.4.5	3 - 4 Y	2.270,0	ND1	0,5%	
G.3.4.6	4 - 5 Y	4.302,0	ND1	1,0%	
G.3.4.7	5 - 10 Y	10.823,0	ND1	2,4%	
G.3.4.8	10+ Y	405.463,0	ND1	90,7%	
G.3.4.9		Total 447.159,0	0,0	100,0%	0,0%
OG.3.4.1		0-1 day		0,0%	
OG.3.4.2		v 0-0.5y		0,0%	
OG.3.4.3		0.5-1 y		0,0%	
OG.3.4.4		v 1-1.5y		0,0%	
OG.3.4.5	o/w	1.5-2 y		0,0%	
OG.3.4.6					
OG.3.4.7					
OG.3.4.8					
OG.3.4.9				0,00%	
OG.3.4.10	5. Maturity of Covered Bonds	Initial Maturity	Extended Maturity	0,00%  W Total Initial Maturity	% Total Extended Maturity
G.3.5.1	Weighted Average life (in years)	2,0	ND1	76 Total lilitial Waturity	% Total Extended Waturity
0.5.5.1	Weighted Weinge me (m years)	2,0	1101		
	Maturity (mn)				
G.3.5.2	By buckets:				
G.3.5.3	0 - 1 Y	97.194,0	ND1	23,3%	
G.3.5.4	1 - 2 Y	76.330,0	ND1	18,3%	
G.3.5.5	2 - 3 Y	93.265,0	ND1	22,4%	
G.3.5.6	3 - 4 Y	81.833,0	ND1	19,6%	
G.3.5.7	4 - 5 Y	57.190,0	ND1	13,7%	
G.3.5.8	5 - 10 Y	10.772,0	ND1	2,6%	
G.3.5.9	10+ Y	0,0	ND1	0,0%	
G.3.5.10		Total 416.584,0	0,0	100,0%	0,0%
OG.3.5.1		0-1 day		0,0%	
OG.3.5.2		v 0-0.5y		0,0%	
OG.3.5.3		0.5-1 y		0,0%	
OG.3.5.4		v 1-1.5y		0,0%	
OG.3.5.5	0/w	1.5-2 y		0,0%	
OG.3.5.6					
OG.3.5.7 OG.3.5.8					
OG.3.5.9					
OG.3.5.10					
	6. Cover Assets - Currency	Nominal [before hedging] (mn)	Nominal [after hedging] (mn)	% Total [before]	% Total [after]
G.3.6.1	EUR	4.499,0		1,0%	
G.3.6.2	AUD				
G.3.6.3	BRL				
G.3.6.4	CAD				
G.3.6.5	CHF				
G.3.6.6	CZK				
G.3.6.7	DKK	424.643,0		94,5%	
G.3.6.8	GBP				
G.3.6.9	HKD				
G.3.6.10	JPY				
G.3.6.11	KRW	62440		4.40/	
G.3.6.12	NOK	6.244,0		1,4%	
G.3.6.13	PLN	42.750.0		2.40/	
G.3.6.14 G.3.6.15	SEK SGD	13.750,0		3,1%	
G.3.6.15 G.3.6.16	USD				
0.3.0.10	บรม				



G.3.6.17	Other				
G.3.6.18	Total	449.136,0	0,0	100,0%	0,0%
OG.3.6.1	o/w [If relevant, please specify]				
OG.3.6.2	o/w [If relevant, please specify]			0,0%	
OG.3.6.3	o/w [If relevant, please specify]			0,0%	
OG.3.6.4	o/w [If relevant, please specify]			0,0%	
OG.3.6.5	o/w [If relevant, please specify]			0,0%	
OG.3.6.6	o/w [If relevant, please specify]			0,0%	
OG.3.6.7	o/w [If relevant, please specify]			0,0%	
	7. Covered Bonds - Currency	Nominal [before hedging] (mn)	Nominal [after hedging] (mn)	% Total [before]	% Total [after]
G.3.7.1	EUR	4.149,0		1,0%	
G.3.7.2	AUD				
G.3.7.3	BRL				
G.3.7.4	CAD				
G.3.7.5	CHF				
G.3.7.6	CZK				
G.3.7.7	DKK	392.622,0		94,2%	
G.3.7.8	GBP				
G.3.7.9	HKD				
G.3.7.10	JPY				
G.3.7.11	KRW				
G.3.7.12	NOK	6.186,0		1,5%	
G.3.7.13	PLN				
G.3.7.14	SEK	13.626,0		3,3%	
G.3.7.15	SGD				
G.3.7.16	USD				
G.3.7.17	Other			***	
G.3.7.18	Total	416.583,0	0,0	100,0%	0,0%
OG.3.7.1	o/w [If relevant, please specify]				
OG.3.7.2	o/w [If relevant, please specify]				
OG.3.7.3	o/w [If relevant, please specify]				
OG.3.7.4	o/w [If relevant, please specify]				
OG.3.7.5	o/w [If relevant, please specify]				
06276	o hu lif relevant places eneciful				
	o/w [if relevant, please specify]				
	o/w [If relevant, please specify]	Nominal [before hedging] (mn)	Nominal [after hedging] (mn)	% Total [before]	% Total [after]
OG.3.7.7		Nominal [before hedging] (mn) 295.221,0	Nominal [after hedging] (mn)	<b>% Total [before]</b> 70,9%	% Total [after]
OG.3.7.7 G.3.8.1	o/w [If relevant, please specify]  8. Covered Bonds - Breakdown by interest rate  Fixed coupon	295.221,0	Nominal [after hedging] (mn)	70,9%	% Total [after]
G.3.8.1 G.3.8.2	o/w [If relevant, please specify]  8. Covered Bonds - Breakdown by interest rate		Nominal [after hedging] (mn)		% Total [after]
G.3.8.1 G.3.8.2 G.3.8.3	o/w [lf relevant, please specify]  8. Covered Bonds - Breakdown by interest rate Fixed coupon Floating coupon	295.221,0 121.363,0	Nominal [after hedging] (mn)  0,0	70,9% 29,1%	<b>% Total [after]</b> 0.0%
G.3.8.1 G.3.8.2 G.3.8.3 G.3.8.4	o/w [If relevant, please specify]  8. Covered Bonds - Breakdown by interest rate  Fixed coupon  Floating coupon  Other	295.221,0 121.363,0 0,0		70,9% 29,1% 0,0%	
G.3.8.1 G.3.8.2 G.3.8.3 G.3.8.4 OG.3.8.1	o/w [If relevant, please specify]  8. Covered Bonds - Breakdown by interest rate  Fixed coupon  Floating coupon  Other	295.221,0 121.363,0 0,0		70,9% 29,1% 0,0%	
G.3.8.1 G.3.8.2 G.3.8.3 G.3.8.4 OG.3.8.1 OG.3.8.2	o/w [If relevant, please specify]  8. Covered Bonds - Breakdown by interest rate  Fixed coupon  Floating coupon  Other	295.221,0 121.363,0 0,0		70,9% 29,1% 0,0%	
G.3.8.1 G.3.8.2 G.3.8.3 G.3.8.4 OG.3.8.1 OG.3.8.2 OG.3.8.3	o/w [If relevant, please specify]  8. Covered Bonds - Breakdown by interest rate  Fixed coupon  Floating coupon  Other	295.221,0 121.363,0 0,0		70,9% 29,1% 0,0%	
G.3.8.1 G.3.8.2 G.3.8.3 G.3.8.4 OG.3.8.1 OG.3.8.2 OG.3.8.3 OG.3.8.4	o/w [If relevant, please specify]  8. Covered Bonds - Breakdown by interest rate  Fixed coupon  Floating coupon  Other	295.221,0 121.363,0 0,0		70,9% 29,1% 0,0%	
G.3.8.1 G.3.8.2 G.3.8.3 G.3.8.4 OG.3.8.1 OG.3.8.2 OG.3.8.3 OG.3.8.4 OG.3.8.5	o/w [f relevant, please specify]  8. Covered Bonds - Breakdown by interest rate Fixed coupon Floating coupon Other  Total  9. Substitute Assets - Type	295.221,0 121.363,0 0,0		70,9% 29,1% 0,0% 100,0% <b>% Substitute Assets</b>	
G.3.8.1 G.3.8.2 G.3.8.3 G.3.8.4 OG.3.8.1 OG.3.8.2 OG.3.8.3 OG.3.8.4	o/w [If relevant, please specify]  8. Covered Bonds - Breakdown by interest rate Fixed coupon Floating coupon Other  Total	295.221,0 121.363,0 0,0 416.584,0		70,9% 29,1% 0,0% 100,0%	
0G.3.7.7 G.3.8.1 G.3.8.2 G.3.8.3 G.3.8.4 0G.3.8.1 0G.3.8.2 0G.3.8.3 0G.3.8.4 0G.3.8.5 G.3.9.1	o/w [if relevant, please specify]  8. Covered Bonds - Breakdown by interest rate Fixed coupon Floating coupon Other  Total  9. Substitute Assets - Type Cash	295.221,0 121.363,0 0,0 416.584,0 Nominal (mn)		70,9% 29,1% 0,0% 100,0% <b>% Substitute Assets</b> 0,0%	
G.3.8.1 G.3.8.2 G.3.8.3 G.3.8.4 OG.3.8.1 OG.3.8.2 OG.3.8.3 OG.3.8.4 OG.3.8.5 G.3.9.1 G.3.9.2	o/w [if relevant, please specify]  8. Covered Bonds - Breakdown by interest rate Fixed coupon Floating coupon Other  Total  9. Substitute Assets - Type Cash  Exposures to/guaranteed by Supranational, Sovereign, Agency (SSA)	295.221,0 121.363,0 0,0 416.584,0  Nominal (mn)		70,9% 29,1% 0,0% 100,0% <b>% Substitute Assets</b>	
G.3.8.1 G.3.8.2 G.3.8.3 G.3.8.4 OG.3.8.4 OG.3.8.4 OG.3.8.5 G.3.9.1 G.3.9.2 G.3.9.3	o/w [if relevant, please specify]  8. Covered Bonds - Breakdown by interest rate Fixed coupon Floating coupon Other  Total  9. Substitute Assets - Type Cash  Exposures to/guaranteed by Supranational, Sovereign, Agency (SSA) Exposures to central banks	295.221,0 121.363,0 0,0 416.584,0  Nominal (mn)  0,0 4.783,0		70,9% 29,1% 0,0% 100,0%  **Substitute Assets 0,0% 0,0%	
G.3.8.1 G.3.8.2 G.3.8.3 G.3.8.4 OG.3.8.1 OG.3.8.3 OG.3.8.3 OG.3.8.3 OG.3.8.5 G.3.9.1 G.3.9.2 G.3.9.3 G.3.9.4	o/w [if relevant, please specify]  8. Covered Bonds - Breakdown by interest rate Fixed coupon Floating coupon Other  Total  9. Substitute Assets - Type Cash  Exposures to/guaranteed by Supranational, Sovereign, Agency (SSA) Exposures to central banks Exposures to credit institutions	295.221,0 121.363,0 0,0 416.584,0  Nominal (mn)		70,9% 29,1% 0,0% 100,0% <b>% Substitute Assets</b> 0,0% 0,0%	
G.3.8.1 G.3.8.2 G.3.8.3 G.3.8.4 DG.3.8.1 DG.3.8.2 DG.3.8.3 DG.3.8.5 G.3.9.1 G.3.9.2 G.3.9.3 G.3.9.4 G.3.9.5	O/w (if relevant, please specify)  8. Covered Bonds - Breakdown by interest rate Fixed coupon Floating coupon Other  Total  9. Substitute Assets - Type Cash  Exposures to/guaranteed by Supranational, Sovereign, Agency (SSA) Exposures to central banks Exposures to credit institutions Other	295.221,0 121.363,0 0,0 416.584,0  Nominal (mn)  0,0 4.783,0 25.792,0		70,9% 29,1% 0,0% 100,0%  **Substitute Assets 0,0% 0,0% 84,4% 0,0%	
G.3.8.1 G.3.8.2 G.3.8.3 G.3.8.4 OG.3.8.2 OG.3.8.3 G.3.8.4 OG.3.8.5 G.3.9.1 G.3.9.2 G.3.9.3 G.3.9.3 G.3.9.3 G.3.9.5 G.3.9.5	o/w [if relevant, please specify]  8. Covered Bonds - Breakdown by interest rate Fixed coupon Floating coupon Other  Total  9. Substitute Assets - Type Cash  Exposures to/guaranteed by Supranational, Sovereign, Agency (SSA) Exposures to central banks Exposures to credit institutions Other  Total	295.221,0 121.363,0 0,0 416.584,0  Nominal (mn)  0,0 4.783,0		70,9% 29,1% 0,0% 100,0%  **Substitute Assets 0,0% 0,0% 84,4% 0,0% 84,4%	
G.3.8.1 G.3.8.2 G.3.8.3 G.3.8.4 OG.3.8.2 OG.3.8.2 OG.3.8.4 OG.3.8.5 G.3.9.1 G.3.9.1 G.3.9.2 G.3.9.3 G.3.9.3 G.3.9.5 G.3.9.6	O/w (if relevant, please specify)  8. Covered Bonds - Breakdown by interest rate Fixed coupon Floating coupon Other  Total  9. Substitute Assets - Type Cash  Exposures to/guaranteed by Supranational, Sovereign, Agency (SSA) Exposures to central banks Exposures to credit institutions Other	295.221,0 121.363,0 0,0 416.584,0  Nominal (mn)  0,0 4.783,0 25.792,0		70,9% 29,1% 0,0% 100,0%  **Substitute Assets 0,0% 0,0% 84,4% 0,0%	
G.3.8.1 G.3.8.2 G.3.8.3 G.3.8.4 OG.3.8.1 OG.3.8.2 OG.3.8.3 OG.3.8.5 G.3.9.1 G.3.9.2 G.3.9.3 G.3.9.4 G.3.9.5 G.3.9.6 OG.3.9.1	o/w [if relevant, please specify]  8. Covered Bonds - Breakdown by interest rate Fixed coupon Floating coupon Other  Total  9. Substitute Assets - Type Cash  Exposures to/guaranteed by Supranational, Sovereign, Agency (SSA) Exposures to central banks Exposures to credit institutions Other  Total	295.221,0 121.363,0 0,0 416.584,0  Nominal (mn)  0,0 4.783,0 25.792,0		70,9% 29,1% 0,0% 100,0%  **Substitute Assets 0,0% 0,0% 84,4% 0,0% 84,4%	
G3.8.1 G3.8.2 G3.8.3 G3.8.4 G3.8.4 G3.8.2 G3.8.3 G3.8.5 G3.9.1 G3.9.2 G3.9.2 G3.9.4 G3.9.5 G3.9.1 G3.9.5 G3.9.1	o/w [if relevant, please specify]  8. Covered Bonds - Breakdown by interest rate Fixed coupon Floating coupon Other  Total  9. Substitute Assets - Type Cash  Exposures to/guaranteed by Supranational, Sovereign, Agency (SSA) Exposures to central banks Exposures to credit institutions Other  Total o/w EU gvts or quasi govts	295.221,0 121.363,0 0,0 416.584,0  Nominal (mn)  0,0 4.783,0 25.792,0		70,9% 29,1% 0,0% 100,0%  **Substitute Assets 0,0% 0,0% 84,4% 0,0% 84,4% 0,0%	
OG.3.7.7  G.3.8.1  G.3.8.2  G.3.8.3  G.3.8.4  OG.3.8.3  OG.3.8.5  G.3.9.1  G.3.9.2  G.3.9.3  G.3.9.4  G.3.9.5  G.3.9.6  G.3.9.1  OG.3.9.2  OG.3.9.3	O/w [If relevant, please specify]  8. Covered Bonds - Breakdown by interest rate Fixed coupon Floating coupon Other  Total  9. Substitute Assets - Type Cash  Exposures to/guaranteed by Supranational, Sovereign, Agency (SSA)  Exposures to central banks Exposures to credit institutions Other  Total o/w EU gyts or quasi goyts o/w third-party countries Credit Quality Step 1 (CQS1) gyts or quasi goyts o/w third-party countries Credit Quality Step 2 (CQS2) gyts or quasi goyts	295.221,0 121.363,0 0,0 416.584,0  Nominal (mn)  0,0 4.783,0 25.792,0		70,9% 29,1% 0,0% 100,0% 100,0%  **Substitute Assets 0,0% 0,0%  84,4% 0,0% 84,4% 0,0% 0,0% 0,0%	
0G.3.7.7  G.3.8.1  G.3.8.2  G.3.8.3  G.3.8.4  OG.3.8.3  OG.3.8.5  G.3.9.1  G.3.9.2  G.3.9.3  G.3.9.4  G.3.9.5  G.3.9.5  G.3.9.6  G.3.9.1  OG.3.9.2  OG.3.9.3	O/w [if relevant, please specify]  8. Covered Bonds - Breakdown by interest rate Fixed coupon Floating coupon Other  Total  9. Substitute Assets - Type Cash  Exposures to/guaranteed by Supranational, Sovereign, Agency (SSA)  Exposures to central banks Exposures to credit institutions Other  Total o/w EU gyts or quasi goyts o/w third-party countries Credit Quality Step 1 (CQS1) gyts or quasi goyts	295.221,0 121.363,0 0,0 416.584,0  Nominal (mn)  0,0 4.783,0 25.792,0		70,9% 29,1% 0,0% 100,0% 100,0%  **Substitute Assets 0,0% 0,0% 84,4% 0,0% 84,4% 0,0% 0,0%	
G.3.8.2 G.3.8.3 G.3.8.4 OG.3.8.1 OG.3.8.2 OG.3.8.4 OG.3.8.5 G.3.9.1 G.3.9.2 G.3.9.3 G.3.9.4 G.3.9.5 G.3.9.1 OG.3.9.2	O/w [If relevant, please specify]  8. Covered Bonds - Breakdown by interest rate Fixed coupon Floating coupon Other  Total  9. Substitute Assets - Type Cash  Exposures to/guaranteed by Supranational, Sovereign, Agency (SSA)  Exposures to central banks Exposures to credit institutions Other  Total o/w EU gyts or quasi goyts o/w third-party countries Credit Quality Step 1 (CQS1) gyts or quasi goyts o/w third-party countries Credit Quality Step 2 (CQS2) gyts or quasi goyts	295.221,0 121.363,0 0,0 416.584,0  Nominal (mn)  0,0 4.783,0 25.792,0		70,9% 29,1% 0,0% 100,0% 100,0%  **Substitute Assets 0,0% 0,0%  84,4% 0,0% 84,4% 0,0% 0,0% 0,0%	
0G.3.7.7  G.3.8.1 G.3.8.2 G.3.8.3 G.3.8.4 OG.3.8.3 OG.3.8.4 OG.3.8.5  G.3.9.1 G.3.9.2 G.3.9.3 G.3.9.5 G.3.9.6 OG.3.9.3 OG.3.9.2 OG.3.9.3 OG.3.9.3 OG.3.9.4	o/w [if relevant, please specify]  8. Covered Bonds - Breakdown by interest rate Fixed coupon Floating coupon Other  Total  9. Substitute Assets - Type Cash  Exposures to/guaranteed by Supranational, Sovereign, Agency (SSA) Exposures to central banks Exposures to credit institutions Other  Total o/w EU gyts or quasi goyts o/w third-party countries Credit Quality Step 1 (CQS1) gyts or quasi goyts o/w third-party countries Credit Quality Step 2 (CQS2) gyts or quasi goyts o/w EU central banks	295.221,0 121.363,0 0,0 416.584,0  Nominal (mn)  0,0 4.783,0 25.792,0		70,9% 29,1% 0,0% 100,0% 100,0%  **Substitute Assets 0,0% 0,0% 84,4% 0,0% 84,4% 0,0% 0,0% 0,0% 0,0%	
OG.3.7.7  G.3.8.1 G.3.8.2 G.3.8.3 G.3.8.4 OG.3.8.3 OG.3.8.4 OG.3.8.5  G.3.9.1 G.3.9.2 G.3.9.3 G.3.9.4 G.3.9.2 OG.3.9.3 OG.3.9.2 OG.3.9.3 OG.3.9.4 OG.3.9.5 OG.3.9.5	o/w [if relevant, please specify]  8. Covered Bonds - Breakdown by interest rate Fixed coupon Floating coupon Other  Total  9. Substitute Assets - Type Cash  Exposures to/guaranteed by Supranational, Sovereign, Agency (SSA) Exposures to central banks Exposures to central banks Exposures to credit institutions Other  Total o/w EU gyts or quasi goyts o/w third-party countries Credit Quality Step 1 (CQS1) gyts or quasi goyts o/w third-party countries Credit Quality Step 2 (CQS2) gyts or quasi goyts o/w EU central banks o/w third-party countries Credit Quality Step 1 (CQS1) central banks o/w third-party countries Credit Quality Step 2 (CQS2) central banks	295.221,0 121.363,0 0,0 416.584,0  Nominal (mn)  0,0 4.783,0 25.792,0		70,9% 29,1% 0,0% 100,0% 100,0%  **Substitute Assets 0,0% 0,0% 0,0% 84,4% 0,0% 84,4% 0,0% 0,0% 0,0% 0,0% 0,0% 0,0%	
OG.3.7.7  G.3.8.1 G.3.8.2 G.3.8.3 G.3.8.4 OG.3.8.3 GG.3.8.4 OG.3.8.5  G.3.9.1 G.3.9.2 G.3.9.3 G.3.9.4 G.3.9.5 G.3.9.1 OG.3.9.3 G.3.9.4 G.3.9.5 G.3.9.6 OG.3.9.1 OG.3.9.2 OG.3.9.3 OG.3.9.3 OG.3.9.4 OG.3.9.5	o/w [if relevant, please specify]  8. Covered Bonds - Breakdown by interest rate Fixed coupon Floating coupon Other  Total  9. Substitute Assets - Type Cash  Exposures to/guaranteed by Supranational, Sovereign, Agency (SSA) Exposures to central banks Exposures to credit institutions Other  Total o/w EU gvts or quasi govts o/w third-party countries Credit Quality Step 1 (CQS1) gvts or quasi govts o/w third-party countries Credit Quality Step 2 (CQS2) gvts or quasi govts o/w third-party countries Credit Quality Step 1 (CQS1) central banks o/w third-party countries Credit Quality Step 2 (CQS2) central banks o/w third-party countries Credit Quality Step 2 (CQS2) central banks o/w third-party countries Credit Quality Step 2 (CQS2) central banks o/w third-party countries Credit Quality Step 2 (CQS2) central banks	295.221,0 121.363,0 0,0 416.584,0  Nominal (mn)  0,0 4.783,0 25.792,0		70,9% 29,1% 0,0% 100,0% 100,0%  **Substitute Assets 0,0% 0,0% 84,4% 0,0% 84,4% 0,0% 0,0% 0,0% 0,0% 0,0% 0,0% 0,0%	
G.3.8.1 G.3.8.2 G.3.8.3 G.3.8.4 OG.3.8.5 OG.3.8.5 G.3.9.1 G.3.9.2 G.3.9.3 G.3.9.5 G.3.9.6 OG.3.9.2 OG.3.9.3 G.3.9.4 OG.3.9.5	o/w [if relevant, please specify]  8. Covered Bonds - Breakdown by interest rate Fixed coupon Floating coupon Other  Total  9. Substitute Assets - Type Cash  Exposures to/guaranteed by Supranational, Sovereign, Agency (SSA) Exposures to central banks Exposures to central banks Exposures to credit institutions Other  Total o/w EU gyts or quasi goyts o/w third-party countries Credit Quality Step 1 (CQS1) gyts or quasi goyts o/w third-party countries Credit Quality Step 2 (CQS2) gyts or quasi goyts o/w EU central banks o/w third-party countries Credit Quality Step 1 (CQS1) central banks o/w third-party countries Credit Quality Step 2 (CQS2) central banks	295.221,0 121.363,0 0,0 416.584,0  Nominal (mn)  0,0 4.783,0 25.792,0		70,9% 29,1% 0,0% 100,0% 100,0%  **Substitute Assets 0,0% 0,0% 0,0% 84,4% 0,0% 84,4% 0,0% 0,0% 0,0% 0,0% 0,0% 0,0%	



OG.3.9.10				
OG.3.9.10 OG.3.9.11				
OG.3.9.11				
JG.3.9.12	10. Substitute Assets - Country	Nominal (mn)	% Substitute Assets	
G.3.10.1	Domestic (Country of Issuer)	30.575,0	100,0%	
G.3.10.1 G.3.10.2	Eurozone	0,0	0,0%	
G.3.10.2 G.3.10.3	Rest of European Union (EU)	0,0	0,0%	
G.3.10.4	European Economic Area (not member of EU)		0,0%	
G.3.10.5	Switzerland		0,0%	
G.3.10.6	Australia		0,0%	
G.3.10.7	Brazil		0,0%	
G.3.10.8	Canada		0,0%	
G.3.10.9	Japan		0,0%	
G.3.10.10	Korea		0,0%	
G.3.10.11	New Zealand		0,0%	
G.3.10.12	Singapore		0,0%	
G.3.10.13	US		0,0%	
G.3.10.14	Other		0,0%	
G.3.10.15	Total EU	0,0	0,0%	
	Total		100,0%	
G.3.10.16		30.575,0		
OG.3.10.1	o/w [If relevant, please specify]		0,0%	
OG.3.10.2	o/w [If relevant, please specify]		0,0%	
OG.3.10.3	o/w [If relevant, please specify]		0,0%	
OG.3.10.4	o/w [If relevant, please specify]		0,0%	
OG.3.10.5	o/w [If relevant, please specify]		0,0%	
OG.3.10.6	o/w [If relevant, please specify]		0,0%	
OG.3.10.7	o/w [If relevant, please specify]		0,0%	
	11. Liquid Assets	Nominal (mn)	% Cover Pool	% Covered Bonds
G.3.11.1	Substitute and other marketable assets	30.575,0	6,8%	7,3%
G.3.11.2	Central bank eligible assets			
G.3.11.3	Other			
G.3.11.4	Total	30.575,0	6,8%	7,3%
OG.3.11.1	o/w [If relevant, please specify]	30.373,0	0,070	7,570
OG.3.11.1 OG.3.11.2	o/w [if relevant, please specify]			
OG.3.11.3	o/w [If relevant, please specify]			
OG.3.11.4	o/w [If relevant, please specify]			
OG.3.11.5	o/w [If relevant, please specify]			
OG.3.11.6	o/w [If relevant, please specify]			
OG.3.11.7	o/w [If relevant, please specify]			
	12. Bond List			
G.3.12.1	Bond list	https://www.coveredbondlabel.com/issuer/5/		
	13. Derivatives & Swaps			
G.3.13.1	Derivatives in the register / cover pool [notional] (mn)	[For completion]		
G.3.13.2	Type of interest rate swaps (intra-group, external or both)	[For completion]		
G.3.13.3	Type of currency rate swaps (intra-group, external or both)	[For completion]		
OG.3.13.1	NPV of Derivatives in the cover pool (mn)			
OG.3.13.2	Derivatives outside the cover pool [notional] (mn)			
OG.3.13.3	NPV of Derivatives outside the cover pool (mn)			
OG.3.13.4	of bentatives obtained the cover poor (IIII)			
OG.3.13.4 OG.3.13.5				
00.3.13.3	14. Sustainable or other special purpose strategy - optional			
C 2 14 1	· · · · · · · · · · · · · · · · · · ·			
G.3.14.1	Cover pool involved in a sustainable/special purpose strategy? (Y/N)			
G.3.14.2	If yes to G.3.14.1 is there a commitment (1) or are already sustainable components present (2)?			
G.3.14.3		[ESG. SDG. blue loan etc.]		
	specific criteria	[ESG, SDG, blue loan etc.]		
G.3.14.4				
G.3.14.4 OG.3.14.1	specific criteria	[ESG, SDG, blue loan etc.] https://www.rd.dk/da-dk/investor/Library/Pages/Green-Bond-Framework.aspx#		
G.3.14.3 G.3.14.4 OG.3.14.1 OG.3.14.2	specific criteria			
G.3.14.4 OG.3.14.1 OG.3.14.2 OG.3.14.3	specific criteria			
G.3.14.4 OG.3.14.1 OG.3.14.2 OG.3.14.3 OG.3.14.4	specific criteria			
G.3.14.4 DG.3.14.1 DG.3.14.2 DG.3.14.3 DG.3.14.4	specific criteria			
G.3.14.4 DG.3.14.1 DG.3.14.2 DG.3.14.3 DG.3.14.4 DG.3.14.5	specific criteria			
G.3.14.4 OG.3.14.1 OG.3.14.2 OG.3.14.3	specific criteria			



```
OG.3.14.9
 OG.3.14.10
 OG.3.14.11
 OG.3.14.12
 OG.3.14.13
 OG.3.14.14
 OG.3.14.15
 OG.3.14.16
 OG.3.14.17
 OG.3.14.18
 OG.3.14.19
 OG.3.14.20
 OG.3.14.21
 OG.3.14.22
 OG.3.14.23
 OG.3.14.24
 OG.3.14.25
 OG.3.14.26
 OG.3.14.27
 OG.3.14.28
 OG.3.14.29
 OG.3.14.30
 OG.3.14.31
 OG.3.14.32
 OG.3.14.33
 OG.3.14.34
 OG.3.14.35
 OG.3.14.36
 OG.3.14.37
 OG.3.14.38
 OG.3.14.39
 OG.3.14.40
 OG.3.14.41
                4. References to Capital Requirements Regulation (CRR)
                                                                                                           Row
                                                                                                                                                        Row
The issuer believes that, at the time of its issuance and based on transparency data made publicly available by the issuer, these covered bonds would satisfy the eligibility criteria for Article 129(7) of the Capital Requirements Regulation (EU) 575/2013. It should be noted, however, that
whether or not exposures in the form of covered bonds are eligible to preferential treatment under Regulation (EU) 575/2013 is ultimately a matter to be determined by a relevant investor institution and its relevant supervisory authority and the issuer does not accept any responsibility in this regard.
   G.4.1.1
                            Value of the cover pool outstanding covered bonds:
   G.4.1.2
                                    (i) Value of covered bonds:
                                                                                                             39
   G.4.1.3
                                   (ii) Geographical distribution:
                                                                                                   43 for Mortgage Assets
   G.4.1.4
                                          Type of cover assets:
   G.4.1.5
                                                                                              186 for Residential Mortgage Assets
                                                                                                                                         412 for Commercial Mortgage Assets
                                          (ii) Loan size:
   G.4.1.6
                                    (ii) Interest rate risk - cover pool:
                                                                                                   149 for Mortgage Assets
   G.4.1.7
                                   (ii) Currency risk - cover pool:
                                                                                                            111
   G.4.1.8
                                                                                                             163
                                  (ii)
                                         Interest rate risk - covered bond:
   G.4.1.9
                                  (ii) Currency risk - covered bond:
                                                                                                             137
                (Please refer to "Tab D. HTT Harmonised Glossary" for hedging strategy)
  G.4.1.10
                                                                                                 17 for Harmonised Glossary
  G.4.1.11
                              (iii) Maturity structure of cover assets:
  G.4.1.12
                              (iii) Maturity structure of covered bonds:
  G.4.1.13
                             Percentage of loans more than ninety days past due:
                                                                                                   179 for Mortgage Assets
  OG.4.1.1
  OG.4.1.2
  OG.4.1.3
  OG.4.1.4
  OG.4.1.5
  OG.4.1.6
  OG.4.1.7
  OG.4.1.8
  OG.4.1.9
  OG.4.1.10
                5. References to Capital Requirements Regulation (CRR)
   G.5.1.1
                          Exposure to credit institute credit quality step 1 & 2
                                                                                                      [For completion]
```

OG.5.1.1



OG.5.1.2 OG.5.1.3 OG.5.1.4 OG.5.1.5 OG.5.1.6

# 6. Other relevant information

	o. Other relevant information
	1. Optional information e.g. Rating triggers
OG.6.1.1	NPV Test (passed/failed)
OG.6.1.2	Interest Covereage Test (passe/failed)
OG.6.1.3	Cash Manager
OG.6.1.4	Account Bank
OG.6.1.5	Stand-by Account Bank
OG.6.1.6	Servicer
OG.6.1.7	Interest Rate Swap Provider
OG.6.1.8	Covered Bond Swap Provider
OG.6.1.9	Paying Agent
OG.6.1.10	Other optional/relevant information
OG.6.1.11	Other optional/relevant information
OG.6.1.12	Other optional/relevant information
OG.6.1.13	Other optional/relevant information
OG.6.1.14	Other optional/relevant information
OG.6.1.15	Other optional/relevant information
OG.6.1.16	Other optional/relevant information
OG.6.1.17	Other optional/relevant information
OG.6.1.18	Other optional/relevant information
OG.6.1.19	Other optional/relevant information
OG.6.1.20	Other optional/relevant information
OG.6.1.21	Other optional/relevant information
OG.6.1.22	Other optional/relevant information
OG.6.1.23	Other optional/relevant information
OG.6.1.24	Other optional/relevant information
OG.6.1.25	Other optional/relevant information
OG.6.1.26	Other optional/relevant information
OG.6.1.27	Other optional/relevant information
OG.6.1.28	Other optional/relevant information
OG.6.1.29	Other optional/relevant information
OG.6.1.30	Other optional/relevant information
OG.6.1.31	Other optional/relevant information
OG.6.1.32	Other optional/relevant information
OG.6.1.33	Other optional/relevant information
OG.6.1.34	Other optional/relevant information
OG.6.1.35	Other optional/relevant information
OG.6.1.36	Other optional/relevant information
OG.6.1.37	Other optional/relevant information
OG.6.1.38	Other optional/relevant information
OG.6.1.39	Other optional/relevant information
OG.6.1.40	Other optional/relevant information
OG.6.1.41	Other optional/relevant information
OG.6.1.42	Other optional/relevant information
OG.6.1.43	Other optional/relevant information
OG.6.1.44	Other optional/relevant information
OG.6.1.45	Other optional/relevant information
0 0.0.2.43	Saler optional, relevant information



# **B1.** Harmonised Transparency Template - Mortgage Assets

HTT 2021



Reporting in Domestic Currency

CONTENT OF TAB B1

7. Mortgage Assets

J.A Residential Cover Pool
7.B Commercial Cover Pool

Field	7 Martines Acres				
Number	7. Mortgage Assets				
	1. Property Type Information	Nominal (mn)		% Total Mortgages	
M.7.1.1	Residential	288.138,9		69,2%	
M.7.1.2	Commercial	128.075,2		30,7%	
M.7.1.3	Other	421,0		0,1%	
M.7.1.4	Total	416.635,1		100,0%	
OM.7.1.1	Owner-occupied homes	215.630,0		51,8%	
OM.7.1.2	Holiday houses	11.247,0		2,7%	
OM.7.1.3	Subsidised Housing	7.552,9		1,8%	
OM.7.1.4	Cooperative Housing	7.686,6		1,8%	
OM.7.1.5	Private rental	53.709,0		12,9%	
OM.7.1.6	Manufacturing and Manual Industries	7.734,4		1,9%	
OM.7.1.7	Office and Business	73.304,0		17,6%	
DM.7.1.8	Agricultur	31.839,0		7,6%	
OM.7.1.9	Social and cultural purpose	7.511,2		1,8%	
M.7.1.10	Other	421,0		0,1%	
OM.7.1.11	o/w [If relevant, please specify]	421,0		0,0%	
/IVI. / . 1.11	2. General Information	Residential Loans	Commercial Loans	Total Mortgages	
M.7.2.1	Number of mortgage loans	193249	16525	209774	
M.7.2.1 OM.7.2.1	Optional information eg, Number of borrowers	193249	10323	2097/4	
OM.7.2.2 OM.7.2.3	Optional information eg, Number of guarantors				
OM.7.2.4					
OM.7.2.5					
OM.7.2.6					
	3. Concentration Risks	% Residential Loans	% Commercial Loans	% Total Mortgages	
M.7.3.1	10 largest exposures	1,5%	5,8%	1,8%	
OM.7.3.1					
OM.7.3.2					
OM.7.3.3					
OM.7.3.4					
OM.7.3.5					
OM.7.3.6					
	4. Breakdown by Geography	% Residential Loans	% Commercial Loans	% Total Mortgages	
M.7.4.1	European Union	<u>99,5%</u>	<u>96,8%</u>	<u>98,6%</u>	
M.7.4.2	Austria				
M.7.4.3	Belgium				
M.7.4.4	Bulgaria				
M.7.4.5	Croatia				
M.7.4.6	Cyprus				
M.7.4.7	Czechia				
M.7.4.8	Denmark	98,6%	88,4%	95,5%	
M.7.4.9	Estonia				
M.7.4.10	Finland				
M.7.4.11	Finland				
M.7.4.11 M.7.4.12	Finland France				
M.7.4.11 M.7.4.12 M.7.4.13	Finland France Germany				
M.7.4.11 M.7.4.12 M.7.4.13 M.7.4.14	Finland France Germany Greece Netherlands				
M.7.4.11 M.7.4.12 M.7.4.13 M.7.4.14 M.7.4.15	Finland France Germany Greece Netherlands Hungary				
M.7.4.11 M.7.4.12 M.7.4.13 M.7.4.14 M.7.4.15 M.7.4.16	Finland France Germany Grece Netherlands Hungary Ireland				
M.7.4.11 M.7.4.12 M.7.4.13 M.7.4.14 M.7.4.15 M.7.4.16 M.7.4.17	Finland France Germany Grecce Netherlands Hungary Ireland Italy				
M.7.4.11 M.7.4.12 M.7.4.13 M.7.4.14 M.7.4.15 M.7.4.16 M.7.4.17 M.7.4.17	Finland France Germany Greece Netherlands Hungary Ireland Italy Latvia				
M.7.4.10 M.7.4.11 M.7.4.12 M.7.4.13 M.7.4.14 M.7.4.15 M.7.4.16 M.7.4.17 M.7.4.18 M.7.4.19 M.7.4.20	Finland France Germany Grecce Netherlands Hungary Ireland Italy				



	147434	A distance of the control of the con			
	M.7.4.21	Malta			
	M.7.4.22	Poland			
	M.7.4.23	Portugal			
	M.7.4.24	Romania			
	M.7.4.25	Slovakia			
	M.7.4.26	Slovenia			
	M.7.4.27	Spain		0.04	
	M.7.4.28	Sweden	0,9%	8,3%	3,2%
	M.7.4.29	European Economic Area (not member of EU)	<u>0,5%</u>	<u>3,2%</u>	1,4%
	M.7.4.30	Iceland			
	M.7.4.31	Liechtenstein			
	M.7.4.32	Norway	0,5%	3,2%	1,4%
	M.7.4.33	<u>Other</u>	0,0%	<u>0,0%</u>	0,0%
	M.7.4.34	Switzerland			
	M.7.4.35	United Kingdom			
	M.7.4.36	Australia			
	M.7.4.37	Brazil			
	M.7.4.38	Canada			
	M.7.4.39	Japan			
	M.7.4.40	Korea			
	M.7.4.41	New Zealand			
	M.7.4.42	Singapore			
	M.7.4.43	US			
	M.7.4.44	Other			
	OM.7.4.1	o/w [If relevant, please specify]			
	OM.7.4.2	o/w [If relevant, please specify]			
	OM.7.4.3	o/w [If relevant, please specify]			
	OM.7.4.4	o/w [If relevant, please specify]			
	OM.7.4.5	o/w [If relevant, please specify]			
	OM.7.4.6	o/w [If relevant, please specify]			
	OM.7.4.7	o/w [If relevant, please specify]			
	OM.7.4.8	o/w [If relevant, please specify]			
	OM.7.4.9	o/w [If relevant, please specify]			
	OM.7.4.10	o/w [If relevant, please specify]			
Ì		5. Breakdown by regions of main country of origin	% Residential Loans	% Commercial Loans	% Total Mortgages
	M.7.5.1	Greater Copenhagen area (Region Hovedstaden)	50,8%	40,2%	47,8%
	M.7.5.2	Remaining Zealand & Bornholm (Region Sjælland)	12,5%	13,6%	12,8%

	5. Breakdown by regions of main country of origin	% Residential Loans	% Commercial Loans	% Total Mortgages
M.7.5.1	Greater Copenhagen area (Region Hovedstaden)	50,8%	40,2%	47,8%
M.7.5.2	Remaining Zealand & Bornholm (Region Sjælland)	12,5%	13,6%	12,8%
M.7.5.3	Northern Jutland (Region Nordjylland)	4,7%	5,9%	5,1%
M.7.5.4	Eastern Jutland (Region Midtjylland)	17,4%	15,8%	17,0%
M.7.5.5	Southern Jutland & Funen (Region Syddanmark)	14,5%	24,5%	17,4%
M 7 E 6				

M.7.5.6 M.7.5.7 M.7.5.8 M.7.5.9 M.7.5.10 M.7.5.11 M.7.5.12 M.7.5.13 M.7.5.14 M.7.5.15 M.7.5.16 M.7.5.17 M.7.5.18 M.7.5.19 M.7.5.20 M.7.5.21 M.7.5.22 M.7.5.23 M.7.5.24 M.7.5.25 M.7.5.26 M.7.5.27 M.7.5.28 M.7.5.29

M.7.5.30 M.7.5.31



M.7.5.32					
M.7.5.33					
M.7.5.34					
M.7.5.35					
M.7.5.36					
M.7.5.37					
M.7.5.38					
M.7.5.39					
M.7.5.40					
M.7.5.41					
M.7.5.42					
M.7.5.43					
M.7.5.44					
M.7.5.45					
M.7.5.46					
M.7.5.47					
M.7.5.48					
M.7.5.49					
M.7.5.50					
	6. Breakdown by Interest Rate	% Residential Loans	% Commercial Loans	% Total Mortgages	
M.7.6.1	Fixed rate	0,0%	0,1%	0,0%	
M.7.6.2	Floating rate	100,0%	99,9%	100,0%	
M.7.6.3	Other	0,0%	0,0%	0,0%	
OM.7.6.1					
OM.7.6.2					
OM.7.6.3					
OM.7.6.4 OM.7.6.5					
OM.7.6.6	7 Browledown by Donovenout Time	% Residential Loans	% Commercial Loans	9/ Total Markenses	
M.7.7.1	7. Breakdown by Repayment Type	% Residential Loans 64,6%	% Commercial Loans 55,1%	% Total Mortgages 61,7%	
M.7.7.2	Bullet / interest only Amortising	35,4%	44,9%	38,3%	
M.7.7.3	Other	33,470	44,570	30,370	
OM.7.7.1	Other				
OM.7.7.2					
OM.7.7.3					
OM 7.7.4					
OM.7.7.4					
OM.7.7.5					
OM.7.7.5	8 Loan Seasonina	% Residential Loans	% Commercial Loans	% Total Montgages	
OM.7.7.5 OM.7.7.6	8. Loan Seasoning	% Residential Loans	% Commercial Loans	% Total Mortgages	
OM.7.7.5 OM.7.7.6 M.7.8.1	Up to 12months	9,4%	9,7%	9,5%	
OM.7.7.5 OM.7.7.6 M.7.8.1 M.7.8.2	Up to 12months ≥ 12 - ≤ 24 months	9,4% 5,2%	9,7% 4,8%	9,5% 5,1%	
OM.7.7.5 OM.7.7.6 M.7.8.1 M.7.8.2 M.7.8.3	Up to 12months ≥ 12 - ≤ 24 months ≥ 24 - ≤ 36 months	9,4% 5,2% 6,7%	9,7% 4,8% 5,8%	9,5% 5,1% 6,4%	
OM.7.7.5 OM.7.7.6 M.7.8.1 M.7.8.2 M.7.8.3 M.7.8.4	Up to 12months ≥ 12 - ≤ 24 months ≥ 24 - ≤ 36 months ≥ 36 - ≤ 60 months	9,4% 5,2% 6,7% 8,4%	9,7% 4,8% 5,8% 9,3%	9,5% 5,1% 6,4% 8,7%	
OM.7.7.5 OM.7.7.6 M.7.8.1 M.7.8.2 M.7.8.3 M.7.8.4 M.7.8.5	Up to 12months ≥ 12 - ≤ 24 months ≥ 24 - ≤ 36 months	9,4% 5,2% 6,7%	9,7% 4,8% 5,8%	9,5% 5,1% 6,4%	
OM.7.7.5 OM.7.7.6 M.7.8.1 M.7.8.2 M.7.8.3 M.7.8.4 M.7.8.5 OM.7.8.1	Up to 12months ≥ 12 - ≤ 24 months ≥ 24 - ≤ 36 months ≥ 36 - ≤ 60 months	9,4% 5,2% 6,7% 8,4%	9,7% 4,8% 5,8% 9,3%	9,5% 5,1% 6,4% 8,7%	
OM.7.7.5 OM.7.7.6 M.7.8.1 M.7.8.2 M.7.8.3 M.7.8.4 M.7.8.5 OM.7.8.1 OM.7.8.1	Up to 12months ≥ 12 - ≤ 24 months ≥ 24 - ≤ 36 months ≥ 36 - ≤ 60 months	9,4% 5,2% 6,7% 8,4%	9,7% 4,8% 5,8% 9,3%	9,5% 5,1% 6,4% 8,7%	
OM.7.7.5 OM.7.7.6 M.7.8.1 M.7.8.2 M.7.8.3 M.7.8.4 M.7.8.5 OM.7.8.1 OM.7.8.2 OM.7.8.3	Up to 12months ≥ 12 - ≤ 24 months ≥ 24 - ≤ 36 months ≥ 36 - ≤ 60 months	9,4% 5,2% 6,7% 8,4%	9,7% 4,8% 5,8% 9,3%	9,5% 5,1% 6,4% 8,7%	
OM.7.7.5 OM.7.7.6 M.7.8.1 M.7.8.2 M.7.8.3 M.7.8.4 M.7.8.5 OM.7.8.1 OM.7.8.2 OM.7.8.3	Up to 12months ≥ 12 - ≤ 24 months ≥ 24 - ≤ 36 months ≥ 36 - ≤ 60 months ≥ 60 months	9,4% 5,2% 6,7% 8,4%	9,7% 4,8% 5,8% 9,3% 70,3%	9,5% 5,1% 6,4% 8,7% 70,2%	
OM.7.7.5 OM.7.7.6 M.7.8.1 M.7.8.2 M.7.8.3 M.7.8.4 M.7.8.5 OM.7.8.1 OM.7.8.1 OM.7.8.3	Up to 12months ≥ 12 - ≤ 24 months ≥ 24 - ≤ 36 months ≥ 36 - ≤ 60 months	9.4% 5.2% 6,7% 8.4% 70,2%	9,7% 4,8% 5,8% 9,3%	9,5% 5,1% 6,4% 8,7%	
OM.7.7.5 OM.7.7.6 M.7.8.1 M.7.8.2 M.7.8.3 M.7.8.4	Up to 12months ≥ 12 - 5 24 months ≥ 24 - 536 months ≥ 36 - 5 60 months ≥ 60 months  > 60 months	9.4% 5.2% 6.7% 8.4% 70.2% <b>% Residential Loans</b>	9,7% 4,8% 5,8% 9,3% 70,3% <b>*Commercial Loans</b>	9,5% 5,1% 6,4% 8,7% 70,2% **Total Mortgages	
OM.7.7.5 OM.7.7.6 M.7.8.1 M.7.8.2 M.7.8.3 M.7.8.4 M.7.8.5 OM.7.8.1 OM.7.8.2 OM.7.8.3 OM.7.8.4 M.7.8.4	Up to 12months ≥ 12 - 5 24 months ≥ 24 - 536 months ≥ 36 - 5 60 months ≥ 60 months  > 60 months	9.4% 5.2% 6.7% 8.4% 70.2% <b>% Residential Loans</b>	9,7% 4,8% 5,8% 9,3% 70,3% <b>*Commercial Loans</b>	9,5% 5,1% 6,4% 8,7% 70,2% **Total Mortgages	
OM.7.7.5 OM.7.7.6 M.7.8.1 M.7.8.3 M.7.8.3 M.7.8.4 M.7.8.5 OM.7.8.1 OM.7.8.2 OM.7.8.3 OM.7.8.4 M.7.9.1	Up to 12months ≥ 12 - 5 24 months ≥ 24 - 536 months ≥ 36 - 5 60 months ≥ 60 months  > 60 months	9.4% 5.2% 6.7% 8.4% 70.2% <b>% Residential Loans</b>	9,7% 4,8% 5,8% 9,3% 70,3% <b>*Commercial Loans</b>	9,5% 5,1% 6,4% 8,7% 70,2% **Total Mortgages	
OM.7.7.5 OM.7.7.6 M.7.8.1 M.7.8.2 M.7.8.3 M.7.8.4 M.7.8.5 OM.7.8.1 OM.7.8.2 OM.7.8.3 OM.7.8.4 M.7.9.1 OM.7.9.1 OM.7.9.1 OM.7.9.3	Up to 12months ≥ 12 - 5 24 months ≥ 24 - 536 months ≥ 36 - 5 60 months ≥ 60 months  > 60 months	9.4% 5.2% 6.7% 8.4% 70.2% <b>% Residential Loans</b>	9,7% 4,8% 5,8% 9,3% 70,3% <b>*Commercial Loans</b>	9,5% 5,1% 6,4% 8,7% 70,2% **Total Mortgages	
OM.7.7.5 OM.7.7.6 M.7.8.1 M.7.8.2 M.7.8.3 M.7.8.4 M.7.8.5 OM.7.8.1 OM.7.8.2 OM.7.8.3 OM.7.8.4 M.7.9.1 OM.7.9.1 OM.7.9.1 OM.7.9.3	Up to 12months ≥ 12 - ≤ 24 months ≥ 24 - ≤ 36 months ≥ 36 - ≤ 60 months ≥ 60 months  → 60 months  9. Non-Performing Loans (NPLs)  % NPLs	9.4% 5.2% 6.7% 8.4% 70.2% <b>% Residential Loans</b>	9,7% 4,8% 5,8% 9,3% 70,3% <b>*Commercial Loans</b>	9,5% 5,1% 6,4% 8,7% 70,2% **Total Mortgages	
OM.7.7.5 OM.7.7.6 M.7.8.1 M.7.8.2 M.7.8.3 M.7.8.4 M.7.8.5 OM.7.8.1 OM.7.8.2 OM.7.8.3 OM.7.8.4 M.7.9.1 OM.7.9.1 OM.7.9.1 OM.7.9.3	Up to 12months ≥ 12 - 5 24 months ≥ 24 - 5 36 months ≥ 36 - 5 60 months ≥ 60 months   9. Non-Performing Loans (NPLs)   NPLs  7.A Residential Cover Pool	9.4% 5.2% 6.7% 8.4% 70.2% <b>% Residential Loans</b> 0.2%	9,7% 4,8% 5,8% 9,3% 70,3% <b>% Commercial Loans</b> 0,4%	9,5% 5,1% 6,4% 8,7% 70,2%  **Total Mortgages 0,3%	% No. of Loans
OM.7.7.5 OM.7.7.6 M.7.8.1 M.7.8.2 M.7.8.3 M.7.8.4 M.7.8.5 OM.7.8.1 OM.7.8.2 OM.7.8.3 OM.7.8.2 OM.7.8.3 OM.7.8.3 OM.7.8.3 OM.7.8.3 OM.7.8.4	Up to 12months  ≥ 12 - 5 24 months  ≥ 24 - 536 months  ≥ 36 - ≤ 60 months  ≥ 60 months   9. Non-Performing Loans (NPLs)  % NPLs  7.A Residential Cover Pool  10. Loan Size Information	9.4% 5.2% 6.7% 8.4% 70.2% <b>% Residential Loans</b> 0.2%	9,7% 4,8% 5,8% 9,3% 70,3% <b>*Commercial Loans</b>	9,5% 5,1% 6,4% 8,7% 70,2% **Total Mortgages	% No. of Loans
OM.7.7.5 OM.7.7.6 M.7.8.1 M.7.8.2 M.7.8.3 M.7.8.4 M.7.8.5 OM.7.8.1 OM.7.8.2 OM.7.8.3 OM.7.8.2 OM.7.8.3 OM.7.8.3 OM.7.8.3 OM.7.8.3 OM.7.8.4	Up to 12months ≥ 12 - 5 24 months ≥ 24 - 5 36 months ≥ 36 - 5 60 months ≥ 60 months   9. Non-Performing Loans (NPLs)   NPLs  7.A Residential Cover Pool	9.4% 5.2% 6.7% 8.4% 70.2% <b>% Residential Loans</b> 0.2%	9,7% 4,8% 5,8% 9,3% 70,3% <b>% Commercial Loans</b> 0,4%	9,5% 5,1% 6,4% 8,7% 70,2%  **Total Mortgages 0,3%	% No. of Loans
OM.7.7.5 OM.7.7.6 M.7.8.1 M.7.8.2 M.7.8.3 M.7.8.4 M.7.8.5 OM.7.8.1 OM.7.8.2 OM.7.8.3 OM.7.8.1 OM.7.8.3 OM.7.8.3 OM.7.8.3 OM.7.8.3 OM.7.9.1 OM.7.9.1 OM.7.9.1 OM.7.9.1 OM.7.9.2 OM.7.9.3 OM.7.9.4	Up to 12months ≥ 12 - 5 24 months ≥ 24 - 5 36 months ≥ 36 - 5 60 months ≥ 60 months  MNPLS  7.A Residential Cover Pool 10. Loan Size Information Average loan size (000s)	9.4% 5.2% 6.7% 8.4% 70.2% <b>% Residential Loans</b> 0.2%	9,7% 4,8% 5,8% 9,3% 70,3% <b>% Commercial Loans</b> 0,4%	9,5% 5,1% 6,4% 8,7% 70,2%  **Total Mortgages 0,3%	% No. of Loans
OM.7.7.5 OM.7.7.6 M.7.8.1 M.7.8.2 M.7.8.3 M.7.8.3 M.7.8.4 M.7.8.5 OM.7.8.1 OM.7.8.2 OM.7.8.3 OM.7.8.3 OM.7.8.4 M.7.9.1 OM.7.9.1 OM.7.9.1 OM.7.9.1 OM.7.9.1 OM.7.9.3 OM.7.9.4	Up to 12months  ≥ 12 - ≤ 24 months  ≥ 24 - ≤ 36 months  ≥ 36 - ≤ 60 months  ≥ 60 months    9. Non-Performing Loans (NPLs)  % NPLs  7.A Residential Cover Pool  10. Loan Size Information  Average loan size (000s)  By buckets (mn):	9.4% 5.2% 6.7% 8.4% 70.2%  **Residential Loans 0.2%  Nominal 1.491,0	9,7% 4,8% 5,8% 9,3% 70,3%  **Commercial Loans 0,4%  Number of Loans	9,5% 5,1% 6,4% 8,7% 70,2%  **Total Mortgages 0,3%  **Residential Loans	
OM.7.7.5 OM.7.7.6  M.7.8.1 M.7.8.2 M.7.8.3 M.7.8.4 M.7.8.5 OM.7.8.1 OM.7.8.2 OM.7.8.1 OM.7.8.2 OM.7.8.3 OM.7.8.4  M.7.9.1 OM.7.9.1 OM.7.9.1 OM.7.9.2 OM.7.9.3 OM.7.9.4  M.7.9.1 OM.7.9.3 OM.7.9.4	Up to 12months ≥ 12 - 5 24 months ≥ 24 - 5 36 months ≥ 36 - 5 60 months ≥ 60 months  → 60 months  9. Non-Performing Loans (NPLs) % NPLs  7.A Residential Cover Pool 10. Loan Size Information Average loan size (000s)  By buckets (mn): DKK 0 - 2m	9.4% 5.2% 6,7% 8.4% 70.2%  **Residential Loans 0.2%  Nominal 1.491,0	9,7% 4,8% 5,5% 9,3% 70,3%  **Commercial Loans 0,4%  Number of Loans	9,5% 5,1% 6,4% 8,7% 70,2%  **Total Mortgages 0,3%  **Residential Loans	82,2%
OM.7.7.5 OM.7.7.6  M.7.8.1 M.7.8.2 M.7.8.3 M.7.8.4 M.7.8.5 OM.7.8.1 OM.7.8.2 OM.7.8.1 OM.7.8.2 OM.7.9.1 OM.7.9.1 OM.7.9.2 OM.7.9.3 OM.7.9.4  M.7.9.1 M.7.9.1 M.7.9.1 M.7.9.2 OM.7.9.3 OM.7.9.3 OM.7.9.4	Up to 12months ≥ 12 - 5 24 months ≥ 24 - 5 36 months ≥ 36 - 5 60 months ≥ 60 months  → 60 months   9. Non-Performing Loans (NPLs)  **NPLs  **NPLs  7.A Residential Cover Pool 10. Loan Size Information Average loan size (000s)  By buckets (mn): DKK 0 - 2 m DKK 2 - 5 m	9,4% 5,2% 6,7% 8,4% 70,2%  **Residential Loans 0,2%  Nominal 1,491,0  137,416,0 84,756,1	9,7% 4,8% 5,5,8% 9,3% 70,3%  **Commercial Loans 0,4%  Number of Loans  158.768 30.077	9,5% 5,1% 6,4% 8,7% 70,2%  **Total Mortgages 0,3%  **Residential Loans  47,7% 29,4%	82,2% 15,6%
OM.7.7.5 OM.7.7.6  M.7.8.1 M.7.8.2 M.7.8.3 M.7.8.4 M.7.8.5 OM.7.8.1 OM.7.8.3 OM.7.8.1 OM.7.8.3 OM.7.8.4  M.7.9.1 OM.7.9.1 OM.7.9.1 OM.7.9.2 OM.7.9.3 OM.7.9.4  M.7A.10.1	Up to 12months  ≥ 12 - ≤ 24 months  ≥ 24 - ≤ 36 months  ≥ 36 - ≤ 60 months  ≥ 60 months    **Provided Toward **Provided Toward **Provided Toward Tow	9.4% 5.2% 6,7% 8,4% 70,2%  **Residential Loans 0,2%  Nominal 1.491,0  137.416,0 84.756,1 30.844,3	9,7% 4,8% 5,5,8% 9,3% 70,3%  **Commercial Loans 0,4%  Number of Loans  158.768 30.077 3.828	9,5% 5,1% 6,4% 8,7% 70,2%  **Total Mortgages 0,3%  **Residential Loans  47,7% 29,4% 10,7%	82,2% 15,6% 2,0%
OM.7.7.5 OM.7.7.6  M.7.8.1 M.7.8.2 M.7.8.3 M.7.8.4 M.7.8.5 OM.7.8.1 OM.7.8.2 OM.7.8.1 OM.7.8.1 OM.7.9.1 OM.7.9.1 OM.7.9.3	Up to 12months ≥ 12 - 5 24 months ≥ 24 - 5 36 months ≥ 36 - 5 60 months ≥ 60 months  → 60 months   9. Non-Performing Loans (NPLs)  **NPLs  **NPLs  7.A Residential Cover Pool 10. Loan Size Information Average loan size (000s)  By buckets (mn): DKK 0 - 2 m DKK 2 - 5 m	9,4% 5,2% 6,7% 8,4% 70,2%  **Residential Loans 0,2%  Nominal 1,491,0  137,416,0 84,756,1	9,7% 4,8% 5,5,8% 9,3% 70,3%  **Commercial Loans 0,4%  Number of Loans  158.768 30.077	9,5% 5,1% 6,4% 8,7% 70,2%  **Total Mortgages 0,3%  **Residential Loans  47,7% 29,4%	82,2% 15,6%



M.7A.10.8					
M.7A.10.9					
M.7A.10.10					
M.7A.10.11					
M.7A.10.12					
M.7A.10.13					
M.7A.10.14					
M.7A.10.15					
M.7A.10.16					
M.7A.10.17					
M.7A.10.18					
M.7A.10.19					
M.7A.10.20					
M.7A.10.21					
M.7A.10.22					
M.7A.10.23					
M.7A.10.24					
M.7A.10.25					
M.7A.10.26	Total	288.138,2	193.249	100,0%	100,0%
	11. Loan to Value (LTV) Information - UNINDEXED	Nominal	Number of Loans	% Residential Loans	% No. of Loans
M.7A.11.1	Weighted Average LTV (%)	ND1	ND1	70 Hesiachtai Edans	76 HOT OF EGUINS
WI./A.11.1	Weighted Average LTV (70)	NDI	NDI		
	By LTV buckets (mn):				
M.7A.11.2	>0 - <=40 %	ND1	ND1		
M.7A.11.3	>40 - <=50 %	ND1	ND1		
M.7A.11.4	>50 - <=60 %	ND1	ND1		
M.7A.11.5	>60 - <=70 %	ND1	ND1		
M.7A.11.6	>70 - <=80 %	ND1	ND1		
M.7A.11.7	>80 - <=90 %	ND1	ND1		
M.7A.11.8	>90 - <=100 %	ND1	ND1		
M.7A.11.9	>100%	ND1	ND1		
M.7A.11.10	Total	0,0	0	0,0%	0,0%
OM.7A.11.1	o/w >100 - <=110 %	0,0	· ·	0,070	0,070
OM.7A.11.2	o/w >110 - <=120 %				
OM.7A.11.3	o/w >120 - <=130 %				
OM.7A.11.4	o/w >130 - <=140 %				
OM.7A.11.5	o/w >140 - <=150 %				
OM.7A.11.6	o/w >150 %				
OM.7A.11.7					
OM.7A.11.8					
OM.7A.11.9					
OIVI.7A.11.9	and the second of the second			** II III	****
	12. Loan to Value (LTV) Information - INDEXED	Nominal	Number of Loans	% Residential Loans	% No. of Loans
M.7A.12.1	Weighted Average LTV (%)	53,0%			
	By LTV buckets (mn):				
M.7A.12.2	>0 - <=40 %	219 260 2		75 99/	
		218.269,3		75,8%	
M.7A.12.3	>40 - <=50 %	33.779,1		11,7%	
M.7A.12.4	>50 - <=60 %	21.029,1		7,3%	
M.7A.12.5	>60 - <=70 %	9.542,6		3,3%	
M.7A.12.6	>70 - <=80 %	3.108,8		1,1%	
M.7A.12.7	>80 - <=90 %	941,2		0,3%	
M.7A.12.8	>90 - <=100 %	591,8		0,2%	
M.7A.12.9	>100%	876,9		0,3%	
M.7A.12.10	Total	288.138,7	0	100,0%	0,0%
		200.130,7	Ü		0,070
OM.7A.12.1	o/w >100 - <=110 %			0,0%	
OM.7A.12.2	o/w >110 - <=120 %			0,0%	
OM.7A.12.3	o/w >120 - <=130 %			0,0%	
OM.7A.12.4	o/w >130 - <=140 %			0,0%	
	0/w>130 -<-140 %				
OM.7A.12.5				0,0%	
OM.7A.12.6	o/w >150 %			0,0%	
OM.7A.12.7					
OM.7A.12.8					
OM.7A.12.9					
	13. Breakdown by type	% Residential Loans			
M.7A.13.1	Owner occupied	92,0%			
M.7A.13.2	Second home/Holiday houses	4,8%			
WII.7711.151.L	Second none, nonday nodses				



M.7A.13.3	Buy-to-let/Non-owner occupied				
M.7A.13.4	Subsidised housing				
M.7A.13.5	Agricultural	3,2%			
M.7A.13.6	Other	100,0%			
OM.7A.13.1	o/w Private rental	100,070			
OM.7A.13.1 OM.7A.13.2	o/w Multi-family housing				
OM.7A.13.2 OM.7A.13.3	o/w Buildings under construction				
OM.7A.13.4	o/w Buildings land				
OM.7A.13.5	o/w [If relevant, please specify]				
OM.7A.13.6	o/w [If relevant, please specify]				
OM.7A.13.7	o/w [If relevant, please specify]				
OM.7A.13.8	o/w [If relevant, please specify]				
OM.7A.13.9	o/w [If relevant, please specify]				
OM.7A.13.10	o/w [If relevant, please specify]				
	14. Loan by Ranking	% Residential Loans			
M.7A.14.1	1st lien / No prior ranks	100,0%			
M.7A.14.2	Guaranteed				
M.7A.14.3	Other				
OM.7A.14.1					
OM.7A.14.2					
OM.7A.14.2					
OM.7A.14.3					
OM.7A.14.4 OM.7A.14.5					
OM.7A.14.5 OM.7A.14.6					
OIVI./A.14.0	15. EPC Information of the financed RRE - optional	Nominal (mn)	Number of dwellings	% Residential Loans	% No. of Dwellings
M.7A.15.1	A	22677	4861	7,9%	3,2%
M.7A.15.2	В	8682	3741	3,0%	2,4%
M.7A.15.3	C	36161	16157	12,5%	10,5%
M.7A.15.4	D	33118	15431	11,5%	10,0%
M.7A.15.5	E	11792	5682	4,1%	3,7%
M.7A.15.6	F	4876	2438	1,7%	1,6%
M.7A.15.7	G	2128	1170	0,7%	0,8%
M.7A.15.8				0,0%	0,0%
M.7A.15.9	Estimated A	9186	1918	3,2%	1,2%
M.7A.15.10	Estimated B	5613	2538	1,9%	1,7%
M.7A.15.11	Estimated C	23780	15704	8,3%	10,2%
M.7A.15.12	Estimated D	43917	28223	15,2%	18,4%
M.7A.15.13	Estimated E	38191	22285	13,3%	14,5%
	Estimated F	10262	8719	3,6%	5,7%
M 7A 15 14					
M.7A.15.14					
M.7A.15.15	Estimated G	4814	6397	1,7%	4,2%
M.7A.15.15 M.7A.15.16				1,7% 0,0%	4,2% 0,0%
M.7A.15.15 M.7A.15.16 M.7A.15.17	Estimated G	4814	6397	1,7% 0,0% 0,0%	4,2% 0,0% 0,0%
M.7A.15.15 M.7A.15.16 M.7A.15.17 M.7A.15.18	Estimated G no data	4814 32942	6397 18459	1,7% 0,0% 0,0% 11,4%	4,2% 0,0% 0,0% 12,0%
M.7A.15.15 M.7A.15.16 M.7A.15.17 M.7A.15.18 M.7A.15.19	Estimated G	4814	6397	1,7% 0,0% 0,0%	4,2% 0,0% 0,0%
M.7A.15.15 M.7A.15.16 M.7A.15.17 M.7A.15.18 M.7A.15.19 OM.7A.15.1	Estimated G no data	4814 32942	6397 18459	1,7% 0,0% 0,0% 11,4%	4,2% 0,0% 0,0% 12,0%
M.7A.15.15 M.7A.15.16 M.7A.15.17 M.7A.15.18 M.7A.15.19 OM.7A.15.1 OM.7A.15.2	Estimated G no data	4814 32942	6397 18459	1,7% 0,0% 0,0% 11,4%	4,2% 0,0% 0,0% 12,0%
M.7A.15.15 M.7A.15.16 M.7A.15.17 M.7A.15.18 M.7A.15.19 OM.7A.15.1	Estimated G no data Total	4814 32942 288139	6397 18459 153723	1,7% 0,0% 0,0% 11,4% 100,0%	4,2% 0,0% 0,0% 12,0% 100,0%
M.7A.15.15 M.7A.15.16 M.7A.15.17 M.7A.15.18 M.7A.15.19 OM.7A.15.1 OM.7A.15.2 OM.7A.15.3	Estimated G  no data Total  16. Average energy use intensity (kWh/m2) - optional	4814 32942 288139 <b>Nominal (mn)</b>	6397 18459 153723 Number of dwellings	1,7% 0,0% 0,0% 11,4% 100,0% <b>% Residential Loans</b>	4,2% 0,0% 0,0% 12,0% 100,0% **No. of Dwellings
M.7A.15.15 M.7A.15.16 M.7A.15.17 M.7A.15.18 M.7A.15.19 OM.7A.15.1 OM.7A.15.2 OM.7A.15.3	Estimated G  no data Total  16. Average energy use intensity (kWh/m2) - optional  < 52,5 + 1650/area (A)	4814 32942 288139 <b>Nominal (mn)</b> 22677	6397 18459 153723 <b>Number of dwellings</b> 4861	1,7% 0,0% 0,0% 11,4% 100,0%	4,2% 0,0% 0,0% 12,0% 100,0%
M.7A.15.15 M.7A.15.16 M.7A.15.17 M.7A.15.18 M.7A.15.19 OM.7A.15.1 OM.7A.15.2 OM.7A.15.3 M.7A.16.1 M.7A.16.1	no data Total  16. Average energy use intensity (kWh/m2) - optional  < 52,5 + 1650/area (A)  < 70,0 + 2200/area (B)	4814 32942 288139  Nominal (mn) 22677 8682	6397 18459 153723 <b>Number of dwellings</b> 4861 3741	1,7% 0,0% 0,0% 11,4% 100,0% <b>% Residential Loans</b>	4,2% 0,0% 0,0% 12,0% 100,0% **No. of Dwellings
M.7A.15.15 M.7A.15.16 M.7A.15.17 M.7A.15.18 M.7A.15.19 OM.7A.15.1 OM.7A.15.2 OM.7A.15.3 M.7A.16.1 M.7A.16.2 M.7A.16.2	### Restinated G  no data Total  16. Average energy use intensity (kWh/m2) - optional   < 52,5 + 1650/area (A)   < 70,0 + 2200/area (B)   < 110 + 3200/area (C)	4814 32942 288139 <b>Nominal (mn)</b> 22677 8682 36161	6397 18459 153723 <b>Number of dwellings</b> 4861 3741 16157	1,7% 0,0% 0,0% 11,4% 100,0% <b>% Residential Loans</b>	4,2% 0,0% 0,0% 12,0% 100,0% **No. of Dwellings
M.7A.15.15 M.7A.15.16 M.7A.15.17 M.7A.15.18 M.7A.15.19 M.7A.15.1 OM.7A.15.1 OM.7A.15.2 OM.7A.15.3 M.7A.16.1 M.7A.16.2 M.7A.16.3 M.7A.16.3	### Restinated G  no data Total  16. Average energy use intensity [kWh/m2] - optional  < 52,5 + 1650/area (A)  < 70,0 + 2200/area (B)  < 110 + 3200/area (C)  < 150 + 4200/area (D)	4814  32942 288139  **Mominal (mn) 22677 8682 36161 33118	6397 18459 153723 <b>Number of dwellings</b> 4861 3741 16157 15431	1,7% 0,0% 0,0% 11,4% 100,0% <b>% Residential Loans</b>	4,2% 0,0% 0,0% 12,0% 100,0% **No. of Dwellings
M.7A.15.15 M.7A.15.16 M.7A.15.17 M.7A.15.18 M.7A.15.19 OM.7A.15.1 OM.7A.15.2 OM.7A.15.3 M.7A.16.1 M.7A.16.2 M.7A.16.3 M.7A.16.4 M.7A.16.4	In data Total  16. Average energy use intensity (kWh/m2) - optional  < 52,5 + 1650/area (A)  < 70,0 + 2200/area (B)  < 110 + 3200/area (C)  < 150 + 4200/area (D)  < 190 + 5200/area (E)	4814  32942 288139  Nominal (mn) 22677 8682 36161 33118 11792	6397 18459 153723 <b>Number of dwellings</b> 4861 3741 16157 15431 5682	1,7% 0,0% 0,0% 11,4% 100,0% <b>% Residential Loans</b>	4,2% 0,0% 0,0% 12,0% 100,0% **No. of Dwellings
M.7A.15.15 M.7A.15.16 M.7A.15.17 M.7A.15.18 M.7A.15.18 M.7A.15.1 OM.7A.15.1 OM.7A.15.2 OM.7A.15.3 M.7A.16.1 M.7A.16.2 M.7A.16.3 M.7A.16.3	### Restinated G  no data Total  16. Average energy use intensity [kWh/m2] - optional  < 52,5 + 1650/area (A)  < 70,0 + 2200/area (B)  < 110 + 3200/area (C)  < 150 + 4200/area (D)	4814  32942 288139  **Mominal (mn) 22677 8682 36161 33118	6397 18459 153723 <b>Number of dwellings</b> 4861 3741 16157 15431	1,7% 0,0% 0,0% 11,4% 100,0% <b>% Residential Loans</b>	4,2% 0,0% 0,0% 12,0% 100,0% **No. of Dwellings
M.7A.15.15 M.7A.15.16 M.7A.15.17 M.7A.15.18 M.7A.15.19 OM.7A.15.1 OM.7A.15.2 OM.7A.15.3 M.7A.16.1 M.7A.16.2 M.7A.16.3 M.7A.16.4 M.7A.16.4 M.7A.16.5	In data Total  16. Average energy use intensity (kWh/m2) - optional  < 52,5 + 1650/area (A)  < 70,0 + 2200/area (B)  < 110 + 3200/area (C)  < 150 + 4200/area (D)  < 190 + 5200/area (E)	4814  32942 288139  Nominal (mn) 22677 8682 36161 33118 11792	6397 18459 153723 <b>Number of dwellings</b> 4861 3741 16157 15431 5682	1,7% 0,0% 0,0% 11,4% 100,0% <b>% Residential Loans</b>	4,2% 0,0% 0,0% 12,0% 100,0% **No. of Dwellings
M.7A.15.15 M.7A.15.16 M.7A.15.17 M.7A.15.18 M.7A.15.19 OM.7A.15.1 OM.7A.15.1 OM.7A.15.3 M.7A.16.1 M.7A.16.2 M.7A.16.3 M.7A.16.3 M.7A.16.5 M.7A.16.5 M.7A.16.5 M.7A.16.5	### Indicate   February      16. Average energy use intensity   February	4814  32942 288139  Nominal (mn) 22677 8682 36161 33118 11792 4876	6397  18459 153723  Number of dwellings 4861 3741 16157 15431 5682 2438	1,7% 0,0% 0,0% 11,4% 100,0% <b>% Residential Loans</b>	4,2% 0,0% 0,0% 12,0% 100,0% **No. of Dwellings
M.7A.15.15 M.7A.15.16 M.7A.15.17 M.7A.15.18 M.7A.15.18 M.7A.15.19 OM.7A.15.1 OM.7A.15.2 OM.7A.15.3 M.7A.16.1 M.7A.16.2 M.7A.16.3 M.7A.16.5 M.7A.16.5 M.7A.16.5 M.7A.16.5 M.7A.16.7 M.7A.16.7 M.7A.16.7	no data Total  16. Average energy use intensity (kWh/m2) - optional  < \$2,5 + 1650/area (A)  < 70,0 + 2200/area (B)  < 110 + 3200/area (C)  < 150 + 4200/area (D)  < 190 + 5200/area (E)  < 240 + 6500/area (F)  > 240 + 6500/area (G)	4814  32942 288139  Nominal (mn)  22677 8682 36161 33118 11792 4876 2128	6397  18459 153723  Number of dwellings 4861 3741 16157 15431 5682 2438 1170	1,7% 0,0% 0,0% 11,4% 100,0% <b>% Residential Loans</b>	4,2% 0,0% 0,0% 12,0% 100,0% **No. of Dwellings
M.7A.15.15 M.7A.15.16 M.7A.15.17 M.7A.15.18 M.7A.15.19 OM.7A.15.1 OM.7A.15.1 OM.7A.15.3 M.7A.16.1 M.7A.16.2 M.7A.16.3 M.7A.16.5 M.7A.16.5 M.7A.16.6 M.7A.16.6 M.7A.16.6 M.7A.16.6 M.7A.16.6 M.7A.16.6 M.7A.16.6 M.7A.16.8	### Indicate Company C	4814  32942 288139  Nominal (mn) 22677 8682 36161 33118 11792 4876 2128	6397  18459 153723  Number of dwellings 4861 3741 16157 15431 5682 2438 1170	1,7% 0,0% 0,0% 11,4% 100,0% <b>% Residential Loans</b>	4,2% 0,0% 0,0% 12,0% 100,0% **No. of Dwellings
M.7A.15.15 M.7A.15.16 M.7A.15.17 M.7A.15.18 M.7A.15.19 OM.7A.15.1 OM.7A.15.2 OM.7A.15.3 M.7A.16.1 M.7A.16.3 M.7A.16.3 M.7A.16.6 M.7A.16.6 M.7A.16.6 M.7A.16.6 M.7A.16.6 M.7A.16.7 M.7A.16.9 M.7A.16.9 M.7A.16.9	no data Total  16. Average energy use intensity (kWh/m2) - optional  < 52,5 + 1650/area (A)  < 70,0 + 2200/area (B)  < 110 + 3200/area (C)  < 150 + 4200/area (D)  < 190 + 5200/area (D)  < 240 + 6500/area (F)  > 240 + 6500/area (G)  Estimated < 52,5 + 1650/area (A)  Estimated < 70,0 + 2200/area (B)	4814  32942 288139  Nominal (mn)  22677 8682 36161 33118 11792 4876 2128 9186 5613	6397  18459 153723  Number of dwellings 4861 3741 16157 15431 5682 2438 1170 1918 2538	1,7% 0,0% 0,0% 11,4% 100,0% <b>% Residential Loans</b>	4,2% 0,0% 0,0% 12,0% 100,0% **No. of Dwellings
M.7A.15.15 M.7A.15.16 M.7A.15.17 M.7A.15.18 M.7A.15.19 OM.7A.15.1 OM.7A.15.2 OM.7A.15.3 M.7A.16.1 M.7A.16.3 M.7A.16.3 M.7A.16.5 M.7A.16.6 M.7A.16.6 M.7A.16.6 M.7A.16.7 M.7A.16.8 M.7A.16.9 M.7A.16.9 M.7A.16.1	no data Total  16. Average energy use intensity (kWh/m2) - optional  < 52,5 + 1650/area (A)  < 70,0 + 2200/area (B)  < 110 + 3200/area (C)  < 150 + 4200/area (C)  < 150 + 5200/area (E)  < 240 + 6500/area (E)  < 240 + 6500/area (G)  Estimated < 52,5 + 1650/area (A)  Estimated < 70,0 + 2200/area (B)  Estimated < 710 + 3200/area (C)	4814  32942 288139  Nominal (mn) 22677 85682 36161 33118 11792 4876 2128 9186 5613 23780	6397  18459 153723  Number of dwellings 4861 3741 16157 15431 5682 2438 1170 1918 2538	1,7% 0,0% 0,0% 11,4% 100,0% <b>% Residential Loans</b>	4,2% 0,0% 0,0% 12,0% 100,0% **No. of Dwellings
M.7A.15.15 M.7A.15.16 M.7A.15.17 M.7A.15.19 M.7A.15.19 OM.7A.15.1 OM.7A.15.2 OM.7A.15.3 M.7A.16.1 M.7A.16.3 M.7A.16.3 M.7A.16.6 M.7A.16.6 M.7A.16.6 M.7A.16.6 M.7A.16.6 M.7A.16.1 M.7A.16.1	no data Total  16. Average energy use intensity (kWh/m2) - optional  < 52,5 + 1650/area (A)  < 70,0 + 2200/area (B)  < 110 + 3200/area (C)  < 150 + 4200/area (C)  < 150 + 4200/area (F)  > 240 + 6500/area (F)  > 240 + 6500/area (G)  Estimated < 52,5 + 1650/area (A)  Estimated < 70,0 + 2200/area (B)  Estimated < 110 + 3200/area (C)  Estimated < 150 + 4200/area (C)	4814  32942 288139  Nominal (mn) 22677 8682 36161 33118 11792 4876 2128  9186 5613 23780 43917	6397  18459 153723  Number of dwellings 4861 3741 16157 15431 5682 2438 1170 1918 2538 15704 28223	1,7% 0,0% 0,0% 11,4% 100,0% <b>% Residential Loans</b>	4,2% 0,0% 0,0% 12,0% 100,0% **No. of Dwellings
M.7A.15.15 M.7A.15.16 M.7A.15.17 M.7A.15.18 M.7A.15.19 OM.7A.15.1 OM.7A.15.2 OM.7A.15.3 M.7A.16.1 M.7A.16.3 M.7A.16.4 M.7A.16.4 M.7A.16.6 M.7A.16.6 M.7A.16.6 M.7A.16.6 M.7A.16.1 M.7A.16.1 M.7A.16.1 M.7A.16.1 M.7A.16.1	no data Total  16. Average energy use intensity (kWh/m2) - optional  < 52,5 + 1650/area (A)  < 70,0 + 2200/area (B)  < 110 + 3200/area (C)  < 150 + 4200/area (D)  < 190 + 5200/area (D)  < 240 + 6500/area (F)  > 240 + 6500/area (G)  Estimated < 52,5 + 1650/area (A)  Estimated < 70,0 + 2200/area (B)  Estimated < 110 + 3200/area (C)  Estimated < 110 + 3200/area (D)  Estimated < 190 + 5200/area (D)  Estimated < 190 + 5200/area (D)	4814  32942 288139  Nominal (mn)  22677 8682 36161 33118 11792 4876 2128  9186 5613 23780 43917 38191	6397  18459 153723  Number of dwellings 4861 3741 16157 15431 5682 2438 1170 1918 2538 15704 28223 22285	1,7% 0,0% 0,0% 11,4% 100,0% <b>% Residential Loans</b>	4,2% 0,0% 0,0% 12,0% 100,0% **No. of Dwellings
M.7A.15.15 M.7A.15.16 M.7A.15.17 M.7A.15.18 M.7A.15.19 OM.7A.15.1 OM.7A.15.2 OM.7A.15.3 M.7A.16.1 M.7A.16.3 M.7A.16.3 M.7A.16.5 M.7A.16.6 M.7A.16.6 M.7A.16.6 M.7A.16.9 M.7A.16.1 M.7A.16.1 M.7A.16.1 M.7A.16.1 M.7A.16.1	no data Total  16. Average energy use intensity (kWh/m2) - optional < \$2,5 + 1650/area (A) < 70.0 + 2200/area (B) < 110 + 3200/area (C) < 150 + 4200/area (C) < 150 + 5200/area (E) < 240 + 6500/area (E) < 240 + 6500/area (F) > 240 + 6500/area (A) Estimated < 52,5 + 1650/area (B) Estimated < 70,0 + 2200/area (B) Estimated < 110 + 3200/area (C) Estimated < 110 + 3200/area (C) Estimated < 110 + 3200/area (C) Estimated < 190 + 5200/area (C) Estimated < 190 + 5200/area (C) Estimated < 240 + 6500/area (C) Estimated < 240 + 6500/area (C)	4814  32942 288139  Nominal (mn) 22677 8682 36161 33118 11792 4876 2128 9186 5613 23780 43917 38191 10262	6397  18459 153723  Number of dwellings 4861 3741 16157 15431 5682 2438 1170 1918 2538 15704 28223 22285 8719	1,7% 0,0% 0,0% 11,4% 100,0% <b>% Residential Loans</b>	4,2% 0,0% 0,0% 12,0% 100,0% **No. of Dwellings
M.7A.15.15 M.7A.15.16 M.7A.15.17 M.7A.15.18 M.7A.15.19 OM.7A.15.1 OM.7A.15.2 OM.7A.15.3 M.7A.16.2 M.7A.16.3 M.7A.16.3 M.7A.16.6 M.7A.16.6 M.7A.16.6 M.7A.16.6 M.7A.16.6 M.7A.16.1 M.7A.16.1 M.7A.16.1 M.7A.16.1 M.7A.16.1	no data Total  16. Average energy use intensity (kWh/m2) - optional  < 52,5 + 1650/area (A)  < 70,0 + 2200/area (B)  < 110 + 3200/area (C)  < 150 + 4200/area (D)  < 190 + 5200/area (D)  < 240 + 6500/area (F)  > 240 + 6500/area (G)  Estimated < 52,5 + 1650/area (A)  Estimated < 70,0 + 2200/area (B)  Estimated < 110 + 3200/area (C)  Estimated < 110 + 3200/area (D)  Estimated < 190 + 5200/area (D)  Estimated < 190 + 5200/area (D)	4814  32942 288139  Nominal (mn)  22677 8682 36161 33118 11792 4876 2128  9186 5613 23780 43917 38191	6397  18459 153723  Number of dwellings 4861 3741 16157 15431 5682 2438 1170 1918 2538 15704 28223 22285	1,7% 0,0% 0,0% 11,4% 100,0% <b>% Residential Loans</b>	4,2% 0,0% 0,0% 12,0% 100,0% **No. of Dwellings
M.7A.15.15 M.7A.15.16 M.7A.15.17 M.7A.15.18 M.7A.15.19 OM.7A.15.1 OM.7A.15.2 OM.7A.15.3 M.7A.16.1 M.7A.16.3 M.7A.16.3 M.7A.16.4 M.7A.16.5 M.7A.16.6 M.7A.16.7 M.7A.16.0 M.7A.16.1 M.7A.16.1 M.7A.16.1 M.7A.16.1 M.7A.16.1 M.7A.16.1 M.7A.16.1	no data Total  16. Average energy use intensity (kWh/m2) - optional < \$2,5 + 1650/area (A) < 70.0 + 2200/area (B) < 110 + 3200/area (C) < 150 + 4200/area (C) < 150 + 5200/area (E) < 240 + 6500/area (E) < 240 + 6500/area (F) > 240 + 6500/area (A) Estimated < 52,5 + 1650/area (B) Estimated < 70,0 + 2200/area (B) Estimated < 110 + 3200/area (C) Estimated < 110 + 3200/area (C) Estimated < 110 + 3200/area (C) Estimated < 190 + 5200/area (C) Estimated < 190 + 5200/area (C) Estimated < 240 + 6500/area (C) Estimated < 240 + 6500/area (C)	4814  32942 288139  Nominal (mn) 22677 8682 36161 33118 11792 4876 2128 9186 5613 23780 43917 38191 10262	6397  18459 153723  Number of dwellings 4861 3741 16157 15431 5682 2438 1170 1918 2538 15704 28223 22285 8719	1,7% 0,0% 0,0% 11,4% 100,0% <b>% Residential Loans</b>	4,2% 0,0% 0,0% 12,0% 100,0% **No. of Dwellings
M.7A.15.15 M.7A.15.16 M.7A.15.17 M.7A.15.18 M.7A.15.19 OM.7A.15.1 OM.7A.15.1 OM.7A.15.2 OM.7A.15.3 M.7A.16.1 M.7A.16.2 M.7A.16.3 M.7A.16.3 M.7A.16.6 M.7A.16.6 M.7A.16.6 M.7A.16.6 M.7A.16.1 M.7A.16.1 M.7A.16.1 M.7A.16.1	no data Total  16. Average energy use intensity (kWh/m2) - optional < \$2,5 + 1650/area (A) < 70,0 + 2200/area (B) < 110 + 3200/area (C) < 150 + 4200/area (C) < 150 + 5200/area (E) < 240 + 6500/area (E) < 240 + 6500/area (E) < 240 + 6500/area (G)  Estimated < 52,5 + 1650/area (A) Estimated < 70,0 + 2200/area (B) Estimated < 110 + 3200/area (B) Estimated < 110 + 3200/area (C) Estimated < 110 + 3200/area (C) Estimated < 150 + 4200/area (C) Estimated < 240 + 6500/area (F) Estimated < 240 + 6500/area (F) Estimated < 240 + 6500/area (G)	4814  32942 288139  Nominal (mn) 22677 8682 36161 33118 11792 4876 2128  9186 5613 23780 43917 38191 10262 4814	6397  18459 153723  Number of dwellings 4861 3741 16157 15431 5682 2438 1170 1918 2538 15704 28223 22285 8719 6397	1,7% 0,0% 0,0% 11,4% 100,0% <b>% Residential Loans</b>	4,2% 0,0% 0,0% 12,0% 100,0% **No. of Dwellings
M.7A.15.15 M.7A.15.16 M.7A.15.17 M.7A.15.18 M.7A.15.19 M.7A.15.1 OM.7A.15.2 OM.7A.15.3 M.7A.16.1 M.7A.16.3 M.7A.16.3 M.7A.16.6 M.7A.16.6 M.7A.16.6 M.7A.16.7 M.7A.16.9 M.7A.16.1 M.7A.16.10 M.7A.16.10 M.7A.16.10 M.7A.16.11	no data Total  16. Average energy use intensity (kWh/m2) - optional < \$2,5 + 1650/area (A) < 70.0 + 2200/area (B) < 110 + 3200/area (C) < 150 + 4200/area (C) < 150 + 5200/area (E) < 240 + 6500/area (E) < 240 + 6500/area (F) > 240 + 6500/area (A) Estimated < 52,5 + 1650/area (B) Estimated < 70,0 + 2200/area (B) Estimated < 110 + 3200/area (C) Estimated < 110 + 3200/area (C) Estimated < 110 + 3200/area (C) Estimated < 190 + 5200/area (C) Estimated < 190 + 5200/area (C) Estimated < 240 + 6500/area (C) Estimated < 240 + 6500/area (C)	4814  32942 288139  Nominal (mn) 22677 8682 36161 33118 11792 4876 2128 9186 5613 23780 43917 38191 10262	6397  18459 153723  Number of dwellings 4861 3741 16157 15431 5682 2438 1170 1918 2538 15704 28223 22285 8719	1,7% 0,0% 0,0% 11,4% 100,0% <b>% Residential Loans</b>	4,2% 0,0% 0,0% 12,0% 100,0% **No. of Dwellings



И.7A.16.19	Total	288139	153723	7,9%	3,2%
M.7A.16.1					
M.7A.16.2					
M.7A.16.3					
	17. Property Age Structure - optional	Nominal (mn)	Number of dwellings	% Residential Loans	% No. of Dwellings
M.7A.17.1	older than 1919	50124	25068	17,4%	16,6%
M.7A.17.2	1919 - 1945	45678	22154	15,9%	14,7%
M.7A.17.3	1945 - 1960	25376	15465	8,8%	10,2%
M.7A.17.4	1961 - 1970	32633	24398	11,3%	16,2%
M.7A.17.5	1971 - 1980	33593	26948	11,7%	17,9%
M.7A.17.6	1981 - 1990	13688	10424	4,8%	6,9%
M.7A.17.7	1991 - 2000	9278	5758	3,2%	3,8%
VI.7A.17.8	2001 - 2005	10025	5598	3,5%	3,7%
M.7A.17.9	2006 and later	49024	15124	17,0%	10,0%
И.7A.17.10	no data	18719	2786	6,5%	1,8%
л.7А.17.10 Л.7А.17.11	Total	288138	150937	100,0%	101,8%
	TOTAL	200130	130937	100,0%	101,8%
M.7A.17.1	40 Decelling to a continued	N!! ()	North an of deadlines	Of Devidential Leaves	0/ No. of Decelling
	18. Dwelling type - optional	Nominal (mn)	Number of dwellings	% Residential Loans	% No. of Dwellings
И.2A.18.1	House, detached or semi-detached	141282	84794	49,0%	55,2%
И.2A.18.2	Flat or Apartment	77350	27722	26,8%	18,0%
VI.2A.18.3	Bungalow			0,0%	0,0%
M.2A.18.4	Terraced House	32251	20477	11,2%	13,3%
M.2A.18.5	Multifamily House			0,0%	0,0%
M.2A.18.6	Land Only			0,0%	0,0%
M.2A.18.7	other	37256	20730	12,9%	13,5%
M.2A.18.8	Total	288139	153723	100,0%	100,0%
M.7A.18.1					
	19. New Residential Property - optional	Nominal (mn)	Number of dwellings	% Residential Loans	% No. of Dwellings
M.2A.19.1	New Property	21976	146759	7,6%	95,5%
M.2A.19.2	Existing property	247443	4178	85,9%	2,7%
M.2A.19.3	other	247443	4270	0,0%	0,0%
M.2A.19.4		18719	2786	6,5%	1,8%
M.2A.19.5	no data				
	Total	288138	153723	100,0%	100,0%
M.2A.19.1					
M.2A.19.1 M.2A.19.2					
M.2A.19.1 M.2A.19.2 M.2A.19.3					
M.2A.19.1 M.2A.19.2 M.2A.19.3 M.2A.19.4					
M.2A.19.1 M.2A.19.2 M.2A.19.3 M.2A.19.4 M.2A.19.5					
M.2A.19.1 M.2A.19.2 M.2A.19.3 M.2A.19.4					
M.2A.19.1 M.2A.19.2 M.2A.19.3 M.2A.19.4 M.2A.19.5					
M.2A.19.1 M.2A.19.2 M.2A.19.3 M.2A.19.4 M.2A.19.5 M.2A.19.6 M.2A.19.7					
M.2A.19.1 M.2A.19.2 M.2A.19.3 M.2A.19.4 M.2A.19.5 M.2A.19.6 M.2A.19.7 M.2A.19.8					
M.2A.19.1 M.2A.19.2 M.2A.19.3 M.2A.19.4 M.2A.19.5 M.2A.19.6 M.2A.19.7 M.2A.19.8 M.2A.19.8					
M.2A.19.1 M.2A.19.2 M.2A.19.3 M.2A.19.4 M.2A.19.5 M.2A.19.6 M.2A.19.7 M.2A.19.8 M.2A.19.9 M.2A.19.10					
M.2A.19.1 M.2A.19.3 M.2A.19.4 M.2A.19.4 M.2A.19.6 M.2A.19.6 M.2A.19.8 M.2A.19.9 M.2A.19.9 M.2A.19.10					
M.2A.19.1 M.2A.19.2 M.2A.19.3 M.2A.19.5 M.2A.19.5 M.2A.19.6 M.2A.19.7 M.2A.19.8 M.2A.19.9 M.2A.19.10 M.2A.19.11					
M.2A.19.1 M.2A.19.3 M.2A.19.4 M.2A.19.4 M.2A.19.6 M.2A.19.6 M.2A.19.7 M.2A.19.8 M.2A.19.9 M.2A.19.10 M.2A.19.11 M.2A.19.12					
M.2A.19.1 M.2A.19.3 M.2A.19.4 M.2A.19.5 M.2A.19.6 M.2A.19.6 M.2A.19.9 M.2A.19.9 M.2A.19.11 M.2A.19.11 M.2A.19.12 M.2A.19.13					
M.2A.19.1 M.2A.19.2 M.2A.19.3 M.2A.19.4 M.2A.19.5 M.2A.19.6 M.2A.19.7 M.2A.19.8 M.2A.19.9 M.2A.19.10 M.2A.19.11 M.2A.19.12 M.2A.19.13 M.2A.19.13					
M.2A.19.1 M.2A.19.2 M.2A.19.3 M.2A.19.4 M.2A.19.5 M.2A.19.6 M.2A.19.7 M.2A.19.8 M.2A.19.10 M.2A.19.11 M.2A.19.11 M.2A.19.13 M.2A.19.13 M.2A.19.14 M.2A.19.14 M.2A.19.15					
M.2A.19.1 M.2A.19.3 M.2A.19.4 M.2A.19.5 M.2A.19.6 M.2A.19.6 M.2A.19.7 M.2A.19.9 M.2A.19.10 M.2A.19.11 M.2A.19.12 M.2A.19.13 M.2A.19.14 M.2A.19.14 M.2A.19.15 M.2A.19.16 M.2A.19.16					
M.2A.19.1 M.2A.19.2 M.2A.19.3 M.2A.19.4 M.2A.19.5 M.2A.19.6 M.2A.19.7 M.2A.19.8 M.2A.19.9 M.2A.19.10 M.2A.19.11 M.2A.19.12 M.2A.19.13 M.2A.19.14 M.2A.19.14 M.2A.19.15 M.2A.19.16 M.2A.19.17					
M.2A.19.1 M.2A.19.2 M.2A.19.3 M.2A.19.4 M.2A.19.5 M.2A.19.6 M.2A.19.7 M.2A.19.8 M.2A.19.9 M.2A.19.10 M.2A.19.11 M.2A.19.12 M.2A.19.13 M.2A.19.14 M.2A.19.14 M.2A.19.15 M.2A.19.16 M.2A.19.17					
M.2A.19.1 M.2A.19.2 M.2A.19.3 M.2A.19.4 M.2A.19.6 M.2A.19.6 M.2A.19.7 M.2A.19.9 M.2A.19.10 M.2A.19.11 M.2A.19.12 M.2A.19.13 M.2A.19.14 M.2A.19.14 M.2A.19.15 M.2A.19.15 M.2A.19.16 M.2A.19.16 M.2A.19.17 M.2A.19.17					
M.2A.19.1 M.2A.19.2 M.2A.19.3 M.2A.19.5 M.2A.19.5 M.2A.19.6 M.2A.19.8 M.2A.19.9 A.2A.19.11 A.2A.19.12 A.2A.19.13 A.2A.19.14 A.2A.19.15 A.2A.19.16 A.2A.19.16 A.2A.19.17 A.2A.19.17					
M.2A.19.1 M.2A.19.2 M.2A.19.3 M.2A.19.4 M.2A.19.5 M.2A.19.6 M.2A.19.7 M.2A.19.8 M.2A.19.9 1.2A.19.10 1.2A.19.11 1.2A.19.12 1.2A.19.13 1.2A.19.14 1.2A.19.15 1.2A.19.16 1.2A.19.17 1.2A.19.18 1.2A.19.18 1.2A.19.19 1.2A.19.19					
M.2A.19.1 M.2A.19.3 M.2A.19.3 M.2A.19.4 M.2A.19.5 M.2A.19.6 M.2A.19.7 M.2A.19.8 M.2A.19.10 1.2A.19.10 1.2A.19.11 1.2A.19.12 1.2A.19.15 1.2A.19.16 1.2A.19.18 1.2A.19.18 1.2A.19.18 1.2A.19.18 1.2A.19.18 1.2A.19.18 1.2A.19.18 1.2A.19.18 1.2A.19.18 1.2A.19.19 1.2A.19.18 1.2A.19.19 1.2A.19.18 1.2A.19.19 1.2A.19.19 1.2A.19.20 1.2A.19.20					
M.2A.19.1 M.2A.19.2 M.2A.19.3 M.2A.19.3 M.2A.19.4 M.2A.19.5 M.2A.19.6 M.2A.19.7 M.2A.19.8 M.2A.19.9 M.2A.19.1 M.2A.19.11 M.2A.19.12 M.2A.19.13 M.2A.19.14 M.2A.19.15 M.2A.19.16 M.2A.19.16 M.2A.19.17 M.2A.19.18 M.2A.19.18 M.2A.19.19 M.2A.19.19 M.2A.19.19 M.2A.19.19 M.2A.19.19 M.2A.19.19 M.2A.19.19 M.2A.19.19 M.2A.19.20 M.2A.19.21 M.2A.19.21 M.2A.19.21 M.2A.19.22 M.2A.19.23					
M.2A.19.1 M.2A.19.2 M.2A.19.3 M.2A.19.4 M.2A.19.5 M.2A.19.6 M.2A.19.7 M.2A.19.8 M.2A.19.9 M.2A.19.10 M.2A.19.11 M.2A.19.11 M.2A.19.12 M.2A.19.13 M.2A.19.14 M.2A.19.15 M.2A.19.16 M.2A.19.16 M.2A.19.17 M.2A.19.18 M.2A.19.18					
M.2A.19.1 M.2A.19.2 M.2A.19.3 M.2A.19.4 M.2A.19.5 M.2A.19.6 M.2A.19.7 M.2A.19.8 M.2A.19.10 M.2A.19.11 M.2A.19.11 M.2A.19.12 M.2A.19.13 M.2A.19.14 M.2A.19.15 M.2A.19.16 M.2A.19.17 M.2A.19.18 M.2A.19.18 M.2A.19.19 M.2A.19.20 M.2A.19.21 M.2A.19.21 M.2A.19.22 M.2A.19.23 M.2A.19.24 M.2A.19.24 M.2A.19.24					
M.2A.19.1 M.2A.19.3 M.2A.19.3 M.2A.19.5 M.2A.19.6 M.2A.19.6 M.2A.19.7 M.2A.19.8 M.2A.19.1 M.2A.19.1 M.2A.19.11 M.2A.19.12 M.2A.19.13 M.2A.19.15 M.2A.19.15 M.2A.19.16 M.2A.19.16 M.2A.19.17 M.2A.19.18 M.2A.19.19 M.2A.19.20 M.2A.19.21 M.2A.19.21 M.2A.19.22 M.2A.19.23 M.2A.19.23 M.2A.19.24 M.2A.19.25 M.2A.19.26					
M.2A.19.1 M.2A.19.2 M.2A.19.3 M.2A.19.4 M.2A.19.5 M.2A.19.6 M.2A.19.6 M.2A.19.7 M.2A.19.8 M.2A.19.9 M.2A.19.10 M.2A.19.11 M.2A.19.11 M.2A.19.12 M.2A.19.13 M.2A.19.14 M.2A.19.15 M.2A.19.16 M.2A.19.17 M.2A.19.18 M.2A.19.19 M.2A.19.19 M.2A.19.19 M.2A.19.19 M.2A.19.19 M.2A.19.19 M.2A.19.19 M.2A.19.19 M.2A.19.20 M.2A.19.21 M.2A.19.21 M.2A.19.22 M.2A.19.23 M.2A.19.24 M.2A.19.25 M.2A.19.26 M.2A.19.26 M.2A.19.26 M.2A.19.27					
M.2A.19.1 M.2A.19.3 M.2A.19.3 M.2A.19.4 M.2A.19.5 M.2A.19.6 M.2A.19.7 M.2A.19.8 M.2A.19.10 M.2A.19.11 M.2A.19.11 M.2A.19.12 M.2A.19.13 M.2A.19.14 M.2A.19.15 M.2A.19.16 M.2A.19.17 M.2A.19.18 M.2A.19.18 M.2A.19.19 M.2A.19.20 M.2A.19.21 M.2A.19.21 M.2A.19.22 M.2A.19.23 M.2A.19.24 M.2A.19.25 M.2A.19.26 M.2A.19.26 M.2A.19.26 M.2A.19.27 M.2A.19.27 M.2A.19.27 M.2A.19.28					
M.2A.19.1 M.2A.19.2 M.2A.19.3 M.2A.19.4 M.2A.19.5 M.2A.19.6 M.2A.19.7 M.2A.19.8 M.2A.19.1 1.2A.19.11 1.2A.19.12 1.2A.19.13 1.2A.19.14 1.2A.19.15 1.2A.19.16 1.2A.19.17 1.2A.19.18 1.2A.19.19 1.2A.19.19 1.2A.19.20 1.2A.19.21					
M.2A.19.1 M.2A.19.2 M.2A.19.3 M.2A.19.4 M.2A.19.5 M.2A.19.6 M.2A.19.7 M.2A.19.8 M.2A.19.10 1.2A.19.11 1.2A.19.12 1.2A.19.13 1.2A.19.14 1.2A.19.15 1.2A.19.16 1.2A.19.17 1.2A.19.19 1.2A.19.19 1.2A.19.20 1.2A.19.20 1.2A.19.20 1.2A.19.21 1.2A.19.21 1.2A.19.21 1.2A.19.21 1.2A.19.21 1.2A.19.21 1.2A.19.21 1.2A.19.21 1.2A.19.21 1.2A.19.22 1.2A.19.23 1.2A.19.25 1.2A.19.26 1.2A.19.26 1.2A.19.27 1.2A.19.27 1.2A.19.28					
M.2A.19.1 M.2A.19.2 M.2A.19.3 M.2A.19.4 M.2A.19.5 M.2A.19.6 M.2A.19.6 M.2A.19.7 M.2A.19.8 M.2A.19.9 M.2A.19.10 M.2A.19.11 M.2A.19.11 M.2A.19.12 M.2A.19.13 M.2A.19.14 M.2A.19.15 M.2A.19.16 M.2A.19.17 M.2A.19.18 M.2A.19.19 M.2A.19.19 M.2A.19.19 M.2A.19.19 M.2A.19.19 M.2A.19.19 M.2A.19.19 M.2A.19.19 M.2A.19.20 M.2A.19.21 M.2A.19.21 M.2A.19.22 M.2A.19.23 M.2A.19.24 M.2A.19.25 M.2A.19.26 M.2A.19.26 M.2A.19.26 M.2A.19.27					
M.2A.19.1 M.2A.19.2 M.2A.19.3 M.2A.19.4 M.2A.19.5 M.2A.19.6 M.2A.19.7 M.2A.19.8 M.2A.19.10 M.2A.19.11 M.2A.19.11 M.2A.19.12 M.2A.19.13 M.2A.19.14 M.2A.19.15 M.2A.19.16 M.2A.19.17 M.2A.19.18 M.2A.19.18 M.2A.19.19 M.2A.19.19 M.2A.19.19 M.2A.19.19 M.2A.19.19 M.2A.19.19 M.2A.19.19 M.2A.19.19 M.2A.19.20 M.2A.19.21 M.2A.19.21 M.2A.19.22 M.2A.19.23 M.2A.19.23 M.2A.19.24 M.2A.19.25 M.2A.19.26 M.2A.19.27 M.2A.19.28 M.2A.19.28 M.2A.19.28 M.2A.19.29 M.2A.19.29 M.2A.19.29 M.2A.19.29 M.2A.19.29 M.2A.19.29 M.2A.19.29 M.2A.19.29					



M.2A.19.34	
M.2A.19.35	
M.2A.19.36	
M.2A.19.37	
M.2A.19.38	
M.2A.19.39	
M.2A.19.40	
M.2A.19.41	
M.2A.19.42	
M.2A.19.43	
M.2A.19.44	
M.2A.19.45	
M.2A.19.46	
M.2A.19.47	
M.2A.19.48	
M.2A.19.49	
M.2A.19.50	

M.2A.19.50					
1.2A.19.50	7B Commercial Cover Pool				
	20. Loan Size Information	Nominal	Number of Loans	% Commercial Loans	% No. of Loans
M.7B.20.1	Average loan size (000s)	7.750,4	Number of Loans	% Commercial Loans	% NO. OI LOARS
VI.7B.20.1	Average loan size (0005)	7.730,4			
	By buckets (mn):				
M.7B.20.2	DKK 0 - 2m	7.032,7	7.811	5,5%	47,3%
M.7B.20.3	DKK 2 - 5m	13.755,3	4.250	10,7%	25,7%
M.7B.20.4	DKK 5 - 20m	33.065,5	3.558	25,8%	21,5%
M.7B.20.5	DKK 20 - 50m	16.760,7	557	13,1%	3,4%
M.7B.20.6	DKK 50 - 100m	12.019,6	173	9,4%	1,0%
И.7B.20.7	> DKK 100m	45.441,2	176	35,5%	1,1%
л.7B.20.8				0,0%	0,0%
1.7B.20.9				0,0%	0,0%
.7B.20.10				0,0%	0,0%
.7B.20.11				0,0%	0,0%
.7B.20.12				0,0%	0,0%
I.7B.20.13				0,0%	0,0%
I.7B.20.14				0,0%	0,0%
I.7B.20.15				0,0%	0,0%
I.7B.20.16				0,0%	0,0%
I.7B.20.17				0,0%	0,0%
.7B.20.18				0,0%	0,0%
I.7B.20.19				0,0%	0,0%
I.7B.20.20				0,0%	0,0%
.7B.20.21				0,0%	0,0%
I.7B.20.22				0,0%	0,0%
I.7B.20.23				0,0%	0,0%
I.7B.20.24				0,0%	0,0%
1.7B.20.25				0,0%	0,0%
.7B.20.26	Total	128.075,0	16.525	100,0%	100,0%
	21. Loan to Value (LTV) Information - UNINDEXED	Nominal	Number of Loans	% Commercial Loans	% No. of Loans
I.7B.21.1	Weighted Average LTV (%)	ND1			
	D. (TV) (contents (cont)				
И.7B.21.2	By LTV buckets (mn): >0 - <=40 %	ND1	ND1		
	>0 - <=40 %	ND1 ND1	ND1 ND1		
1.7B.21.3 1.7B.21.4	>40 - <=50 % >50 - <=60 %	ND1 ND1	ND1 ND1		
л.7B.21.4 Л.7B.21.5	>50 - <=60 % >60 - <=70 %	ND1 ND1	ND1 ND1		
л.7B.21.5 Л.7B.21.6	>60 - <=/0 % >70 - <=80 %	ND1 ND1	ND1 ND1		
л.7B.21.6 Л.7B.21.7	>80 - <=90 %	ND1	ND1 ND1		
и.7B.21.7 И.7B.21.8	>90 - <=100 %	ND1	ND1 ND1		
л.7B.21.8 Л.7B.21.9	>90 - <=100 % >100%	ND1 ND1	ND1 ND1		
.7B.21.9 .7B.21.10	>100% Total	0,0	0	0,0%	0,0%
./0.21.10	o/w>100 - <=110 %	0,0	U	0,0%	0,076
M 7D 21 1	U/W ≥1UU - <=11U %				
	0/W >110120 W				
M.7B.21.2	0/w>110 - <=120 %				
M.7B.21.2 M.7B.21.3	o/w >120 - <=130 %				
M.7B.21.1 M.7B.21.2 M.7B.21.3 M.7B.21.4	o/w >120 - <=130 % o/w >130 - <=140 %				
M.7B.21.2 M.7B.21.3	o/w >120 - <=130 %				



OM	.7B	.21	.7
OM	.7B	.21	.8
OM	7R	21	q

OM.7B.21.9					
	22. Loan to Value (LTV) Information - INDEXED	Nominal	Number of Loans	% Commercial Loans	% No. of Loans
И.7B.22.1	Weighted Average LTV (%)	48,0%			
M 70 22 2	By LTV buckets (mn):	103.060.0		91.20/	
M.7B.22.2	>0 - <=40 %	103.969,0		81,2%	
M.7B.22.3	>40 - <=50 %	13.209,0		10,3%	
M.7B.22.4	>50 - <=60 %	6.583,2		5,1%	
M.7B.22.5	>60 - <=70 %	2.344,9		1,8%	
M.7B.22.6	>70 - <=80 %	1.023,4		0,8%	
M.7B.22.7	>80 - <=90 %	402,3		0,3%	
M.7B.22.8	>90 - <=100 %	166,2		0,1%	
M.7B.22.9	>100%	377,2		0,3%	
1.7B.22.10	Total	128.075,2	0	100,0%	0,0%
M.7B.22.1	o/w >100 - <=110 %			0,0%	
M.7B.22.2	o/w >110 - <=120 %			0,0%	
M.7B.22.3	o/w >120 - <=130 %			0,0%	
M.7B.22.4	o/w >130 - <=140 %			0,0%	
OM.7B.22.5	o/w >140 - <=150 %			0,0%	
OM.7B.22.6	o/w >150 %			0,0%	
OM.7B.22.7					
OM.7B.22.8					
M.7B.22.9					
	23. Breakdown by Type	% Commercial loans			
M.7B.23.1	Retail				
M.7B.23.2	Office	40,3%			
M.7B.23.3	Hotel/Tourism				
M.7B.23.4	Shopping malls				
M.7B.23.5	Industry	4,3%			
M.7B.23.6	Agriculture	17,5%			
M.7B.23.7	Other commercially used	4,2%			
M.7B.23.8	Hospital				
M.7B.23.9	School				
И.7B.23.10	other RE with a social relevant purpose	33,7%			
1.7B.23.11	Land	#N/A			
Л.7В.23.12	Property developers / Bulding under construction	#N/A			
4 70 22 42					
	Other	#N/A			
M.7B.23.1	Other o/w Cultural purposes				
M.7B.23.1	Other				
M.7B.23.1 M.7B.23.2	Other o/w Cultural purposes				
M.7B.23.1 M.7B.23.2 M.7B.23.3	Other o/w Cultural purposes o/w [if relevant, please specify]				
DM.7B.23.1 DM.7B.23.2 DM.7B.23.3 DM.7B.23.4	Other o/w Cultural purposes o/w [If relevant, please specify] o/w [If relevant, please specify]				
0M.7B.23.1 0M.7B.23.2 0M.7B.23.3 0M.7B.23.4 0M.7B.23.5	Other o/w Cultural purposes o/w [if relevant, please specify] o/w [if relevant, please specify] o/w [if relevant, please specify]				
M.7B.23.1 M.7B.23.2 M.7B.23.3 M.7B.23.4 M.7B.23.5 M.7B.23.5	Other  o/w Cultural purposes  o/w [if relevant, please specify]				
M.7B.23.1 M.7B.23.2 M.7B.23.3 M.7B.23.4 M.7B.23.5 M.7B.23.6 M.7B.23.7 M.7B.23.7	Other  o/w Cultural purposes  o/w [if relevant, please specify]				
0M.7B.23.1 0M.7B.23.2 0M.7B.23.3 0M.7B.23.4 0M.7B.23.5 0M.7B.23.6 0M.7B.23.7 0M.7B.23.7	Other  o/w Cultural purposes  o/w [If relevant, please specify]				
DM.7B.23.1 DM.7B.23.2 DM.7B.23.3 DM.7B.23.4 DM.7B.23.5 DM.7B.23.6 DM.7B.23.7 DM.7B.23.7 DM.7B.23.8 DM.7B.23.8	Other  o/w Cultural purposes  o/w [if relevant, please specify]				
DM.7B.23.1 DM.7B.23.2 DM.7B.23.3 DM.7B.23.4 DM.7B.23.5 DM.7B.23.6 DM.7B.23.6 DM.7B.23.8 DM.7B.23.8 DM.7B.23.9 M.7B.23.10	Other  o/w Cultural purposes  o/w [if relevant, please specify]				
M.7B.23.13 DM.7B.23.1 DM.7B.23.2 DM.7B.23.3 DM.7B.23.4 DM.7B.23.5 DM.7B.23.6 DM.7B.23.6 DM.7B.23.8 DM.7B.23.9 M.7B.23.11 M.7B.23.11 M.7B.23.11	Other  o/w Cultural purposes  o/w [If relevant, please specify]				
DM.7B.23.1 DM.7B.23.2 DM.7B.23.3 DM.7B.23.4 DM.7B.23.5 DM.7B.23.6 DM.7B.23.7 DM.7B.23.7 DM.7B.23.8 DM.7B.23.9 DM.7B.23.10 M.7B.23.10	Other  o/w Cultural purposes  o/w [if relevant, please specify]  o/w [if relevant, please specify]				



# E. Harmonised Transparency Template - Optional ECB - ECAIs Data Disclosure

HTT 2021



E.2.1.4 E.2.1.5 E.2.1.6 E.2.1.7 E.2.1.8 E.2.1.9 E.2.1.10 E.2.1.11 E.2.1.12 E.2.1.13 E.2.1.14 E.2.1.15 E.2.1.16 E.2.1.17 E.2.1.18 E.2.1.19 E.2.1.20 E.2.1.21 E.2.1.22 E.2.1.23 E.2.1.24 E.2.1.25 OE.2.1.1 OE.2.1.2 OE.2.1.3 OE.2.1.4 OE.2.1.5



Field Number	1. Additional information on the programme				
	Transaction Counterparties	Name	Legal Entity Identifier (LEI)*		
E.1.1.1	Sponsor (if applicable)	ND2	ND2		
E.1.1.2	Servicer	NETS A/S	2138001VO8L6MTIDB405		
E.1.1.3	Back-up servicer	ND2	ND2		
E.1.1.4	BUS facilitator	ND1	ND1		
E.1.1.5	Cash manager	Realkredit Danmark A/S	549300NLOMBWE943Y		
E.1.1.6	Back-up cash manager	ND2	ND2		
E.1.1.7	Account bank	Danske Banks A/S	MAES062Z21O4RZ2U7M96		
E.1.1.8	Standby account bank	ND2	ND2		
E.1.1.9	Account bank guarantor	ND3	ND3		
E.1.1.10	Trustee	ND2	ND2		
E.1.1.11	Cover Pool Monitor	Realkredit Danmark A/S	549300NLOMBWE943Y		
OE.1.1.1					
OE.1.1.2					
OE.1.1.3					
OE.1.1.4					
OE.1.1.5					
OE.1.1.6					
OE.1.1.7					
OE.1.1.8					
	2. Additional information on the swaps				
	Swap Counterparties	Guarantor (if applicable)	Legal Entity Identifier (LEI)*	Type of Swap	
E.2.1.1	ND2	ND2	ND2	ND2	
E.2.1.2					
E.2.1.3					



OE.2.1.6 OE.2.1.7 OE.2.1.8

OE.2.1.9

OE.2.1.10 OE.2.1.11

OE.2.1.12 OE.2.1.13





# F1. Harmonised Transparency Template -

# **Reporting in Domestic Currency**

# **CONTENT OF TAB F**2

1. Share of sustainable loans in the total m
2. Additional information on the sustainable sectic
2A. Sustainable Residential Cove
2B. Sustainable Commercial Cov

	1. Share of sustainable loans in the total
	1. Amount of sustainable loans
SM.1.1.1	EE mortgage loans
SM.1.1.2	Social impact mortgage loans
SM.1.1.3	other
SM.1.1.4	Total sustainable mortgage loans
OSM.1.1.1	o/w [If relevant, please specify]
OSM.1.1.2	o/w [If relevant, please specify]
OSM.1.1.3	o/w [If relevant, please specify]
OSM.1.1.4	o/w [If relevant, please specify]
OSM.1.1.5	o/w [If relevant, please specify]
	2. Additional information on the sustainable se
	1. Sustainable Property Type Information
SM.2.1.1	Residential
SM.2.1.2	Commercial
SM.2.1.3	Other
SM.2.1.4	Total
OSM.2.1.1	o/w Forest & Agriculture
OSM.2.1.2	o/w EE residential
OSM.2.1.3	o/w EE commercial
OSM.2.1.4	o/w EE other
OSM.2.1.5	EE total
OSM.2.1.6	o/w Social residential
OSM.2.1.7	o/wSocial Commercial
OSM.2.1.8	o/w social other
OSM.2.1.9	social tot
OSM.2.1.10	o/w [If relevant, please specify]
OSM.2.1.11	o/w [If relevant, please specify]
OSM.2.1.12	o/w [If relevant, please specify]
OSM.2.1.13	o/w [If relevant, please specify]
OSM.2.1.14	o/w [If relevant, please specify]
OSM.2.1.15	o/w [If relevant, please specify]
OSM.2.1.16	o/w [If relevant, please specify]

OSM.2.1.17	o/w [lf relevant, please specify]
OSM.2.1.18	o/w [If relevant, please specify]
	2. General Information
SM.2.2.1	Number of sustainable mortgage loans
OSM.2.2.1	Optional information eg, Number of borrowers
OSM.2.2.2	Optional information eg, Number of guarantors
OSM.2.2.3	
OSM.2.2.4	
OSM.2.2.5	
OSM.2.2.6	
	3. Concentration Risks
SM.2.3.1	10 largest exposures
OSM.2.3.1	
OSM.2.3.2	
OSM.2.3.3	
OSM.2.3.4	
OSM.2.3.5	
OSM.2.3.6	
	4. Breakdown by Geography
SM.2.4.1	European Union
SM.2.4.2	Austria
SM.2.4.3	Belgium
SM.2.4.4	Bulgaria
SM.2.4.5	Croatia
SM.2.4.6	Cyprus
SM.2.4.7	Czechia
SM.2.4.8	Denmark
SM.2.4.9	Estonia
SM.2.4.10	Finland
SM.2.4.11	France
SM.2.4.12	Germany
SM.2.4.13	Greece
SM.2.4.14	Netherlands
SM.2.4.15	Hungary
SM.2.4.16	Ireland
SM.2.4.17	Italy
SM.2.4.18	Latvia
SM.2.4.19	Lithuania
SM.2.4.20	Luxembourg
SM.2.4.21	Malta
SM.2.4.22	Poland
SM.2.4.23	Portugal
SM.2.4.24	Romania
SM.2.4.25	Slovakia
SM.2.4.26	Slovenia
SM.2.4.27	Spain
SM.2.4.28	Sweden
SM.2.4.29	European Economic Area (not member of EU)
SM.2.4.30	Iceland
SM.2.4.31	Liechtenstein

SM.2.4.32	Norway
SM.2.4.33	<u>Other</u>
SM.2.4.34	Switzerland
SM.2.4.35	United Kingdom
SM.2.4.36	Australia
SM.2.4.37	Brazil
SM.2.4.38	Canada
SM.2.4.39	Japan
SM.2.4.40	Korea
SM.2.4.41	New Zealand
SM.2.4.42	Singapore
SM.2.4.43	US
SM.2.4.44	Other
SM.2.4.45	o/w [If relevant, please specify]
SM.2.4.46	o/w [If relevant, please specify]
SM.2.4.47	o/w [If relevant, please specify]
SM.2.4.48	o/w [If relevant, please specify]
SM.2.4.49	o/w [If relevant, please specify]
SM.2.4.50	o/w [If relevant, please specify]
SM.2.4.51	o/w [If relevant, please specify]
SM.2.4.52	o/w [If relevant, please specify]
SM.2.4.53	o/w [If relevant, please specify]
SM.2.4.54	o/w [If relevant, please specify]
	5. Breakdown by regions of main country of origin
SM.2.5.1	Greater Copenhagen area (Region Hovedstaden)
SM.2.5.2	Remaining Zealand & Bornholm (Region Sjælland)
SM.2.5.3	Northern Jutland (Region Nordjylland)
SM.2.5.4	Eastern Jutland (Region Midtjylland)
SM.2.5.5	Southern Jutland & Funen (Region Syddanmark)
SM.2.5.6	
SM.2.5.7	
SM.2.5.8	
SM.2.5.9	
SM.2.5.10	
SM.2.5.11	
SM.2.5.12	
SM.2.5.13	
SM.2.5.14	
SM.2.5.15	
SM.2.5.16	
SM.2.5.17	
SM.2.5.18	
SM.2.5.19	
SM.2.5.20	
SM.2.5.21	
SM.2.5.22	
SM.2.5.23	
SM.2.5.24	
SM.2.5.25	
SM.2.5.26	

SM.2.5.27	
SM.2.5.28	
SM.2.5.29	
SM.2.5.30	
SM.2.5.31	
SM.2.5.32	
SM.2.5.33	
SM.2.5.34	
SM.2.5.35	
SM.2.5.36	
SM.2.5.37	
SM.2.5.38	
SM.2.5.39	
SM.2.5.40	
SM.2.5.41	
SM.2.5.42	
SM.2.5.43	
SM.2.5.44	
SM.2.5.45	
SM.2.5.46	
SM.2.5.47	
SM.2.5.48	
SM.2.5.49	
SM.2.5.50	
	6. Breakdown by Interest Rate
SM.2.6.1	Fixed rate
SM.2.6.2	Floating rate
SM.2.6.3	Other
OSM.2.6.1	
OSM.2.6.2	
OSM.2.6.3	
OSM.2.6.4	
OSM.2.6.5	
OSM.2.6.6	
	7. Breakdown by Repayment Type
SM.2.7.1	Bullet / interest only
SM.2.7.2	Amortising
SM.2.7.3	Other
OSM.2.7.1	
OSM.2.7.2	
OSM.2.7.3	
OSM.2.7.4	
OSM.2.7.5	
OSM.2.7.6	
	8. Loan Seasoning
SM.2.8.1	Up to 12months
SM.2.8.2	≥ 12 - ≤ 24 months
SM.2.8.3	≥ 24 - ≤ 36 months
SM.2.8.4	≥ 36 - ≤ 60 months
SM.2.8.5	≥ 60 months

OSM.2.8.1		
OSM.2.8.2		
OSM.2.8.3		
OSM.2.8.4		
	9. Non-Performing Loans (NPLs)	
SM.2.9.1	% NPLs	
OSM.2.9.1		
OSM.2.9.2		
OSM.2.9.3		
OSM.2.9.4		
OSM.2.9.5		
OSM.2.9.6		
OSM.2.9.7		
	A. Residential Cover Pool	
	10. Loan Size Information	
SM.2A.10.1	Average loan size (000s)	
	By buckets (mn):	
SM.2A.10.2	DKK 0 - 2m	
SM.2A.10.3	DKK 2 - 5m	
SM.2A.10.4	DKK 5 - 20m	
SM.2A.10.5	DKK 20 - 50m	
SM.2A.10.6	DKK 50 - 100m	
SM.2A.10.7	> DKK 100m	
SM.2A.10.8		
SM.2A.10.9		
SM.2A.10.10		
SM.2A.10.11		
SM.2A.10.12		
SM.2A.10.13		
SM.2A.10.14		
SM.2A.10.15		
SM.2A.10.16		
SM.2A.10.17		
SM.2A.10.18		
SM.2A.10.19		
SM.2A.10.20		
SM.2A.10.21		
SM.2A.10.22		
SM.2A.10.23		
SM.2A.10.24		
SM.2A.10.25		
SM.2A.10.26		Total
	11. Loan to Value (LTV) Information - UNINDEXED	
SM.2A.11.1	Weighted Average LTV (%)	
CN4 2 A 44 2	By LTV buckets (mn):	
SM.2A.11.2	>0 - <=40 %	
SM.2A.11.3	>40 - <=50 %	
SM.2A.11.4	>50 - <=60 %	

SM.2A.11.5	>60 - <=70 %	
SM.2A.11.6	>70 - <=80 %	
SM.2A.11.7	>80 - <=90 %	
SM.2A.11.8	>90 - <=100 %	
SM.2A.11.9	>100%	
SM.2A.11.10		Total
OSM.2A.11.1		o/w >100 - <=110 %
OSM.2A.11.2		o/w >110 - <=120 %
OSM.2A.11.3		o/w >120 - <=130 %
OSM.2A.11.4		o/w >130 - <=140 %
OSM.2A.11.5		o/w >140 - <=150 %
OSM.2A.11.6		o/w >150 %
OSM.2A.11.7		
OSM.2A.11.8		
OSM.2A.11.9		
	12. Loan to Value (LTV) Information - IN	DEXED
SM.2A.12.1	Weighted Average LTV (%)	
	By LTV buckets (mn):	
SM.2A.12.2	>0 - <=40 %	
SM.2A.12.3	>40 - <=50 %	
SM.2A.12.4	>50 - <=60 %	
SM.2A.12.5	>60 - <=70 %	
SM.2A.12.6	>70 - <=80 %	
SM.2A.12.7	>80 - <=90 %	
SM.2A.12.8	>90 - <=100 %	
SM.2A.12.9	>100%	
SM.2A.12.10		Total
OSM.2A.12.1		o/w >100 - <=110 %
OSM.2A.12.2		o/w >110 - <=120 %
OSM.2A.12.3		o/w >120 - <=130 %
OSM.2A.12.4		o/w >130 - <=140 %
OSM.2A.12.5		o/w >140 - <=150 %
OSM.2A.12.6		o/w >150 %
OSM.2A.12.7		5, 11 255 / 1
OSM.2A.12.8		
OSM.2A.12.9		
	13. Breakdown by type	
SM.2A.13.1	Owner occupied	
SM.2A.13.2	Second home/Holiday houses	
SM.2A.13.3	Buy-to-let/Non-owner occupied	
SM.2A.13.4	Subsidised housing	
SM.2A.13.5	Agricultural	
SM.2A.13.6	Other	
OSM.2A.13.1		o/w Private rental
OSM.2A.13.2		Multi-family housing
OSM.2A.13.3	o/w Building	s under construction
OSM.2A.13.4		o/w Buildings land
OSM.2A.13.5		evant, please specify]
OSM.2A.13.6	o/w [If rele	evant, please specify]

OSM.2A.13.7 o/w [If relevant, please specing of the control of the
OSM.2A.13.8 o/w [If relevant, please specing of the content of the
OSM.2A.13.9  OSM.2A.13.10  O/w [If relevant, please speciency o/w [If relevant, please
OSM.2A.13.10  o/w [If relevant, please specients]  14. Loan by Ranking  SM.2A.14.1  1st lien / No prior ranks
14. Loan by Ranking SM.2A.14.1 1st lien / No prior ranks
SM.2A.14.1 1st lien / No prior ranks
SIVI.27 (:14.2
SM.2A.14.3 Other
OSM.2A.14.1
OSM.2A.14.2
OSM.2A.14.2 OSM.2A.14.3
15. Energy Performance information of the financed RRE
SM.2A.15.1 A
SM.2A.15.2 B
SM.2A.15.3 C
SM.2A.15.4 D
SM.2A.15.5 E
SM.2A.15.6 F
SM.2A.15.7 G
SM.2A.15.8
SM.2A.15.9 Estimated A
SM.2A.15.10 Estimated B
SM.2A.15.11 Estimated C
SM.2A.15.12 Estimated D
SM.2A.15.13 Estimated E
SM.2A.15.14 Estimated F
SM.2A.15.15 Estimated G
SM.2A.15.16
SM.2A.15.17
SM.2A.15.18 no data
SM.2A.15.19 Total
OSM.2A.15.1
OSM.2A.15.2
OSM.2A.15.3
OSM.2A.15.3  16. Primary Energy intensity (kWh/m2)
16. Primary Energy intensity (kWh/m2)
<b>16. Primary Energy intensity (kWh/m2)</b> SM.2A.16.1 < 52,5 + 1650/area (A)
16. Primary Energy intensity (kWh/m2)SM.2A.16.1< 52,5 + 1650/area (A)SM.2A.16.2< 70,0 + 2200/area (B)
16. Primary Energy intensity (kWh/m2)SM.2A.16.1< 52,5 + 1650/area (A)SM.2A.16.2< 70,0 + 2200/area (B)SM.2A.16.3< 110 + 3200/area (C)SM.2A.16.4< 150 + 4200/area (D)
16. Primary Energy intensity (kWh/m2)SM.2A.16.1< 52,5 + 1650/area (A)SM.2A.16.2< 70,0 + 2200/area (B)SM.2A.16.3< 110 + 3200/area (C)SM.2A.16.4< 150 + 4200/area (D)
16. Primary Energy intensity (kWh/m2)  SM.2A.16.1
16. Primary Energy intensity (kWh/m2)  SM.2A.16.1
16. Primary Energy intensity (kWh/m2)  SM.2A.16.1
SM.2A.16.1
SM.2A.16.1
SM.2A.16.1
16. Primary Energy intensity (kWh/m2)SM.2A.16.1< 52,5 + 1650/area (A)SM.2A.16.2< 70,0 + 2200/area (B)SM.2A.16.3< 110 + 3200/area (C)SM.2A.16.4< 150 + 4200/area (D)SM.2A.16.5< 190 + 5200/area (E)SM.2A.16.6< 240 + 6500/area (F)SM.2A.16.7> 240 + 6500/area (G)SM.2A.16.8SM.2A.16.9Estimated < 52,5 + 1650/area (A)SM.2A.16.10Estimated < 70,0 + 2200/area (B)SM.2A.16.11Estimated < 110 + 3200/area (C)SM.2A.16.12Estimated < 150 + 4200/area (D)
SM.2A.16.1
16. Primary Energy intensity (kWh/m2)SM.2A.16.1< 52,5 + 1650/area (A)SM.2A.16.2< 70,0 + 2200/area (B)SM.2A.16.3< 110 + 3200/area (C)SM.2A.16.4< 150 + 4200/area (D)SM.2A.16.5< 190 + 5200/area (E)SM.2A.16.6< 240 + 6500/area (F)SM.2A.16.7> 240 + 6500/area (G)SM.2A.16.8SM.2A.16.9Estimated < 52,5 + 1650/area (A)SM.2A.16.10Estimated < 70,0 + 2200/area (B)SM.2A.16.11Estimated < 110 + 3200/area (C)SM.2A.16.12Estimated < 150 + 4200/area (D)

SM.2A.16.16 SM.2A.16.17	
SM.2A.16.18	no data
SM.2A.16.19	Total
OSM.2A.16.1	
OSM.2A.16.2	
	17. Property Age Structure
SM.2A.17.1	older than 1919
SM.2A.17.2	1919 - 1945
SM.2A.17.3	1945 - 1960
SM.2A.17.4	1961 - 1970
SM.2A.17.5	1971 - 1980
SM.2A.17.6	1981 - 1990
SM.2A.17.7	1991 - 2000
SM.2A.17.8	2001 - 2005
SM.2A.17.9	2006 and later
SM.2A.17.10	no data
SM.2A.17.11	Total
OSM.2A.17.1	
	18. Dwelling type
SM.2A.18.1	House, detached or semi-detached
SM.2A.18.2	Flat or Apartment
SM.2A.18.3	Bungalow
SM.2A.18.4	Terraced House
SM.2A.18.5	Multifamily House
SM.2A.18.6	Land Only
SM.2A.18.7	other
SM.2A.18.8	Total
OSM.2A.18.1	
O31V1.ZA.10.1	
03W1.2A.10.1	19. New Residential Property
SM.2A.19.1	19. New Residential Property  New Proprety
SM.2A.19.1 SM.2A.19.2 SM.2A.19.3	New Proprety Existing Property other
SM.2A.19.1 SM.2A.19.2 SM.2A.19.3 SM.2A.19.4	New Proprety Existing Property other no data
SM.2A.19.1 SM.2A.19.2 SM.2A.19.3 SM.2A.19.4 SM.2A.19.5	New Proprety Existing Property other
SM.2A.19.1 SM.2A.19.2 SM.2A.19.3 SM.2A.19.4 SM.2A.19.5 OSM.2A.19.1	New Proprety Existing Property other no data
SM.2A.19.1 SM.2A.19.2 SM.2A.19.3 SM.2A.19.4 SM.2A.19.5 OSM.2A.19.1	New Proprety Existing Property other no data
SM.2A.19.1 SM.2A.19.2 SM.2A.19.3 SM.2A.19.4 SM.2A.19.5 OSM.2A.19.1 OSM.2A.19.2	New Proprety Existing Property other no data
SM.2A.19.1 SM.2A.19.2 SM.2A.19.3 SM.2A.19.4 SM.2A.19.5 OSM.2A.19.1	New Proprety Existing Property other no data
SM.2A.19.1 SM.2A.19.2 SM.2A.19.3 SM.2A.19.4 SM.2A.19.5 OSM.2A.19.1 OSM.2A.19.2	New Proprety Existing Property other no data
SM.2A.19.1 SM.2A.19.2 SM.2A.19.3 SM.2A.19.4 SM.2A.19.5 OSM.2A.19.1 OSM.2A.19.2 OSM.2A.19.3	New Proprety Existing Property other no data
SM.2A.19.1 SM.2A.19.2 SM.2A.19.3 SM.2A.19.4 SM.2A.19.5 OSM.2A.19.1 OSM.2A.19.2 OSM.2A.19.3 OSM.2A.19.4 OSM.2A.19.5	New Proprety Existing Property other no data
SM.2A.19.1 SM.2A.19.2 SM.2A.19.3 SM.2A.19.4 SM.2A.19.5 OSM.2A.19.1 OSM.2A.19.2 OSM.2A.19.3 OSM.2A.19.4 OSM.2A.19.5 OSM.2A.19.5 OSM.2A.19.6 OSM.2A.19.7	New Proprety Existing Property other no data
SM.2A.19.1 SM.2A.19.2 SM.2A.19.3 SM.2A.19.4 SM.2A.19.5 OSM.2A.19.1 OSM.2A.19.2 OSM.2A.19.3 OSM.2A.19.4 OSM.2A.19.5 OSM.2A.19.5 OSM.2A.19.6 OSM.2A.19.7 OSM.2A.19.8 OSM.2A.19.9	New Proprety Existing Property other no data
SM.2A.19.1 SM.2A.19.2 SM.2A.19.3 SM.2A.19.4 SM.2A.19.5 OSM.2A.19.1 OSM.2A.19.2 OSM.2A.19.3 OSM.2A.19.4 OSM.2A.19.5 OSM.2A.19.5 OSM.2A.19.6 OSM.2A.19.7	New Proprety Existing Property other no data
SM.2A.19.1 SM.2A.19.2 SM.2A.19.3 SM.2A.19.4 SM.2A.19.5 OSM.2A.19.1 OSM.2A.19.2 OSM.2A.19.3 OSM.2A.19.4 OSM.2A.19.5 OSM.2A.19.6 OSM.2A.19.7 OSM.2A.19.7 OSM.2A.19.9 OSM.2A.19.9 OSM.2A.19.10 OSM.2A.19.11	New Proprety Existing Property other no data
SM.2A.19.1 SM.2A.19.2 SM.2A.19.3 SM.2A.19.4 SM.2A.19.5 OSM.2A.19.1 OSM.2A.19.2 OSM.2A.19.3 OSM.2A.19.4 OSM.2A.19.5 OSM.2A.19.6 OSM.2A.19.7 OSM.2A.19.7 OSM.2A.19.9 OSM.2A.19.9 OSM.2A.19.10	New Proprety Existing Property other no data
SM.2A.19.1 SM.2A.19.2 SM.2A.19.3 SM.2A.19.4 SM.2A.19.5 OSM.2A.19.1 OSM.2A.19.2 OSM.2A.19.3 OSM.2A.19.4 OSM.2A.19.5 OSM.2A.19.6 OSM.2A.19.7 OSM.2A.19.7 OSM.2A.19.9 OSM.2A.19.9 OSM.2A.19.10 OSM.2A.19.11	New Proprety Existing Property other no data
SM.2A.19.1 SM.2A.19.2 SM.2A.19.3 SM.2A.19.4 SM.2A.19.5 OSM.2A.19.1 OSM.2A.19.2 OSM.2A.19.3 OSM.2A.19.4 OSM.2A.19.5 OSM.2A.19.6 OSM.2A.19.7 OSM.2A.19.7 OSM.2A.19.9 OSM.2A.19.10 OSM.2A.19.11 OSM.2A.19.11 OSM.2A.19.13 OSM.2A.19.13	New Proprety Existing Property other no data
SM.2A.19.1 SM.2A.19.2 SM.2A.19.3 SM.2A.19.4 SM.2A.19.5 OSM.2A.19.1 OSM.2A.19.2 OSM.2A.19.3 OSM.2A.19.4 OSM.2A.19.5 OSM.2A.19.6 OSM.2A.19.7 OSM.2A.19.7 OSM.2A.19.9 OSM.2A.19.10 OSM.2A.19.11 OSM.2A.19.11	New Proprety Existing Property other no data

OSM.2A.19.16
OSM.2A.19.17
OSM.2A.19.18
OSM.2A.19.19
OSM.2A.19.20
OSM.2A.19.21
OSM.2A.19.22
OSM.2A.19.23
OSM.2A.19.24
OSM.2A.19.25
OSM.2A.19.26
OSM.2A.19.27
OSM.2A.19.28
OSM.2A.19.29
OSM.2A.19.30
OSM.2A.19.31
OSM.2A.19.32
OSM.2A.19.33
OSM.2A.19.34
OSM.2A.19.35
OSM.2A.19.36
OSM.2A.19.37
OSM.2A.19.38
OSM.2A.19.39
OSM.2A.19.40
OSM.2A.19.41
OSM.2A.19.42
OSM.2A.19.43
OSM.2A.19.44
OSM.2A.19.45
OSM.2A.19.46
OSM.2A.19.47
OSM.2A.19.48
OSM.2A.19.49
OSM.2A.19.50

SM.2B.20.1

# B. Sustainable Commercial Cover Pool

# **20. Loan Size Information**Average loan size (000s)

	By buckets (mn):
SM.2B.20.2	DKK 0 - 2m
SM.2B.20.3	DKK 2 - 5m
SM.2B.20.4	DKK 5 - 20m
SM.2B.20.5	DKK 20 - 50m
SM.2B.20.6	DKK 50 - 100m
SM.2B.20.7	> DKK 100m
SM.2B.20.8	
SM.2B.20.9	
SM.2B.20.10	
SM.2B.20.11	

```
SM.2B.20.12
SM.2B.20.13
SM.2B.20.14
SM.2B.20.15
SM.2B.20.16
SM.2B.20.17
SM.2B.20.18
SM.2B.20.19
SM.2B.20.20
SM.2B.20.21
SM.2B.20.22
SM.2B.20.23
SM.2B.20.24
SM.2B.20.25
SM.2B.20.26
                                              Total
                         21. Loan to Value (LTV) Information - UNINDEXED
SM.2B.21.1
                                    Weighted Average LTV (%)
                                       By LTV buckets (mn):
SM.2B.21.2
                                           >0 - <=40 %
                                          >40 - <=50 %
SM.2B.21.3
SM.2B.21.4
                                          >50 - <=60 %
SM.2B.21.5
                                          >60 - <=70 %
SM.2B.21.6
                                          >70 - <=80 %
SM.2B.21.7
                                          >80 - <=90 %
SM.2B.21.8
                                          >90 - <=100 %
SM.2B.21.9
                                             >100%
SM.2B.21.10
                                                                              Total
                                                                o/w >100 - <=110 %
OSM.2B.21.1
                                                                o/w >110 - <=120 %
OSM.2B.21.2
OSM.2B.21.3
                                                                 o/w >120 - <=130 %
                                                                o/w >130 - <=140 %
OSM.2B.21.4
                                                                 o/w >140 - <=150 %
OSM.2B.21.5
                                                                        o/w >150 %
OSM.2B.21.6
OSM.2B.21.7
OSM.2B.21.8
OSM.2B.21.9
                           22. Loan to Value (LTV) Information - INDEXED
SM.2B.22.1
                                    Weighted Average LTV (%)
                                       By LTV buckets (mn):
SM.2B.22.2
                                           >0 - <=40 %
SM.2B.22.3
                                          >40 - <=50 %
SM.2B.22.4
                                          >50 - <=60 %
SM.2B.22.5
                                          >60 - <=70 %
SM.2B.22.6
                                          >70 - <=80 %
SM.2B.22.7
                                          >80 - <=90 %
SM.2B.22.8
                                          >90 - <=100 %
SM.2B.22.9
                                             >100%
SM.2B.22.10
                                                                              Total
```

OSM.2B.22.1	o/w >100 - <=110 %
OSM.2B.22.1	o/w >110 - <=120 %
OSM.2B.22.2	o/w >110 - <-120 %
	0/w >120 - <-130 % 0/w >130 - <=140 %
OSM.2B.22.4	
OSM.2B.22.5	o/w >140 - <=150 %
OSM.2B.22.6	o/w >150 %
OSM.2B.22.7	
OSM.2B.22.8	
OSM.2B.22.9	
	23. Breakdown by Type
SM.2B.23.1	Retail
SM.2B.23.2	Office
SM.2B.23.3	Hotel/Tourism
SM.2B.23.4	Shopping malls
SM.2B.23.5	Industry
SM.2B.23.6	Agriculture
SM.2B.23.7	Other commercially used
SM.2B.23.8	Hospital
SM.2B.23.9	School
SM.2B.23.10	other RE with a social relevant purpose
SM.2B.23.11	Land
SM.2B.23.12	Property developers / Bulding under construction
SM.2B.23.13	Other
OSM.2B.23.1	o/w Cultural purposes
OSM.2B.23.2	o/w [If relevant, please specify]
OSM.2B.23.3	o/w [If relevant, please specify]
OSM.2B.23.4	o/w [If relevant, please specify]
OSM.2B.23.5	o/w [If relevant, please specify]
OSM.2B.23.6	o/w [If relevant, please specify]
OSM.2B.23.7	o/w [If relevant, please specify]
OSM.2B.23.8	o/w [If relevant, please specify]
OSM.2B.23.9	o/w [If relevant, please specify]
OSM.2B.23.10	o/w [If relevant, please specify]
OSM.2B.23.11	o/w [If relevant, please specify]
OSM.2B.23.12	o/w [If relevant, please specify]
OSM.2B.23.13	o/w [If relevant, please specify]
OSM.2B.23.14	o/w [If relevant, please specify]
	24. EPC Information of the financed CRE
SM.2B.24.1	A
SM.2B.24.2	В
SM.2B.24.3	C
SM.2B.24.4	D
SM.2B.24.5	E
SM.2B.24.6	F
SM.2B.24.7	G
SM.2B.24.8	
SM.2B.24.9	Estimated A
SM.2B.24.10	Estimated B
SM.2B.24.11	Estimated C
SM.2B.24.12	Estimated D

SM.2B.24.13	Estimated E
SM.2B.24.14	Estimated F
SM.2B.24.15	Estimated G
SM.2B.24.16	
SM.2B.24.17	
SM.2B.24.18	no data
SM.2B.24.19	Total
OSM.2B.24.1	
OSM.2B.24.2	
OSM.2B.24.3	
	25. Average energy use intensity (kWh/m2)
SM.2B.25.1	< 52,5 + 1650/area (A)
SM.2B.25.2	< 70,0 + 2200/area (B)
SM.2B.25.3	< 110 + 3200/area (C)
SM.2B.25.4	< 150 + 4200/area (D)
SM.2B.25.5	< 190 + 5200/area (E)
SM.2B.25.6	< 240 + 6500/area (F)
SM.2B.25.7	> 240 + 6500/area (G)
SM.2B.25.8	
SM.2B.25.9	Estimated < 52,5 + 1650/area (A)
SM.2B.25.10	Estimated < 70,0 + 2200/area (B)
SM.2B.25.11	Estimated < 110 + 3200/area (C)
SM.2B.25.12	Estimated < 150 + 4200/area (D)
SM.2B.25.13	Estimated < 190 + 5200/area (E)
SM.2B.25.14	Estimated < 240 + 6500/area (F)
SM.2B.25.15	Estimated > 240 + 6500/area (G)
SM.2B.25.16	
SM.2B.25.17	
SM.2B.25.18	no data
SM.2B.25.19	Total
	26. CRE Age Structure
SM.2B.26.1	older than 1919
SM.2B.26.2	1919 - 1945
SM.2B.26.3	1945 - 1960
SM.2B.26.4	1961 - 1970
SM.2B.26.5	1971 - 1980
SM.2B.26.6	1981 - 1990
SM.2B.26.7	1991 - 2000
SM.2B.26.8	2001 - 2005
SM.2B.26.9	2006 and later
SM.2B.26.10	no data
SM.2B.26.11	Total
	27. New Commercial Property
SM.2B.27.1	New property
SM.2B.27.2	Existing property
SM.2B.27.3	other
SM.2B.27.4	no data
SM.2B.27.5	Total

# **Optional Sustainable Mortgage Data**

DKK

Inortgage program
on of the mortgage stock
er Pool
er Pool

al mortgage program	
Nominal (mn)	Number of loans
40.215,0	11.397
5.698,0	1.255
1.635,0	16
47.548,0	12.668,0

# ction of the mortgage stock

#### Nominal (mn)

37.057,0

10.492,0

47.549,0

Residential Loans	Commercial Loans
12095	573

% Residential Loans	% Commercial Loans
6,0%	30,0%

% Residential Loans	% Commercial Loans
<u>100,0%</u>	<u>100,0%</u>
100,0%	100,0%

<u>0,0%</u>

% Residential Loans	% Commercial Loans
23,5%	13,1%
44,6%	54,4%
5,5%	3,7%
10,6%	8,7%
15,8%	20,1%

% Residential Loans	% Commercial Loans
0,1%	0,0%
99,9%	100,0%
0,0%	0,0%

% Residential Loans	% Commercial Loans
55,8%	52,4%
44,2%	47,6%

% Residential Loans	% Commercial Loans
16,4%	12,3%
6,4%	10,6%
11,7%	8,5%
12,1%	3,5%
53,4%	65,1%

% Residential Loans	% Commercial Loans
0,5%	13,2%

Nominal	Number of Loans
3.063,8	
7.743,1	7.315
11.213,4	3.975
4.969,3	575
3.879,5	141
3.639,9	54
5.612,0	35

37.057,2	12.095,0
Nominal	Number of Loans
ND1	
ND1	ND1
ND1	ND1
ND1	ND1

ND1	ND1
ND1	ND1
0,0	0

Nominal	Number of Loans
54,0%	
25.666,4	
4.523,6	
3.275,4	
1.845,8	
681,8	
304,2	
308,9	
451,1	
37.057,2	0,0

# % Residential Loans

71,4%

0,1%

28,5%

#N/A

#N/A

# % Residential Loans

Nominal (mn)	Number of dwellings
22.677,0	4.861
8.682,0	3.741
1.149,0	737
863,0	526
212,0	156
51,0	40
3,0	6
909,0	170
50,0	22
1.404,0	996
572,0	438
68,0	49
24,0	6
1,0	1
394,0	18
37.059,0	11.767,0

Nominal (mn)	Number of dwellings
22.677,0	4.861
8.682,0	3.741
1.149,0	737
863,0	526
212,0	156
51,0	40
3,0	6
909,0	170
50,0	22
1.404,0	996
572,0	438
68,0	49
24,0	6
1,0	1

394,0	18
37.059,0	11.767

Nominal (mn)	Number of dwellings
1.269,0	393
761,0	375
1.445,0	727
1.893,0	1.019
1.510,0	893
966,0	855
611,0	289
1.627,0	696
26.583,0	6.502
394,0	18
37.059,0	11.767,0
Nominal (mn)	Number of dwellings
9.703,0	3.731
19.896,0	3.654
6.149,0	4.091
1.310,0	291
37.058,0	11.767
Nominal (mn)	Number of dwellings
15.316,0	2.860
21.347,0	8.889
394,0	18
37.057,0	11.767

Nominal	Number of Loans
18.310,0	
70,8	86,0
273,2	124,0
1.786,8	238,0
1.592,7	68,0
1.747,0	28,0
5.021,0	29,0

# 10.491.5

<del>3</del> 1,5	10.491,5
inal Number of Loans	Nominal
)%	48,0%
9,1	8.149,1
5,9	1.305,9
.,7	584,7
,5	203,5
,5	104,5
.6	54,6
4	28,4
.8	60,8
91,5	10.491,5

Nominal	Number of Loans
[Mark as ND1 if not relevant]	
[Mark as ND1 if not relevant]	[Mark as ND1 if not relevant]
[Mark as ND1 if not relevant]	[Mark as ND1 if not relevant]
[Mark as ND1 if not relevant]	[Mark as ND1 if not relevant]
[Mark as ND1 if not relevant]	[Mark as ND1 if not relevant]
[Mark as ND1 if not relevant]	[Mark as ND1 if not relevant]
[Mark as ND1 if not relevant]	[Mark as ND1 if not relevant]
[Mark as ND1 if not relevant]	[Mark as ND1 if not relevant]
[Mark as ND1 if not relevant]	[Mark as ND1 if not relevant]
0,0	0

#### % Commercial loans

32,0%

7,8%

4,6%

55,7%

#N/A

#N/A

#N/A

Nominal (mn)	Number of CRE
4997	183
3860	307
0	0
0	0
0	0
0	0
0	0
0	0
0	0
0	0
0	0
0 0 0 0 0	0 0 0 0 0 0

0	0
0	0
0	0
1635	8
10.492,0	498

Nominal (mn)	Number of dwellings
4.997,0	183
3.860,0	307
0,0	0
0,0	0
0,0	0
0,0	0
0,0	0
0,0	0
0,0	0
0,0	0
0,0	0
0,0	0
0,0	0
0,0	0
1.635,0	8
10 402 0	498
10.492,0	450
Nominal (mn)	Number of CRE
Nominal (mn)	Number of CRE
Nominal (mn) 610	Number of CRE 12
Nominal (mn) 610 201	Number of CRE 12 15
Nominal (mn) 610 201 13	Number of CRE  12  15  5
Nominal (mn) 610 201 13 1050	Number of CRE  12  15  5  42
Nominal (mn) 610 201 13 1050 225	Number of CRE  12  15  5  42  11
Nominal (mn) 610 201 13 1050 225 1130	Number of CRE  12 15 5 42 11 103
Nominal (mn) 610 201 13 1050 225 1130 738	Number of CRE  12 15 5 42 11 103 12
Nominal (mn) 610 201 13 1050 225 1130 738 504	Number of CRE  12 15 5 42 11 103 12 52
Nominal (mn) 610 201 13 1050 225 1130 738 504 4387	Number of CRE  12 15 5 42 11 103 12 52 238
Nominal (mn) 610 201 13 1050 225 1130 738 504 4387 1635 10.493,0	Number of CRE  12 15 5 42 11 103 12 52 238 8 498
Nominal (mn)  610  201  13  1050  225  1130  738  504  4387  1635  10.493,0  Nominal (mn)	12 15 5 42 11 103 12 52 238 8 498  Number of dwellings
Nominal (mn) 610 201 13 1050 225 1130 738 504 4387 1635 10.493,0  Nominal (mn) 1019	Number of CRE  12 15 5 42 11 103 12 52 238 8 498  Number of dwellings 50
Nominal (mn)  610  201  13  1050  225  1130  738  504  4387  1635  10.493,0  Nominal (mn)	12 15 5 42 11 103 12 52 238 8 498  Number of dwellings
Nominal (mn)  610  201  13  1050  225  1130  738  504  4387  1635  10.493,0   Nominal (mn)  1019  7838	Number of CRE  12 15 5 42 11 103 12 52 238 8 498  Number of dwellings 50 440
Nominal (mn) 610 201 13 1050 225 1130 738 504 4387 1635 10.493,0  Nominal (mn) 1019	Number of CRE  12 15 5 42 11 103 12 52 238 8 498  Number of dwellings 50

# **HTT 2021**



#### % Nominal (mn) to total mortgage program

9,7%

1,4%

0,4%

11,4%

#### % Total sustainable Mortgages

77,9%

22,1%

0,0%

100%

0,0%

0,0%

0,0%

0,0%

0,0%

0,0%

0,0%

0,0%

#### **Total sustainable Mortgages**

12.668

# % Total Sustainable Mortgages

8,0%

# % Total Sustainable Mortgages

#### % Total Mortgages

21,2%

46,8%

5,1%

10,2%

16,7%

# % Total Mortgages

0,1%

99,9%

0,0%

# % Total Mortgages

55,1%

44,9%

# % Total Mortgages

15,5%

7,4%

10,9%

10,2%

# % Total Mortgages

1,6%

# % Residential Loans

20,9%

30,3%

13,4%

10,5%

9,8%

15,1%

#### % Residential Loans

69,3%

12,2%

8,8%

5,0%

1,8%

0,8%

0,8%

1,2%

# % Residential Loans 61,2% 23,4% 3,1% 2,3% 0,6% 0,1% 0,0% 2,5% 0,1% 3,8% 1,5% 0,2% 0,1% 0,0% 1,1% 6,6%

# 61,2% 23,4% 3,1% 2,3% 0,6% 0,1% 0,0% 2,5% 0,1% 3,8% 1,5% 0,2% 0,1% 0,0%

% Residential Loans

1,1% 100,0%

# % Residential Loans

3,4%

2,1%

3,9%

5,1%

4,1%

2,6%

1,6%

4,4%

71,7%

1,1%

100,0%

#### % Residential Loans

26,2%

53,7%

16,6%

3,5%

100,0%

#### % Residential Loans

41,3%

57,6%

1,1%

#### % Commercial Loans

0,7%

2,6%

17,0%

15,2%

16,7%

47,9%

#### 100,0%

# % Commercial Loans

77,7%
12,4%
5,6%
1,9%
1,0%
0,5%
0,3%
0,6%
100,0%

#### % Commercial Loans

# % Commercial Loans

47,6%

36,8%

0,0%

0,0%

0,0%

0,0%

0,0%

0,0%

0,0%

0,0%

0,0% 0,0% 0,0%

15,6% 100,0%

#### % Commercial Loans

47,6%

36,8%

0,0%

0,0%

0,0%

0,0%

0,0%

0,0%

0,0%

0,0%

0,0%

0,0%

0,0%

0,0%

15,6%

100,0%

#### % Commercial Loans

5,8%

1,9%

0,1%

10,0%

2,1%

10,8%

7,0%

4,8%

41,8% 15,6%

100,0%

#### % Commercial Loans

9,7%

#### % No. of Loans to total mortgage program

5,4%

0,6%

0,0%

ı		
ı		

# % No. of Loans

60,5%

32,9%

4,8%

1,2%

0,4%

0,3%

0,0%

% No. of Loans

# % No. of Dwellings

41,3%

31,8%

6,3%

4,5%

1,3%

0,3%

0,1%

1,4%

0,2%

8,5%

3,7%

0,4%

0,1%

0,0%

0,2%

12,8%

# % No. of Dwellings

41,3%

31,8%

6,3%

4,5%

1,3%

0,3%

0,1%

1,4%

0,2%

8,5%

3,7%

0,4%

0,1%

0,2% 100,0%

# % No. of dwellings

3,3%

3,2%

6,2%

8,7%

7,6%

7,3%

2,5%

5,9%

55,3%

0,2%

100,0%

# % No. of dwellings

31,7%

31,1%

34,8%

2,5%

100,0%

# % No. of dwellings

24,3%

75,5%

0,2%

% No. of Loans

0,0%

% No. of Loans

0,0%

% No. of Loans

# % No. of CRE

36,7%

61,6%

0,0%

0,0%

0,0%

0,0%

0,0%

0,0%

0,0%

0,0%

0,0%

0,0%

0,0%

1,6%

100,0%

# % No. of CRE

36,7%

61,6%

0,0%

0,0%

0,0%

0,0%

0,0%

0,0%

0,0%

0,0% 0,0%

0,0%

0,0%

0,0%

1,6%

100,0%

#### % No. of CRE

2,4%

3,0%

1,0%

8,4%

2,2%

20,7%

2,4%

10,4%

47,8%

1,6%

100,0%

# % No. of CRE

10,0%

88,4%

1,6%

# **Temporary tab Harmonised Transparenc**

### **Reporting in Domestic Currency**

#### **CONTENT OF Temporary**

Share of assets affected by payment holidays
 Additional information on the cover pool section affe

#### 1. Share of cover assets affected at the time of reporting

#### 1. Breakdown of payment holiday


COV.1.1.1 OCOV.1.1.2 OCOV.1.1.3 payment holiday granted

#### 2. Additional information on the cover pool section affect

1. types of granted payment holiday (original duration)

#### in % nominal (mn) of affected notional amount to total cover pool

COV.2.1.1	principal & interest deferred
COV.2.1.2	principal deferred
COV.2.1.3	other
COV.2.1.4	Total payment holiday
OCOV.2.1.5	o/w [if relevant, please specify]
OCOV.2.1.6	o/w [if relevant, please specify]
OCOV.2.1.7	o/w [if relevant, please specify]
OCOV.2.1.8	o/w [if relevant, please specify]



# y Template - Optional COVID 19 impact

[Please insert currency]

#### Tab

caused by COVID 19
ected by payment holidays

## by payment holidays caused exclusively by COVID 19

Nominal (mn)Number of loans[For completion][For completion]

# ted by payment holidays

1 month

[For completion] [For completion]
[For completion] [For completion]
[For completion] 0,0% 0,0%

2 months

# **HTT 2021**

For further information concerning the nation-specific dispositions regarging the impact of the Covid 19 outbreak on cover pools, please refer to the:

# Optional further information at issuer/e

[For completion]

Can the COVID-19 related payment holiday loans remain part of the cover pool?

% Nominal (mn) to total cover pool

3 months	4 to 6 months
[For completion]	[For completion]
[For completion]	[For completion]
[For completion]	[For completion]
0,0%	0,0%

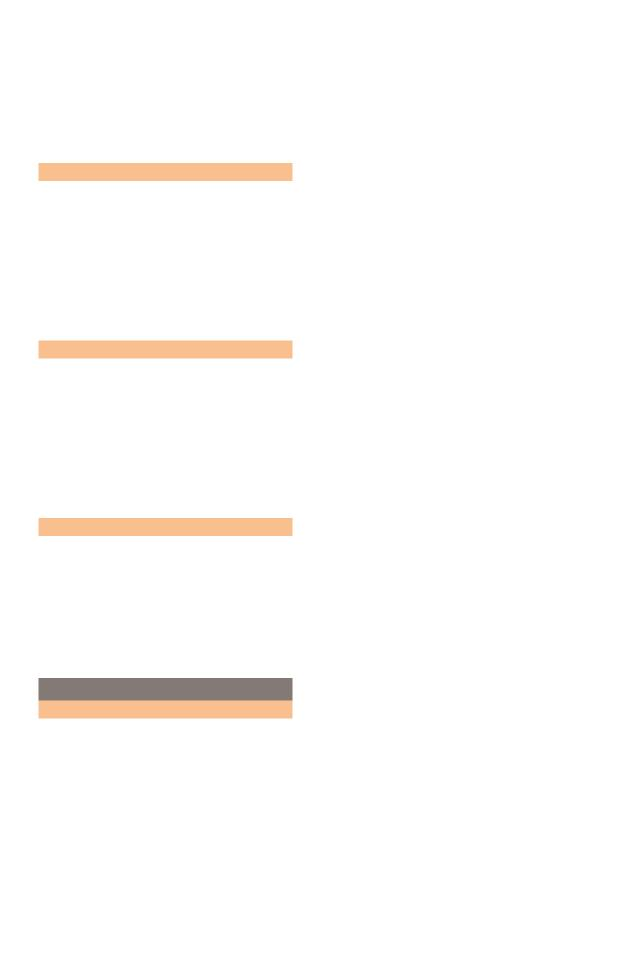
#### COVID-19: EMF-ECBC Response

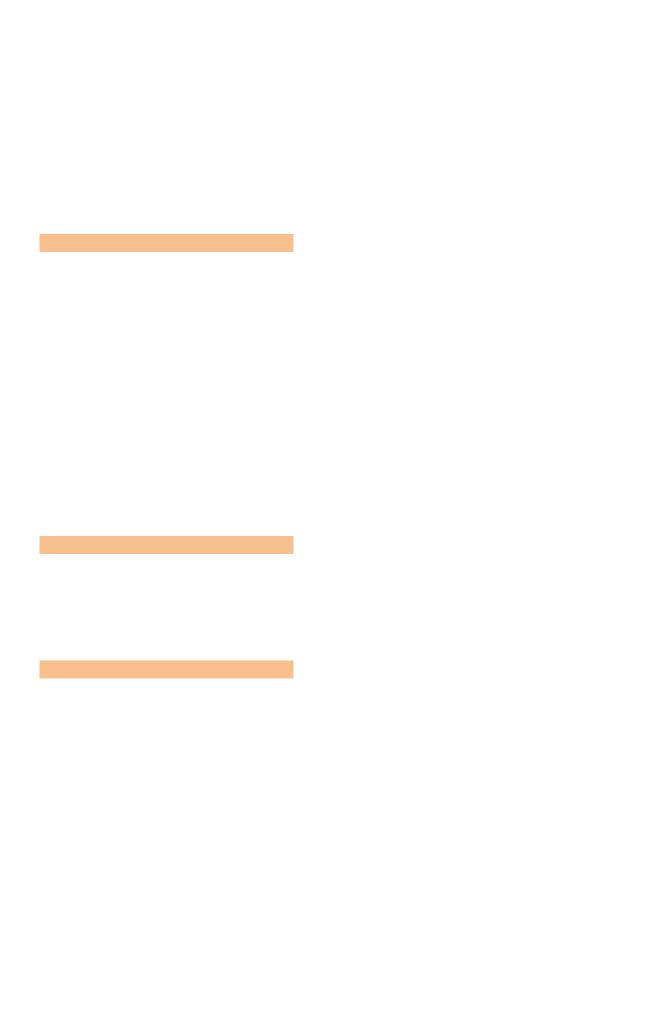
# country level

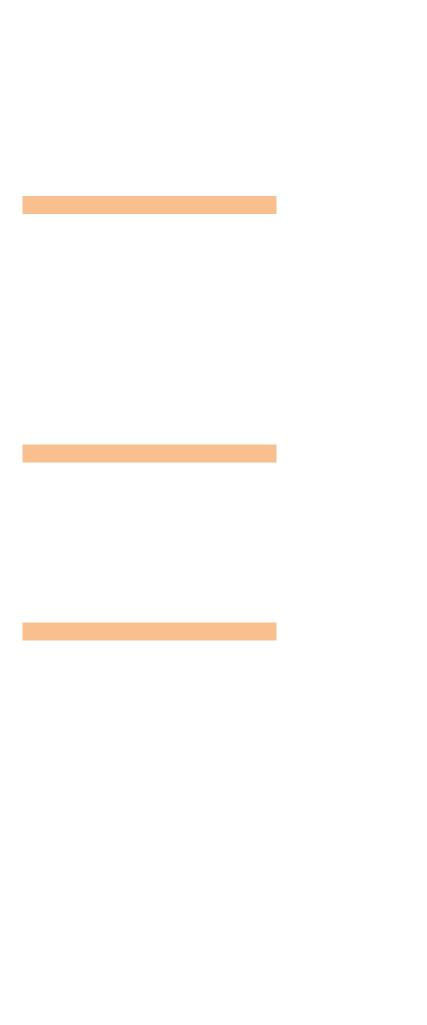
[YES/NO] (cancel what is not relevant)

% No. of Loans to total cover pool

over 6 months	total
[For completion]	0,0%
[For completion]	0,0%
[For completion]	0,0%
0,0%	0,0%
	0,0%
	0,0%
	0,0%
	0.0%









# C. Harmonised Transparency Template - Glossary

# HTT 2021

The definitions below reflect the national specificities

Field Number	1. Glossary - Standard Harmonised Items	Definition
HG.1.1 HG.1.2 HG.1.3	OC Calculation: Actual OC Calculation: Legal minimum OC Calculation: Committed	Total value of cover pool subtracted nominal value of covered bonds Minimum legal required OC of RWA ND2
		Index Loans: These are loans where instalments and outstanding debt are adjusted with the development of an index which typically reflects trends in consumer prices. The loan type was introduced in Denmark in 1982, All Danish index loans have index semi-annual payment dates (January 1st and July 1st). Index loans are offered as cash loans. The maturity depends on the loan type. Especially the maturity for subsidized housing depends on the size of the future inflation rate.
		Fixed-rate loans:  The long-term – typically 30-year – fixed-rate, callable loan is considered the most traditional mortgage loan. With this loan, the borrower knows in advance the fixed repayments throughout the term of the loan. The long-term fixed-rate mortgage loan has a prepayment option which may be exercised in two ways, i.e. the borrowers may prepay their outstanding debt at a price of 100 (par) or the borrowers may purchase the underlying bonds in the financial markets and deliver them to the mortgage bank. This loan type is also offered with interest-only periods.
	Interest Rate Types	Adjustable Rate Mortgages:  Adjustable-rate mortgages (ARMs) were introduced in 1996 and the main advantage of ARMs is that interest rates are generally lower than those of fixed-rate loans when raised. The interest rate is generally reset at a frequency of 1, 3, 5 or 10 years and the underlying bonds are replaced by new bonds. The yield of the new bonds determines the loan rate for the period until the next interest rate reset. The lower initial loan rate should therefore be weighed against the risk that it will increase during the loan term. An ARM may be prepaid at a price of 100 in connection with each interest rate reset. Alternatively, the borrower may prepay the loan by purchasing the bonds on market terms – as with all mortgage loans. This loan type is also offered with interest-only periods.
		Money market based loans: The loan rate changes at generally three or six months. In addition, this loan type differs from ARMs as this interest rate depends on a reference rate, ie an interest rate determined in another market. The reference rate of DRK-denominated loans is CIBOR (Copenhagen Interbank Offered Rate) or CITA (Copenhagen Interbank Tomorrow/Next Average), an interest rate which is quoted daily by NASDAQ. This loan type is also offered with interest-only periods.
		Non Capped floaters: These are loans where the rate changes at generally three or six months. The reference rate of DKK-denominated loans is CIBCR (Copenhagen Interbank Offered Rate) or CITA (Copenhagen Interbank Tomorrow/Next Average), an interest rate which is quoted daily by OMX NASDAQ. Capped floaters: It is possible to get a loan with a floating interest rate which cannot exceed a certain level (cap). In this way, the borrower hedges against major interest rate increases. If a loan has a cap of 6%, then the interest rate can never be higher than 6%. The loan rate will track Cibor (or Euribor / Cita), as long as it does not exceed 6%. A floating-rate loan may be prepaid in two ways: either at an agreed price – typically 100 or 105 – or the borrower may buy the underlying bonds at market price.
HG.1.4		Other: Any other loan types, which not comply with the above mentioned.
HG.1.5	Residual Life Buckets of Cover assets [i.e. how is the contractual and/or expected residual life defined? What assumptions eg, in terms of prepayments? etc.]	Only contratual maturity is relevant and reported. Early repayments happens at borrowes discretion is among other thing depending on interest rate developments and cannot be anticipated by issuer.
	Maturity Buckets of Covered Bonds [i.e. how is the contractual and/or expected maturity defined? What maturity structure (hard bullet, soft bullet, conditional pass through)? Under what conditions/circumstances? Etc.]	Only contratual maturity is relevant and reported. Early repayments happens at borrowes discretion is among other thing depending on interest rate developments and cannot be anticipated by issuer.
HG.1.6	•	LTV is reportet continuously. The loans are distributed from the start ltv of the loan to the marginal ltv. This means that, if the loan is first rank, it is distributed
HG.1.7	LTVs: Definition	proportionaly by bracket size from 0 to the marginal
HG.1.8	LTVs: Calculation of property/shipping value  LTVs: Applied property/shipping valuation techniques, including whether use of index, Automated Valuation	
HG.1.9	Model (AVM) or on-site audits	
HG.1.10	LTVs: Frequency and time of last valuation	Minimum once pr. year for commercial properties. Minimum once every third year for owner occupied.
HG.1.11	Explain how mortgage types are defined whether for residential housing, multi-family housing, commercial real estate, etc. Same for shipping where relecvant	The Danish FSA sets guidelines for the grouping of property in categories. Property type is determined by its primary use.
	Hedging Strategy (please explain how you address interest rate and currency risk)	[For completion]
HG.1.12 HG.1.13	Non-performing loans	A loan is categorised as non-performing when a borrower neglects a payment failing to pay instalments and / or interests.
HG.1.13	Sustainability - strategy pursued in the cover pool	dan is caregorised as non-performing when a contower neglects a payment raining to pay installments and / or interests.
HG.1.15	Subsidised Housing (definitions of affordable, social housing)	
HG.1.16	New Property and Existing Property	
HG.1.17		
OHG.1.1	NPV assumptions (when stated)	
OHG.1.2 OHG.1.3		
OHG.1.3 OHG.1.4		
OHG.1.5		
	2. Glossary - ESG items (optional)	Definition
HG.2.1	Sustainability - strategy pursued in the cover pool	
HG.2.2	Subsidised Housing (definitions of affordable, social housing)	



HG.2.3	New Property and Existing Property		
OHG.2.1			
OHG.2.2			
OHG.2.3			
OHG.2.4			
OHG.2.5			
OHG.2.6			
OHG.2.7			
OHG.2.8			
OHG.2.9			
OHG.2.10			
OHG.2.11			
OHG.2.12			
	3. Reason for No Data	Value	
HG.3.1	Not applicable for the jurisdiction	ND1	
HG.3.2	Not relevant for the issuer and/or CB programme at the present time	ND2	
HG.3.3	Not available at the present time	ND3	
OHG.3.1			
OHG.3.2			
OHG.3.3			
	4. Glossary - Extra national and/or Issuer Items	Definition	
HG.4.1	Other definitions deemed relevant		
OHG.4.1			
OHG.4.2			
OHG.4.3			
OHG.4.4			
OHG.4.5			

# ECBC National Label Transparancy Template (NTT) for Danish Issuers



Issuer:Realkredit Danmark A/SIssuer type:Specialized mortgage bank

Cover pool setup:

Cover pool:

Homepage:

Format of template:

Frequency of update:

Published:

Data per:

Single cover pool (SDRO)

Capital Centre T

www.rd.dk/investor

Excel and PDF

Quarterly

Quarterly

QUarterly

QUarterly

QUarterly

QUarterly

# **ECBC Label Template: Contents**

As of End Q2 2021



#### Specialised finance institutes

General Issuer Detail

General Issuer Detail

**Cover Pool Information** 

G1.1 General cover pool information

G2 **Outstanding CBs** 

G2.1a-f Cover assets and maturity structure

Interest and currency risk G2.2

G3 Legal ALM (balance principle) adherence

G4 Additional characteristics of ALM business model for issued CBs

M1/B1 Number of loans by property category M2/B2 Lending by property category, DKKbn

M3/B3 Lending, by loan size, DKKbn M4a/B4a

Lending, by-loan to-value (LTV), current property value, DKKbn M4h/R4h Lending, by-loan to-value (LTV), current property value, Per cent

M4c/B4c Lending, by-loan to-value (LTV), current property value, DKKbn ("Sidste krone") M4d/B4d Lending, by-loan to-value (LTV), current property value, Per cent ("Sidste krone")

M5/B5 Lending by region, DKKbn

M6/B6 Lending by loan type - IO Loans, DKKbn

M7/B7 Lending by loan type - Repayment Loans / Amortizing Loans, DKKbn

M8/B8 Lending by loan type - All loans, DKKbn

M9/R9 Lending by Seasoning, DKKbn (Seasoning defined by duration of customer relationship)

M10/B10 Lending by remaining maturity, DKKbn

M11/B11 90 day Non-performing loans by property type, as percentage of instalments payments, %

M11a/B11a 90 day Non-performing loans by property type, as percentage of lending, %

M11b/B11b 90 day Non-performing loans by property type, as percentage of lending, by continous LTV bracket, %

M12/B12 Realised losses (DKKm) M12a/B12a Realised losses (%)

## **Ship finance institutes**

General Issuer Detail G1-G4 Cover pool information

S1-S3 Lending S4 LTV

**S5** Lending by region and ship type

S6-S8 Lending by ship type

S9-13 Lending (Classification Societies, Size of Ships, NPL definition)

**Key Concepts** 

**Key Concepts Explanation** X1 X2 **Key Concepts Explanation** ХЗ General explanation

This transparency template is compliant with the requirements in CRR 129(7) and is used with ECBC labelled covered bonds issues by the three issuer categories below.

## Mandatory tables

Please note that not all tables are applicable to each issuer type and that some information is optional. Information on applicability is given below and where relevant in connection with the tables in the template.

# Specialised mortgage banks

Tables A, G1.1, G2-4, M1-M12, X1-3

Ship finance institutes

Tables A, G1.1, G2-4, S1-S13, X1-3

Non-specialised bank CBs issuers

Tables G1.1 (except totall capital covarage), G2-4, B1-B1, X1-3

<u>Voluntary tables</u>
The issuer can insert voluntary tables that contain information in addition to what is contained in the Danish ECBC label tamplate. It shall be possible to distinguish mandatory an voluntory tables.

The voluntary tables must be named V1....Vn, where n is the number af voluntary tables.

Voluntary tables must be maked with a colur different from the colour used forrthe mandatory talbles in the Danish ECBC label tamplate.

# **Optional for Banks**



# Key information regarding issuers' balance sheet

(DKKbn – except Tier 1 and Solvency ratio)	2021Q2	2021Q1	2020Q4	2020Q3
Total Balance Sheet Assets	868,7	884,0	891,3	881,8
Total Customer Loans(fair value)	803,2	805,0	816,6	807,3
of which: Used/registered for covered bond collateral pool	803,2	805,0	816,6	807,3
Tier 1 Ratio (%)	27,7%	26,9%	26,9%	26,9%
Solvency Ratio (%)	28,2%	27,4%	27,4%	27,4%
Outstanding Covered Bonds (fair value)	816,1	830,5	835,2	807,7
Outstanding Senior Unsecured Liabilities	0,0	0,0	0,0	0,0
Senior Secured Bonds	0,0	0,0	0,0	0,0
Guarantees (e.g. provided by states, municipals, banks)	109,2	107,8	108,6	107,1
Net loan losses (Net loan losses and net loan loss provisions)	0,2	0,1	0,3	0,1
Value of acquired properties / ships (temporary possessions, end quarter)	0,0	0,0	0,0	0,0
Customer loans (mortgage) (DKKbn)				
Total customer loans (market value)	795,6	789,6	791,9	785,6
Composition by				
Maturity				
- 0 <= 1 year	1,3	0,8	1,0	1,2
- < 1 <= 5 years	7,3	7,1	7,3	6,1
- over 5 years	787,0	781,8	783,6	778,3
Currency	-	-	-	-
- DKK	772,9	766,7	768,7	763,7
- EUR	4,2	4,4	4,7	5,2
- USD	-	-	-	-
- Other	19	19	18	17
customer type	-	-	-	-
- Residential (owner-occ., private rental, corporate housing,	445,2	444,7	444,6	444,0
holiday houses)				
- Commercial (office and business, industry, agriculture,	271,6	268,6	269,7	265,7
manufacture, social and cultural, ships)				
- Subsidised	78,9	76,4	77,6	75,9
eligibility as covered bond collateral	-	-	-	-
Non-performing loans (See definition in table X1)	0,20	0,20	0,20	0,20
Loan loss provisions (sum of total individual and group wise loss provisions, end of				
quarter)	-	-	-	

Table G1.1 – General cover pool information

DKKbn / Percentage of nominal outstanding CBs		2021Q2	2021Q1	2020Q4	2020Q3
Nominal cover pool (total value)		448	443	466	471
Transmission or liquidation proceeds to CB holders (for reden	ption of CBs maturing 0-1 day)	2	1	4	4
Overcollateralisation		31	30	33	34
Overcollateralisation ratio	Total	0,1	0,1	0,1	0,1
	Mandatory (percentage of risk weigted assets,general, by law)	8,0%	8,0%	8,0%	8,0%
Nominal value of outstanding CBs		417	412	434	436
	<ul> <li>hereof amount maturing 0-1 day</li> </ul>	0	0	0	0
Proceeds from senior secured debt		2	2	2	4
Proceeds from senior unsecured debt		0	0	0	0
Tier 2 capital		0	0	0	0
Additional tier 1 capital (e.g. hybrid core capital)		0	0	0	0
Core tier 1 capital invested in gilt-edged securities		27	26	29	29
Total capital coverage (rating compliant capital)		29	28	31	33

Loan loss provisions (cover pool level - shown i Table A on issuer level) - Optional

DKKbn / Percentage of nominal outstanding CBs		0	2021Q1	2020Q4	2020Q3
Nominal value of outstanding CBs		-	412	434	436
Fair value of outstanding CBs (marked value)		-	422	444	446
Maturity of issued CBs			-	-	
	1 day - < 1 year	-	56	87	109
	1 year	-	-	-	
	> 1 and ≤ 2 years		99	105	91
	> 2 and ≤ 3 years	-	102	99	99
	> 3 and ≤ 4 years		104	77	83
	> 4 and ≤ 5 years	-	36	45	41
	5-10 years		14	20	12
	10-20 years	-	-	-	
	> 20 years		-	-	-
Amortisation profile of issued CBs	Bullet	-	72,0%	75,0%	70,09
	Annuity	-	28,0%	25,0%	30,09
	Serial	-	-	-	
Interest rate profile of issued CBs	Fixed rate (Fixed rate constant for more than 1 year)	-	67,0%	70,0%	66,09
	Floating rate ( Floating rate constant for less than 1 year)	-	33,0%	30,0%	34,09
	Capped floating rate	-	-	-	
Currency denomination profile of issued CBs	DKK	-	0,9	0,9	1,0
	EUR		0,0	0,0	0,0
	SEK		0	0	0
	CHF		-	-	
	NOK	-	0	0	0
	USD	-	-	-	-
	Other		-	-	
UCITS compliant		0%	100%	100%	1009
CRD compliant		0%	100%	100%	1009
Eligible for central bank repo		0%	100%	100%	1009
Rating	Moody's				
	S&P	0	AAA	AAA	AAA
	Fitch	0	AAA	AA+	AA-
			AAA	AAA	AAA

Table G2.1a-f – Cover assets and maturity structure

# Table G2.1a - Assets other than the loan portfolio in the cover pool

Table GZ.1a - Assets other than the loan portfolio in the cover pool									
Rating/maturity	AAA	AA+	AA	AA-	A+	A	A-	etc.	Not rated
Gilt-edged secutities / rating compliant capital									
0-<1 year	9,9								
>1- < 5 years	15,1								
> 5 years	5,5			1	1	1		ıΠ	
Total	30.6	0.0							

Table G2.1b - Assets other than the loan portfolio in the cover pool

Rating/type of cover asset	AAA	AA+	AA	AA-	A+	A	A-	etc.	Not rated
Exposures to/guaranteed by govenments etc. in EU	4,8	0,0	0						
Exposures to/guaranteed by govenments etc. third countries									
Exposure to credit institute credit quality step 1	25,8	0,0	0						
Exposure to credit institute credit quality step 2									
Total	30,6	0,0	0						

Table G2.1c - Assets other than the loan portfolio in the cover pool

Maturity structure/Type of cover asset	0-<1 year	>1- < 5 years	> 5 years	Total
Exposures to/guaranteed by govenments etc. in EU	1,2	3,6	0,0	4,8
Exposures to/guaranteed by govenments etc. third countries				
Exposure to credit institute credit quality step 1	8,7	11,5	5,5	25,7
Exposure to credit institute credit quality step 2				
Total	9,9	15,1	5,5	30,5

Table G2.1d - Assets other than the loan portfolio in the cover pool

Other assets, total (distributed pro rata after total assets in credit institution and cover pool)

# Table G2.1e - Derivatives at programme level (not subordinated / pari passu with covered bonds)

0-<1 year	-
>1- < 5 years	
> 5 years	
Total	

## Table G2.1f - Other Derivatives (subordinated)

0-<1 year	-
>1- < 5 years	
>5 years	
Total	

Table G2.2 - Interest and currency risk

Total value of loans funded in cover pool	417
Match funded (without interest and/or currency risk)	1
Completely hedged with derivatives	
Un-hedged interest rate risk	
Un-hedged currency risk	
- Of which EUR	
- Of which DKK	
Ofbish	

Table G3 – Legal ALM (balance principle) adherence <sup>1</sup>	
	Issue adherence
General balance principle	
Specific balance principle	
1) Cf. the Danish Executive Order on bond issuance, balance principle and risk management	

Table G4 – Additional characteristics of ALM business model for issued CBs

Yes	No
x	
x	
	x
	Yes X X

Note: \* A few older traditional danish mortgage bonds are not CRD compliant

# Capital Centre T

Property categories are defined according to Danish FSA's AS-reporting form



# Table M1/B1

Numbe	er of loans by proper	ty category												
							Manufacturing							
	Owner-occupied		Subsidised	Cooperativ	е		and Manual	Office and			Social and cultu	ral		
	homes	Holiday houses	Housing	Housing		Private rental	Industries	Business		Agriculture	purposes	Other	Total	
Total	167.347	14.551		1.346	1.122	10.005	74	4	5.460	8.765	4	34	212	209.986
In %	8	)	7	1	1	5		0	3	4		0	0	101

# Table M2/B2

Lending	g by propert	y category	, DKKbn												
								Manufacturin	g						
	Owner-oc	cupied		Subsidised	Cooperative			and Manual	Office and			Social and co	ultural		
	homes		Holiday houses	Housing	Housing	Pri	vate rental	Industries	Business	Agricult	ure	purposes	Other	Total	
Total		215,6	11,3		7,6	7,7	53,7		7,7	73,3	31,8		7,5	0,4	416,6
In %		52		3	2	2	13		2	18	8		2	0	100

# Table M3/B3

# Lending, by loan size, DKKbn

	DKK 0 - 2m	DKK 2 - 5m	DKK 5 - 20m	DKK 20 - 50m	DKK 50 - 100m	> DKK 100m	Total
Total	144,5	98,5	63,9	28,6	19,7	61,4	416,6
In %	35		15	7	5	15	100

# Danmark

#### Table M4a/B4a

Table Wind/Dna										
Lending, by-loan to-value (LTV), current pro-	operty value, DKKbi	,								
					DKKbn					
	0 - 19,9	20 - 39,9	40 - 59,9	60 - 69,9	70 - 79,9	80 - 84,9	85 - 89,9	90 - 94,9	95 - 100	> 100
Owner-occupied homes	90.8	73.3	41,0	6,9	2.3	0.4	0.2	0.2	0.1	0.4
Holiday houses	5,8	4,1	1,3	0,1	0,0	0,0	0,0	0,0	0,0	0,0
Subsidised Housing	2,9	1,6	1,3	0,5	0,3	0,1	0,1	0,2	0,1	0,4
Cooperative Housing	3,9	2,1	1,1	0,3	0,2	0,0	0,0	0,0	0,0	0,1
Private rental	22,0	17,8	11,2	2,1	0,4	0,0	0,0	0,0	0,0	0,1
Manufacturing and Manual Industries	4,2	2,6	0,6	0,1	0,1	0,0	0,0	0,0	0,0	0,0
Office and Business	33,5	26,6	11,3	1,1	0,4	0,1	0,1	0,0	0,0	0,2
Agricultutal properties	13,6	10,8	6,2	0,8	0,3	0,1	0,0	0,0	0,0	0,0
Properties for social and cultural										
purposes	5,0	1,8	0,6	0,1	0,0	0,0	0,0	0,0	0,0	0,0
Other	0,2	0,2	0,0	0,0	0,0	0,0	0,0		=	0,0
Total	181,9	140,7	74,6	11,9	4,1	8,0	0,6	0,4	0,3	1,3

#### Table M4b/B4b

Lending, by-loan to-value (LTV), current pro	operty value, per ce	nt								
, , , , , , , , , , , , , , , , , , , ,					Per cent					
	0 - 19,9	20 - 39,9	40 - 59,9	60 - 69,9	70 - 79,9	80 - 84,9	85 - 89,9	90 - 94,9	95 - 100	> 10
Owner-occupied homes	42,13	33,99	19,02	3,21	1,08	0,17	0,11	0,07	0,05	0,1
Holiday houses	51,57	36,01	11,12	0,88	0,19	0,02	0,02	0,02	0,02	0,1
Subsidised Housing	38,25	20,88	17,17	6,24	4,44	1,85	1,80	2,05	1,87	5,45
Cooperative Housing	50,75	26,84	14,09	3,69	2,12	0,63	0,44	0,26	0,20	0,98
Private rental	40,96	33,17	20,93	3,82	0,78	0,07	0,05	0,04	0,03	0,15
Manufacturing and Manual Industries	54,78	33,69	8,21	1,19	0,91	0,23	0,15	0,15	0,15	0,54
Office and Business	45,66	36,24	15,38	1,48	0,60	0,13	0,11	0,05	0,05	0,30
Agricultutal properties	42,58	33,93	19,42	2,56	1,07	0,23	0,10	0,05	0,03	0,04
Properties for social and cultural										
purposes	66,54	23,49	8,23	0,91	0,17	0,07	0,07	0,07	0,07	0,38
Other	59,07	39,48	1,14	0,12	0,07	0,02	0,02	0,00	0,00	0,07
Total	43,67	33,77	17,91	2,85	0,99	0,19	0,13	0,10	0,08	0,30

#### Table M4c/B4c

Lending, by-loan to-value (LTV), current pro	operty value, DKKO	( Siuste krone )			DKKbn						
	0 - 19,9	20 - 39,9	40 - 59,9	60 - 69,9	70 - 79,9	80 - 84,9	85 - 89,9	90 - 94,9	95 - 100	> 100	Avg. LT
Owner-occupied homes	11,4	48,1	94,3	33,0	20,6	3,0	1,5	1,1	0,7	1,8	52,9
Holiday houses	0,8	4,5	5,0	0,7	0,3	0,0	0,0	-	-	0,0	43,38
Subsidised Housing	1,5	0,7	1,3	0,7	0,2	0,4	0,2	0,0	0,4	2,1	71,83
Cooperative Housing	1,7	2,1	2,1	0,5	0,7	0,1	0,3	0,1	0,1	0,3	48,73
Private rental	3,9	14,3	23,9	8,3	2,6	0,2	0,1	0,1	0,1	0,3	53,59
Manufacturing and Manual Industries	2,4	2,2	2,4	0,1	0,1	0,2	0,0	-	-	0,3	42,35
Office and Business	9,9	25,1	31,4	3,6	1,9	0,1	0,5	0,1	0,1	0,7	47,71
Agricultutal properties	5,6	10,0	12,0	2,6	1,0	0,3	0,2	0,1	0,0	0,1	51,71
Properties for social and cultural											
purposes	3,6	1,7	2,0	0,1	0,0	-	-	0,0	0,0	0,1	36,22
Other	0,1	0,1	0,3	-	-	-	-	-	-	-	34,75
Total	40.8	108.8	174.7	49.6	27.4	4.4	2.7	1.4	1.3	5.6	51.5

#### Table M4d/B4d

Lending, by-loan to-value (LTV), current pr	operty value, PER CE	EN I ("Siaste krone")									
					Per cent						
	0 - 19,9	20 - 39,9	40 - 59,9	60 - 69,9	70 - 79,9	80 - 84,9	85 - 89,9	90 - 94,9	95 - 100	> 100	Avg. L
Owner-occupied homes	5,30	22,31	43,74	15,31	9,56	1,41	0,70	0,49	0,32	0,85	
Holiday houses	6,76	39,91	44,44	5,87	2,49	0,09	0,09	0,00	0,00	0,36	
Subsidised Housing	19,87	9,67	17,22	8,74	2,91	4,90	2,91	0,13	5,70	27,81	
Cooperative Housing	22,11	26,66	27,05	5,98	8,84	0,91	3,77	0,91	0,65	3,38	
Private rental	7,22	26,64	44,52	15,49	4,84	0,37	0,15	0,11	0,09	0,56	
Manufacturing and Manual Industries	30,92	28,07	31,18	1,42	1,81	2,98	0,26	0,00	0,00	3,23	
Office and Business	13,47	34,19	42,84	4,97	2,58	0,19	0,61	0,16	0,11	0,91	
Agricultutal properties	17,65	31,44	37,72	8,13	3,11	0,91	0,50	0,25	0,06	0,19	
Properties for social and cultural											
purposes	47,40	23,04	26,23	1,73	0,27	0,00	0,00	0,13	0,13	1,20	
Other	0,80	23,81	61,90	0,00	0,00	0,00	0,00	0,00	0,00	0,00	
Total	9,79	26,10	41,92	11,90	6,59	1,04	0,66	0,34	0,32	1,35	



Table M5/B5 - Total

# Lending by region, DKKbn

	Greater Copenhagen area	Remaining Zealand & Bornholm	Northern Jutland (Region	Eastern Jutland (Region	Southern Jutland & Funen		
	(Region Hovedstaden)	(Region Sjælland)	Nordjylland)	Midtjylland)	(Region Syddanmark)	Outside Denmark	Tota
Owner-occupied homes	116,0	29,3	8,4	32,0	29,9		215,6
Holiday houses	3,5	2,6	1,4	1,7	2,0		11,3
Subsidised Housing	2,9	0,9	0,7	1,8	1,3		7,6
Cooperative Housing	3,8	0,6	0,5	1,5	1,3		7,7
Private rental	21,9	2,6	3,0	14,1	8,2	4,0	53,7
Manufacturing and Manual							
Industries	1,7	1,0	0,4	1,5	3,1	0,1	7,7
Office and Business	33,1	4,1	1,9	7,9	11,6	14,8	73,3
Agricultutal properties	2,9	9,2	3,5	5,9	10,5		31,8
Properties for social and cultural							
purposes	4,0	0,6	0,4	1,2	1,4		7,5
Other	0,2	0,0	0,0	0,0	0,0	0,1	0,4
Total	190,2	50,9	20,1	67,4	69,1	18,9	416,7



Table M6/B6

Lending by loan type - IO Loans, DKKbn

	Owner-occupied					M	anufacturing and			Social and	cultural		
	homes	Holiday houses	Subsi	dised Housing Coo	perative Housing Private rental	M	anual Industries	Office and Business	Agriculture	purposes	Other	Total	
Index Loans		0	0	0	0	0	0	0		0	0	0	-
Fixed-rate to maturity	0	,1	-	-	0,0	0,0	-	-		0,0	-	-	0,2
Fixed-rate shorter period than													
maturity (ARM's etc.)													
<ul> <li>rate fixed ≤ 1 year</li> </ul>	10	,0	0,4	-	0,1	0,7	0,0	0,2		1,2	0,0	0,0	12,6
- rate fixed > 1 and ≤ 3 years	13	,9	0,6	-	0,2	3,1	0,0	0,4		3,0	0,0	0,0	21,3
- rate fixed > 3 and ≤ 5 years	104	,7	4,4	0,0	1,6	10,7	0,0	4,9		9,2	0,1	0,0	135,7
- rate fixed > 5 years	3	,8	0,2	0,0	3,9	6,2	-	2,5		0,5	-	-	17,0
Money market based loans													
Non Capped floaters	11	,0	0,7	0,1	0,3	15,6	1,5	30,0		7,7	3,1	0,3	70,3
Capped floaters	-		-	-	=	-	-	-		-	-	-	-
Other	-		-	-	=	-	-	-		-	-	-	-
Total	143	,4	6,2	0,1	6,1	36,4	1,6	38,0		21,6	3,3	0,3	257,1

 $<sup>\</sup>hbox{$^{\bullet}$ Interest-only loans at time of compilation. Interest-only is typically limited to a maximum of 10 years}$ 

Table M7/B7

Lending by loan type - Repayment Loans / Amortizing Loans, DKKbn

	Owner-occupied		Manufacturing and							Social and cultural			
	homes	Holiday houses	Subsidised Hou	using Cod	operative Housing Private rental		ual Industries	Office and Business	Agriculture	purpose		Total	
Index Loans		0	0	0	0	0	C	1	0	0	0	0	
Fixed-rate to maturity	-		-	-	=	-	-	-		-	-	-	-
Fixed-rate shorter period than													
maturity (ARM's etc.)													
<ul> <li>rate fixed ≤ 1 year</li> </ul>	10	,0	0,7	0,3	0,1	1,5	0,2	1,	6	1,8	0,1	0,0	16,4
<ul> <li>rate fixed &gt; 1 and ≤ 3 years</li> </ul>	11	,6	0,8	0,2	0,1	1,4	0,3	2,	1	1,7	0,5	0,0	18,7
- rate fixed > 3 and ≤ 5 years	45	,8	3,2	5,9	0,9	6,0	1,0	7,	5	3,1	0,6	0,0	74,0
- rate fixed > 5 years	1	,2	0,1	0,8	0,6	1,9	0,3	1,	3	0,3	0,1	0,0	6,6
Money market based loans													
Non Capped floaters	3	,7	0,3	0,2	0,0	6,6	4,3	22,	8	3,3	2,9	0,0	44,0
Capped floaters	=		-	-	=	-	-	-		-	-	-	-
Other	-		-	-	=	-	-	-		-	-	-	-
Total	72	,3	5,0	7,4	1,6	17,3	6,1	35,	3	10,2	4,3	0,1	159,6

Table M8/B8

Lending by loan type - All loans, DKKbn

	Owner-occupied					Manufacturing and			Social and cultural		
	homes	Holiday houses	Subsidised Housing	Cooperative Housing	Private rental	Manual Industries	Office and Business	Agriculture	purposes	Other	Total
Index Loans	(	0	0	0 0	0		0 (	) (	)	0 0	-
Fixed-rate to maturity	0,1		-	0,0	0,0	-	-	0,0	-	-	0,2
Fixed-rate shorter period than											
maturity (ARM's etc.)											
- rate fixed ≤ 1 year	20,0	)	1,1 0	3 0,2	2,2	0,3	1,7	3,0	0,	2 0,0	29,0
- rate fixed > 1 and ≤ 3 years	25,5	;	1,3 0	2 0,3	4,5	0,4	2,5	4,8	0,	6 0,0	39,9
- rate fixed > 3 and ≤ 5 years	150,5	:	7,6 6	0 2,5	16,7	1,0	12,4	12,3	0,	7 0,0	209,7
- rate fixed > 5 years	4,9	) (	0,2 0	9 4,4	8,1	0,3	3,8	0,8	0,	1 0,0	23,6
Money market based loans											
Non Capped floaters	14,6	;	1,0 0	3 0,3	22,2	5,8	52,9	11,0	6,	0,3	114,3
Capped floaters	-	-	-	-	-	-	-	-	-	-	-
Other	-	-	-	-	-	-	-	-	-	-	-
Total	215,6	1:	1,3 7	6 7,7	53,7	7,7	73,3	31,8	7,	5 0,4	416,7



Table M9/B9
Lending by Seasoning, DKKbn (Seasoning defined by duration of customer relationship)

	Owner-occupied					Manufacturing and			Social and cultural		
	homes	Holiday houses	Subsidised Housing	Cooperative Housing	Private rental	Manual Industries	Office and Business	Agriculture	purposes	Other	Total
< 12 months	15,7	0,7	0,0	0,1	10,7	0,3	9,7	2,2	0,2	0,1	39,7
≥ 12 - ≤ 24 months	9,4	0,3	-	0,3	5,4	1,0	3,5	1,2	0,1	-	21,2
≥ 24 - ≤ 36 months	12,9	0,4	0,8	0,3	5,1	0,1	5,6	1,1	0,4	0,1	26,8
≥ 36 - ≤ 60 months	17,4	0,8	0,2	0,6	6,0	0,6	8,3	2,1	0,5	0,0	36,3
≥ 60 months	160,3	9,1	6,6	6,5	26,4	5,7	46,3	25,3	6,3	0,1	292,6
Total	215,6	11,3	7,6	7,7	53,7	7,7	73,3	31,8	7,5	0,4	416,6

Table M10/B10 Lending by remaining maturity, DKKbn

	Owner-occupied						Manufacturing and			Social and cultural		
	homes	Holiday houses		Subsidised Housing	Cooperative Housing	Private rental	Manual Industries	Office and Business	Agriculture	purposes	Other	Total
< 1 Years	(	,8	0,0	0,0	0,0	0,0	0,0	0,0	0,0	0,0		0,9
≥ 1 - ≤ 3 Years	(	,2	0,0	0,1	0,0	0,1	0,1	1,7	0,0	0,0	0,0	2,2
≥ 3 - ≤ 5 Years	(	,5	0,0	0,2	0,0	0,2	0,3	1,3	0,0	0,1	0,1	2,7
≥ 5 - ≤ 10 Years	3	,0	0,2	0,8	0,1	1,4	1,3	3,4	0,3	0,2	0,0	10,8
≥ 10 - ≤ 20 Years	50	,8	2,9	2,0	1,0	6,8	5,1	46,3	4,3	1,9	0,2	121,3
≥ 20 Years	160	,4	8,0	4,5	6,6	45,1	1,0	20,5	27,1	5,3	0,1	278,7
Total	215	.6	11.2	7.6	7.7	53.7	7.7	73.3	31.8	7.5	0.4	416.6

Table M11/B11
90 day Non-performing loans by property type, as percentage of total payments, %

	Owner-occupie	d					Manufacturing and			S	ocial and cultural			
	homes	Holiday houses	Subsidised Housing	Cooperative Housing	Private rental		Manual Industries	Office and Business	Agriculture	р	urposes	Other	Total	
90 day NPI		1.75	0.07	7		0.08	0.21	0.30		0.08				0.28

Table M11a/B11a
90 day Non-performing loans by property type, as percentage of lending, %

	Owner-occupied	i				Manufacturing and			Social and cultural			
	homes	Holiday houses	Subsidised Housing	Cooperative Housing Privat	e rental	Manual Industries	Office and Business	Agriculture	purposes	Other	Total	
90 day NPL		0,01	0,00		0,00	0,00	0,00		0,00			0,00

Table M11b/B11b 90 day Non-performing loans by property type, as percentage of lending, by continous LTV bracket, %

	Owner-occupied				Manufacturing and			Social and cultural			
	homes	Holiday houses	Subsidised Housing	Cooperative Housing Private rental	Manual Industries	Office and Business	Agriculture	purposes	Other	Total	
< 60per cent LTV		0	0	0		0,0	1	0			0
60-69.9 per cent LTV		0	0	0			0				0
70-79.9 per cent LTV		0		0		0,0	3				0
80-89.9 per cent LTV		0		0,02		0,0	2				0
90-100 per cent LTV	0	,01		0,05		0,1	5				0,01
>100 per cent LTV	0	,01		0,01	0,0	3 0,2	1				0,01

Table M12/B12
Realised losses (DKKm)

	Owner-occupied					Manufacturing and			Social and cult	ural		
	homes	Holiday houses	Subsidised Housing	Cooperative Housing Private re	ntal	Manual Industries	Office and Business	Agriculture	purposes	Other	Total	
Total realised losses	25,33	0,16	1,05	-	4,57	-	2,86		5,53	-	-	39,50

Table M12a/B12a Realised losses (%)

	Owner-occupied					Manufacturing and			Social and cu	tural		
	homes	Holiday houses	Subsidised Housing	Cooperative Housing Private rental		Manual Industries	Office and Business	Agriculture	purposes	Other	Total	
Total realised losses, %		0,01		=	-	-			0,01	0,01	-	



Table X1 Key Concepts Explanation	General practice in Danish market	If issuers Key Concepts Explanation differs from general practice: State and explain in this column.
Residential versus commercial mortgages		
Description of the difference made between residential/owner occupied and commercial properties	The Danish FSA sets guidelines for the grouping of property in categories. Property type is determined by its primary use.	
Describe when you classify a property as commercial?	Property which primary purpose is owner occupation is characterised as residential. Whereas properties primarily used for commercial purposes are classified as commercial (cf. below).  The Danish FSA sets guidelines for the grouping of property in categories. Examples of application of which classifies property as commercial are:  Office	
E.g.: Private rental, Manufacturing and Manual Industries, Offices and Business, Agriculture.	· Retail/shop	
	<ul> <li>Warehouse</li> <li>Restaurants, inns etc.</li> <li>Hotels and resorts</li> <li>Congress and conference centres.</li> <li>Campsites.</li> <li>Traffic terminals, service stations, fire stations, auction and export houses.</li> <li>Agriculture</li> <li>Forestry</li> <li>Nurseries</li> <li>Ships</li> </ul>	
NPL (Non-performing loans)		
	A loan is categorised as non-performing when a borrower neglects a payment failing to pay instalments and / or interests.	g
Describe how you define NPLs	The NPL rate is calculated at different time periods after the original payment date. Standard in Table A is 90 day arrear.	
Explain how you distinguish between performing and nonperforming loans in the cover pool?	Commercial bank CB issuers adhere to the Basel definition of NPL.  No distinction made. Asset substitution i not allowed for specialised mortgage banks.	
	The Basel definition of NPL's is applied for commercial bank CB issuers	
Are NPLs parts of eligible assets in cover pool? Are NPL parts of non eligible assets in cover pool?	Asset substitution i not allowed for specialised mortgage banks, hence NPLs are par of the cover pool.	τ
Are loans in foreclosure procedure part of eligible assets in cover pool?	For commercial bank CB issuers NPL's are eligible assets in the cover pool. Asset substitution i not allowed for specialised mortgage banks, hence loans in foreclosure are part of the cover pool.	
	For commercial bank CB issuers loans in foreclosure procedure are eligible assets in the cover pool.	
If NPL and/or loans in foreclosure procedure are part of the covered pool which provisions are made in respect of the value of these loans in the cover pool?	The Danish FSA set rules for loss provisioning. In case of objective evidence of impairment provisioning for loss must be made.	

Table X2
Key Concepts Explanation Issuer specific (N/A for some issuers) Guaranteed loans (if part of the cover pool)
How are the loans guaranteed?
Please provide details of guarantors Loan-to-Value (LTV) <u>Legal framework for valuation and LTV-calculation follow the rules of the Danish FSA - Bekendtggreise nr. 687 af 20. Juni 2007.</u>
The publication contains two different ways to monitor LTV. One where loans are distributed continuously and one where they are distributed. In both tables the fair value of the loans are distributed into predefined LTV bracket intervals. Table M4a/b4a and M4b/B4b displays the loans continuously. Table M4c/B4c and M4d/B4d displays the loans discretely The continuous table(M4a/b4a and M4b/B4b) distributes the loans from the start Itv of the loan to the marginal Itv. This means that, if the loan is first

Describe the method on which your LTV

Calculation is based. calculation is based The discrete table (M4c/b4c and M4d/b4d) distributes the total fair value of each loan into a single Itv bracket, according to the marginal Itv of the loan under consideration. Average LTV is weighted by loan balance categorised by property type. Example 1a below shows a case where the loan is first rank and distributed continuously. Example 1b shows the case where the loans has prior liens and distributed continuously. Example 2 below shows the discrete distribution of a loan. Frequency of collateral valuation for the purpos of calculating the LTV Explanation Example of a proportionaly distribution into LTV brackets for a loan with LTV of 75 pct and a loan size of 1 million and no prior liens. Loan-to-value (distribution continuously) 0-19.9 20-39.9 40-59.9 60-69.9 70-79.9 80-84.9 85-89.9 90-94.9 95-100 >100 266.667 266.667 266.667 133.333 66.667 - - - - - - -Excilanation

Example of a continuous distribution into LTV brackets for a loan with LTV of 75 and a loan size of 1 million with prior liens consisting of a loan with a LTV of 40 pct. Loan-to-value (distribution continuously) Example 2 Explanation
Example of discrete ("Sidste krone") distribution into LTV brackets for a loan with LTV of 75 and a loan size of 1 million in this example the 1,000.000 is distributed into the 70-79.9 interval because the LTV of the total loan is 75 Loan-to-value (discrete/"Sidste krone" distribution) 0-19.9 20-39.9 40-59.9 60-69.9 70-79.9 80-84.9 85-89.9 90-94.9 95-100 >100



#### Table V

Table X3	
General explanation	General practice in Danish market
Table A	General plactice in Danish market
Total Balance Sheet Assets	Total balance sheet assets as reported in the interim or annual reports of the issuer, fair value
Total Customer Loans(fair value)	All mortgage credit loans funded by the issue of covered mortgage bonds or mortgage bonds, measured at fair value
Tier 1 Ratio (%)	The tier 1 capital ratio as stipulated in DFSA regulations
Solvency Ratio (%)	The solvency ratio as stipulated in DFSA regulations
Outstanding Covered Bonds (fair value)	The circulating amount of covered bonds (including covered mortgage bonds and mortgage bonds)
Outstanding Senior Unsecured Liabilities	All outstanding senior unsecured liabilities including any intra-group senior unsecured liabilities to finance OC- and LTV-ratio requirements
Senior Secured Bonds	Senior secured bonds - also known as JCB (§15)
Guarantees (e.g. provided by states, municipals, banks)	All guarantees backing the granted loans provided by e.g. states, municipalities or banks
Net loan losses (Net loan losses and net loan loss provisions)	The item taken from the issuer's profit & loss account
Value of acquired properties / ships (temporary possessions, end quarter)	Value as entered in interim and annual reports and as reported to the DFSA; The lower of the carrying amount at the time of classification and the fair value less selling costs.
Total customer loans (market value)	All mortgage credit loans funded by the issue of covered mortgage bonds or mortgage bonds measured at market value
Maturity	Maturity distribution of all mortgage credit loans
Non-performing loans (See definition in table X1)	Please see definition of Non-performing loans in table X1
Loan loss provisions (sum of total individual and group wise loss provisions, end of	All individual and group wise loan loss provisions as stated in the issuer's interim and annual accounts
quarter)	

General explanation	General practice in Danish market
Table G1.1	
Nominal cover pool (total value)	Sum of nominal value of covered bonds + Senior secured debt + capital. Capital is: Additional tier 1 capital (e.g. hybrid core capital) and Core tier 1 capital
Over collateralisation	Total value of cover pool - nominal value of covered bonds
Senior secured debt	Total nominal value of senior secured debt
Senior unsecured debt	Issuers senior unsecured liabilities targeted to finance OC- and LTV-ratio requirements in cover pool
Tier 2 capital	Subordinated debt
Additional tier 1 capital (e.g. hybrid core capital)	Hybrid Tier 1 capital (perpetual debt instruments).
Core tier 1 capital	Equity capital and retained earnings.

General explanation	General practice in Danish market	The issuer can elaborate on the applied balance principle.
Table G3		E.g. describe if stricter practice is applied than required by law
General balance principle	The general balance principle does not require a one-to-one balance between the loan and the bonds issued. This gives the credit institution a wider scope for taking liquidity risk than the more strict specific balance principle.	
Specific balance principle	The specific balance principle ensures a one-to-one balance between loans and bonds issued, and is used for the issuance of SDRO, SDO and RO bonds.  The specific balance principle de facto implies full cash flow pass through from borrowers to investors. Under this principle daily loan origination is continuously tapped into the market, and the individual borrower loan rate is determined directly by the bond sales price for the corresponding financing amount of bonds. All borrower payments of interest and principal match the interest and principal payments to investors exactly (borrower payments fall due one day prior to the payments to investors as the principal payments to investors as exactly borrower payments fall due one day prior to the payments to investors. Redemptions take place by borrowers' buy back of the financing bond in the market at market price, or for callable bonds by calling the bond at par. In the latter case the borrower prepayment match the bond draw down.  Market risks are thus eliminated under this issuance model (i.e. interest rate risk, prepayment risks, liquidity risks and funding risks). Further, asset substitution is not possible under this issuance model.	

General explanation	General practice in Danish market	
Table G4	General practice in Danish market	
One-to-one balance between terms of granted loans and bonds issued, i.e. daily tap issuance?	Mortgage banks issue and sell bonds to investors, who then fund the loans. During the loan terms, borrowers make principal and interest payments to mortgage banks which transfer the amounts to investors. Mortgage banks charge a margin from the borrower to cover daily operating costs, potential losses, and to make a profit. The margin is a percentage of the outstanding debt which the borrower pays throughout the loan term. The margin rate corresponds to the interest margin of a bank but is generally lower. The issuance is made on a daily basis.	
Pass-through cash flow from borrowers to investors?	Yes, the mortgage bank is an intermediary between persons requiring loans for the purchase of real properties and investors funding the loans by purchasing bonds.	
Asset substitution in cover pool allowed?	No, (due to Danish legislation) asset substitution is not allowed/possible.	

General explanation	General practice in Danish market
Table M1-M5	
Owner-occupied homes	Privately owned residentials used by the owner, Max LTV are 80 % (legislation).
Holiday houses	Holiday houses for owner's own use or for renting. Max LTV are 60 % (legislation).
Subsidised Housing	Residential renting subsidised by the government. Max LTV 80 %. LTVs above 80 % can be granted against full governmental guarantee,
Cooperative Housing	Residential property owned and administrated by the cooperative and used by the members of the cooperative. Max LTV 80 % (legislation).
Private rental	Residential property, rental to private tenants. Max LTV 80 % (legislation).
Manufacturing and Manual Industries	Industrial and manufacture buildings and warehouses for own use or for rental. Max LTV are 60 %(legislation).
Office and Business	Office property and retail buildings for own use or for rental. Max LTV are 60 %(legislation).
Agriculture	Property and land for agricultural use. Max LTV 70 % (legislation).
Social and cultural purposes	Property used for education, kindergartens, museums and other buildings for public use. Max LTV are 70 %(legislation).
Other	Property, that can not be placed in the categories above. Max LTV are 70 %(legislation).

General explanation	General practice in Danish market
Table M6-M8	General practice in danish market
Index Loans	These are loans where instalments and outstanding debt are adjusted with the development of an index which typically reflects trends in consumer prices. The loan type was introduced in Denmark in 1982. All Danish index loans have index semi-annual payment dates (January 1st and July 1st). Index loans are offered as cash loans. The maturity depends on the Ioan type. Especially the maturity for subsidized housing depends on the size of the future inflation rate.
Fixed-rate loans	The long-term – typically 30-year – fixed-rate, callable loan is considered the most traditional mortgage loan. With this loan, the borrower knows in advance the fixed repayments throughout the term of the loan. The long-term fixed-rate mortgage loan has a prepayment option which may be exercised in two ways, i.e. the borrowers may prepay their outstanding debt at a price of 100 (par) or the borrowers may purchase the underlying bonds in the financial markets and deliver them to the mortgage bank. This loan type is also offered with interest-only periods.
Adjustable Rate Mortgages	Adjustable-rate mortgages (ARMs) were introduced in 1996 and the main advantage of ARMs is that interest rates are generally lower than those of fixed-rate loans when raised. The
Money market based loans	The loan rate changes at generally three or six months. In addition, this loan type differs from ARMs as this interest rate depends on a reference rate, i.e. an interest rate determined in another market. The reference rate of DKK-denominated loans is CIBOR (Copenhagen Interbank Offered Rate) or CITA (Copenhagen Interbank Tomorrow/Next Average ), an interest rate which is quoted daily by OMX MASDAQ. This loan type is also offered with interest-only periods.
Non Capped floaters	These are loans where the rate changes at generally three or six months. The reference rate of DKK-denominated loans is CIBOR (Copenhagen Interbank Offered Rate) or CITA (Copenhagen Interbank Tomorrow/Next Average ), an interest rate which is quoted daily by OMX NASDAQ
Capped floaters	It is possible to get a loan with a floating interest rate which cannot exceed a certain level (cap). In this way, the borrower hedges against major interest rate increases. If a loan has a cap of 6%, then the interest rate can never be higher than 6%. The loan rate will track (blor (or Eurlbor / Cla), as long as it does not exceed 6%. A floating-rate loan may be prepaid in two ways: either at an agreed price – typically 100 or 105 – or the borrower may buy the underfiving bonds at market price.
Other	Any other loan types, which not comply with the above mentioned.

General explanation	General practice in Danish market
Table M9-10	Veneral practice in Danish Historic
Seasoning	Seasoning defined by duration of customer relationship, calculated from the first disbursement of a mortgage loan.

Further information	Link or information	
in 2014 the Danish covered bond legislation was changes in order to address		
refinancing risk. Please find information via following link	https://finansdanmark.dk/media/8114/Overview of the new Danish covered bond legislation addressing refinancing risk.ndf	